



ENVIRONMENTAL POLLUTION

STRMTTTED TO - DEBDYI

NAME **NAGHMA PARWEEN** REGISTRATION NO: KNU20103002944

ROLL NUMBER

DEPARTMENT **PROGRAMME IN URDU**

SUBJECT E.V.S

COURSE : B.A SEMESTER

ACKNOWLEDGMENT The Repid development of cities and consequent population explasion in urban areas has led to depletion of surface water suspurous. For fulfilment of daily water requirement indiscriminate pumping of ground water to being to towering of ground water Table. At the serme time the rain water is net being conserved which ultimately goes write. To avoid this imbalance. from of sain water in the the only solution.

10 dated 17.02.05 also. This publication is an attempt to compile all the relevant information sugarding various in the commonly in these methods can be used by field engineers you desiring and implimenting Rain water Hornesting systems-Efforts have been made to make the book more useful you the field engineers. In this efforts, the IRICEN staff and faculty, have contributed immensely notably among them are Mrs. brayatri Hayet and shri sunil pophale. I am particularly thankful to show N. C. sharda, series projesson/Works for his valuable suffertions and proof checking and where prover kymar, projectors / computers for printing logistic assistance for printing of the Book.

Page No. Date.

PREFACE

pollution is a slow and sweet is disturbing us and our living very badly in all th such as physically, Mentally, socially and intellectually. 3 once however, prevent it Unot so tough to gradually: The main causes of the pollution are Dastes from chemical industries and fretories the large water bodies. Teuch contoni notes gets introduced into the natural envisionment and causing adverse change pollution can be man - made or natural however. is less thanning than the man-made

pollution or components of the pollution get intermingled into the notional resources such as water, air soil etc. pollution was started from the prehistoric times however correctly it has been because of the O' defores tration, webanization, technological advancement and advanced life. Style. people should understand the importance of environment they live in and respect the one given by brod to live in a simple life on the earth (the only known planet having life). various types of pellution such as water pellution, Soil or land pellution air pollution and sound or noise bolletion all are very hamful

and their chemicals in the agriculture for many years in healthy crops has created serious solling to the humanity. vehicals in the cilies in another main causes of air pollution. Diesel repicals are more dangerous that the petrol vehicles are as they emit more carbon dioxide and corbon monoxide, both are very harmful to the health and O' it is very necessary for the common public to be aware and run in the direction against pollution to reduce its reffects, We should plant Mose green plants in the sworounding greads in order to Maintain Branch & Pignorers

the natural equiliberium in the environment. our lives so we have to take individual steps and do every pessible things What can do. We should not depends only on our government actions for some positive changes. Main factor to stop the stread of pollution.

Filation

Naghma parween

Life

Holitic _____ rear 2020-21

Surgent E.V.S

(speriment Description	Experiment Date	Submission Date	Remarks Signature
. Inb	roduction	+		
pollut	ièn		10 tende ::	e arabi di man
Air	Pollution	_		Sens bene un
1 F (1	r pollution		ļ	
	al pollution			**********
	re pollution			mail many (1)
	an pellidion			
in Noise				To detail to record to
cencl	ulion	-		NAC THE PROPERTY HAVE
Relly	emer Oh		NO DESCRIPTION OF THE PERSON O	e asimo ini
17	Biography		nee in the sale	0 080.0
1	0 0			
Object	are of the		·	8 0 0 8
Ø # •	Mudy "	A Arm	(E) 8 A	
197	9	↑ 個 → 個 →		

Introduction pollution is the effects of underithat have harmful effects on plants, animals and human beings. This occurs when only short cost snorterm economic gain are made at the cost of long-term. ecological benefits for humanity. No phenomenon has led to geretes ecological changes than has
been made by mankind. Daring
the last few decades we have
containinated our ais, water and land on which life itself depends with a variety of waste products. products. pollutants include solid, liquid or gascous substances presents in greates than natural abundance, preduced due to human activity. Which have a

Page No. Date.	
detrimental effects on human health in average human suggistes about 12 kg of air each day, which is nearby 12-15 Junes greater than the amount of food	
concentration of pollutants in the air becomes more significant in comparison to similar levels present in food. pollutionts that enter water have the about to distant places, especially, in the marine	
from an ecological perpective, pollution plutants can be classified as follows:	
Degradable or non-prisitent pollutants: These can be rapidly, broken down by notional process;	
eg:- domestic sewage, discorded vegetable etc.	

Gloudy - degradable or persistent pellutants: These are pellutants that Remain in the environment for many years in an unchanged condition and take decades or longer to degrade; eg; DDT (pesticides) and mest plastics. Non-degeradable pellutants: - These connot be degraded by natural processes once they area released into the environment they are difficult to exadicate " and continue to accumulate; ey toxic elements like lead or mexcury and wastes. nuclear

The word Pollution is derived from latin word "Pollutioner" Which means defile of make disty Pollution is an underivable change in Physical. Chaminal of biological characlerities of our fire under and land that may or will produced harmful effect on human life and othe living organsans KINDS OF POLLUTION Madural Pollution: Natural Pollution is due to Natural causes like storms. Marsh Gases, volcanic, exauptions, Fobests fixes, earth fucks and exosions ele

405513394

A)

due to human activities at is of these	
Wes.	
Persnal Pollution: Noused by on individual.	
and affect a Pittle area, e.g sinoking.	
Occupational Pollution & Arises due to	
occupation of mork and effects all the	
markers and area around them. 6.8	
Textile mill. Flour mill. store acushing	
etc.	
Community Pollutions Affects Whale comm	
unity e. 8 footh it jex Industries, Refineries	
Power Plants etc.	

A Polludion is any sublance chemical	
or Physical Factors which when released	
in to the environments and human beings	
TYPES OF POLLUTION	
Polludion can be duixided into following	
main Caledories. 7. Marine Pollution	
Air Pollution	
water Pollution	
soil Pollution	

other clases are less than 1 %. This is the composition of unpollution atmosphere and this value bemains constant upto Acom aft zi sitt. abutitus Noid Krav essential elements for life, but this life supporting natural elements may become britter cremy of life when if gets Polluled . the atmosphere is be Palluled if the uncentraling

SUCCESSFUL"

of any constituent increases or decrease drastically to cause hamful effect on himan being and other busing individuals ALR POLLUTANTS Carbon Monoxcide: Carbon monoxide accounts for 50% of the total almosth exic Pollutants . It is formed by incomplete Combustion of Fossil Fuels Sources est is produced by cigarette Smoking incomplete combustion of fossil fuels in automobile, house hold, altiquitue and industries etc

caryling capacity of blood.	
It is highly hosisonous and can lead to	
acute halsoming, loss of vision abdomen	
Pouin nausea etc.	
Effect on Plants	
Excess co can cause Premature esterna	
of Plants.	
St causes leaf curling, leat doop and	
Also seduces the nitroden fining afficiency	
of Nactoria.	

system.

SUlthur diaxcide of the produced in

laise Prioritized during smelling of metallic

area like Iron, Zink and Copper, burning

Expt.	No. Page No.	8
	Date.	
	of fossil fuels.	
	SmmPac + on Heath	-
	ammiac 4- Oil Heady	
	in Asnal Gadesiges and establish to (i	4
,	eges.	
}	ii) de can cause acute and chaonic asthma	
ч	· Hyloogen supplie (H2s): 11 is Produced	
	by biological decay of Protein material	
	in stagnant water caper, mills, sewage	
	theatment Plants etc.	
	Impect on Health	
ij	At higher cons st can lead to blockage	
, E	of Oz Irans Pact.	
Sovetseret."	dt Acts as cell Poison and domage the nerve cell	
	Teacher's Signature	

Oxcides of Nutragen sources: Produced in almosthere electrothobo chemically and by burning of Fosil Fuels at high temp exature. The important nitroden oxides are. N20, No, NO2, N204, N207. Impact on Heath The oxide Possess mutagenic property. NO causes 100 tabion in eyes bestivatory tract and causes cough. Effect of Plants Higher conc leads to death of Phods. Midrogen oxides Produce lesions, necrosis In pal Plands.

Chloro Flowbocarbons (CFCs) & Frecon. chloro	
Fluxomethane as coolent. These are the	
main sources of CFC, that are also emitted	
by Jed Plants.	
Impect on Heath Health	
They Pass in Good Chain, act as hoison	
effect reprodutive system.	
Effect nexuous system of human beings.	
Smods- 8t is formed by the combination	
of smoke and fool . It is of Amo types:	
Classical smog (London smog) & dt is a	
promu smod which develops from anoke	
dust Particles, woder varours, hydroden	

supplience and suppux dioxide.	
Photochemical Smool (Los Angeles smog):	
dt is dellourish brown smod formed agy	
Photochemical Beaction between nitrogen	
oxide and hydrocarbons which Produced	
Secondary Pollutants like ogone, PANI.	
aldeholde and thenol.	
Health Impacts	
PAN-Cause edes ixritation and respiratory	
stress.	
Impact on Plants	

	Page No.
	Date
Odones couse elle implation.com	gh.chest
discomfort. headache.	
Impact on Plant	
Damage comes, Reduces Stouth.	Productively
and betroduction.	
OxPanic Derivatives [Aldehyde and P	'hembs]
Couse issitution in Jastad intestinal	and
tespir alord Iracl.	

cause sun concex. domaile lives

JmPach on velletation

Lead (Ib): 44 is Produced by vehicular

exchaust, investes bulleties

Am ampact on Health dt domades the boin cells in children. at interfairs with the development and materialian of RBC's at cause infostilite and complication in Preganancy Mecury (49): The major san sources are Pesticide industrias, mining and refining francisco to Control of All Pollution Due to over wheming Browth of industries noitubled sin Brist at thesith Brev at the down to sofe levels nowever in view

the Prevention and control of air pollution demands affection. The following Preventive and control measures should be adopted. Vedetation: Trees Should be drown on all availabel stoces because that use CO2 and toleage O2. They Purify the Air. Third are certian Plants Which can absort harmful Obses. C.O. co is absorved by Plant Ficus Variegate. Automobiles: Tour stroke anglines should be used instead of Awo stroke engines become because in two stroke enignes

the fuel is not Purnt burnut completely.	
sulthur free fuel should be used in	
automobiles dt reduces 502 Pollution. CNG	
Can replace and unleaded Petrol Should	
vans are some of clean options available	
Fo us. As for as Possible efficient to	
1988. Public transfort system should be used	
instead of use separate vehicles by	
individuals.	
	/

Project Report of Environmental Science

GLOBAL ENVIRONMENTAL ISSUES

A Project work of Environmental Sciences

AEE101



BIDHAN CHANDRA COLLEGE, ASANSOL

2020-2023

Submitted By:

Amrita singh

Commerce Department:

B.com (Hons)

Accounting

Semester - 1

Roll no - 85

Registration no: KNU20103003031

Submitted to:

Mrs. Debdyuti Sengupta

Teacher

Bidhan Chandra College, Asansol

SUES

(02)

CONTENT

PREFACE	Poge No 6-7
1. Inthoduction 2. Objectives of Study Officerson	
3. Topic Discussion a. Gneenhouse effect b. Ozone layer depletion B. Ozone layer	18-29
c. Acia	30 - 37 38 - 44 45 - 49
e. Acid mine	50 - 54 55 - 58
g. Defortestation 4. Conclusion	59
5. Bibliognaphy	60

PREFACE

on the Environmental Assues". In this brioject, I have tried to give all the important things about Project.

In this project Contain about " Intro-duction" of Environmental Issue, "Problem of Envisonmental 188488, ways to over come Environmental 188488, Ponclusion etc. All of UB ane familien with all the activities which ane appecting our Environment bodly. So, its time to know mothe about the steps taken by our government to Control ecological imbalance and destauction of envisionment. we know about the activities which affect the Envisionment but we don't know how to Control those activities with the help of own government. Our government makes imany

I am thankful to my "Envision ment Science" teachest who gave me a mostal supports and guided me to Complete this project on time. She also guided me in different matters regarding this project. While doing this project, I came to know many things.

I have give all this information in this project by longulting books and useful websites.



INTRODUCTION

Phesents a Comprehensive and Slimulating introduction to the key environmental issues. Presently threatening our global environment. Offening an authoritative to key topics, a order of latest environmental information, source of latest environmental information, and an innovative Stimulus for debate, this is and an innovative Stimulus for debate, this is an article for all those Studying on Concerned an article for all those Studying on Concerned with global environmental issues. Explanations with global environmental issues. Explanations of the evolution of earth's natural systems of the evolution of earth's natural systems. I hydrosphere, biosphere, geosphere, etosphere thavide an essential understanding of the Scientific concepts, processes and historical barrigic concepts.

The mabid growing population and eco nomic development is leading to a number of environmental issues in India because of environmental issues in India because of the uncontrolled growth of unbanization of the uncontrolled growth of unbanization and industrialization, expansion and massive and industrialization, expansion and massive intensification of agricultural, and the desintensification of forests. It is estimated that the Struction of forests. It is estimated that the Country's population will increase to about 1.26 billion, by the year 2016. The projected population indicates that India will be the first pulation indicates that India will be the first most populous Country in the would.



il build 9

In Contrast, the environmental Chises faced by developing nations are the nesult of poverty. For example, Thind Would Countnies often lack the Hesounces and Sanitation facilities to provide the public with clean water. The Kyoto global Warming agreement neveals the difficulty to binding universal solutions to environmental problems. Developing nations would not consider even voluntary Participation in emission neduction, anguing that such measures would impede their epforts to improve their economic and industries. Even within developed nations, the newponse to the theaty has vanied. In june 1998, the Eumopean Union neached an agreement that will neduce their greenhouse gas emission by 87.. Howevett, many people in the united States have more negative attitudes the agreement; they asset that achieving the nation economy. As the level could hunt the nation economy. As the Kyoto Conthovensy suggests, international agreement over solutions to global environmen-101 Problems is not easily attained. The se global and national debates one the subject of consenving the Envinonment Controvensies. The authors examine such topics as the state of the environment. the prieserryolion of biodivensity, methods for meducing pollutions, and whether the free-market system can solve envi-Honmental Problems.

Objective Of Study

Environmental Objectives are goal that you would like to meet in buture. Prevent and Contion that degradation of land, water, vegetation and air. Conserve and enhance matural and and enhance matural and mon-made heritage, including biological mon-made heritage, including biological diversity of unique ecosystems. Improve diversity of degraded areas. Condition and productivity of degraded areas. Condition and productivity of degraded areas. Roise awareness and understanding of link Roise awareness and understanding of link between environment and development.

This mismanagement of Hesounces printed in Nations and pollution, global warming, muclean, let like pollution, floid main, deforestation, etc. use like pollution, floid main, deforestation, etc. tumons are only one of the species among the many species on the planel. Dun activities should be designed to have minimal the should be designed to have minimal the should be designed to have minimal the should be designed to have minimal when this sould awareness is Created when this sould awareness is Created when this sould awareness is created among individuals; universally, we would have a better planet.

Here are some examples of envisionmental objectives :-

* Minimize How material UBE.

* Comply with all applicable envisionment laws.

* use necycled Products where feasible

* Reduce water Consumption, and chemical spills

* safeguand the envinonment for butune

gene nations.



(meenhouse gas in a lush ganden

eenhouse Effect

The greenhouse effect is the process by which Unadiation from a planel's almosphere warms the planet's surface to a temperature above what it would be without this atmosphere.

Rediatively active gases live; green house gases) in a planeth's atmospherie madiate energy Vin all directions. Partl of this madiation is dist. ected towards the surface, thus warming it. Earth's matural greenhouse effect is Critical to Supporting life, and initially was a precurson to life, and initially was a precurson to life moving out of the ocean onto Land. Human activities, mainly the burning of tossil fuels and Cleaneutting of fortest, have incheased the greenhouse effect and caused global Warming

The planet venus expenienced a Hunaway green house effect, resulting in an atmosphere which is 96%. Caribon dio xide, and a sunface almosphenic pressure noughly the Bame as found goom (3000 ft) underwalted on Earth. Venus may have had water oceans, but they would have boiled off as the mean Sunface temperature nose to the currient 735K

The term greenhouse effect is a slight misnomer. The greenhouse effect as an atmospheric mechanism functions through radiative
heat loss. While a traditional greenhouse as a
built structure blocks convective heat loss.

The result however, is an increases in tempe.

The result however.

The existence of the greenhouse effect, while mot mamed as such, was proposed by joseph tourier in 1824. The argument and the evidence we're further striengthened by Claude Pouillet in 1827 and 1838. John Tyndall was the binst to measure the infilated obsorption and emission of various gases and vapours. from 1859 onwards, he showed that the effect was due to a very 8 main broportion of the atmosphere, with the main gases and vapoures from 1859 anwards, he showed of the atmospheric, with the main gases water having no effect, and was langely due to water having no effect, and percentages of hydro can vapour, though small percentages of significant effect. bong and cambon dioxide had a significant effect. The effect was more fully quantified by Svante Attithenius in 1896, who made the first quantitative



Priedication of global warming due to a hypothetical doubling of atmosphenic Caribon dioxide. However, the term " greenhouse" was not used to refer to this effect by any of these scientists: the term was first used in this way by Nils Grustab Ekholm in 1901.

Description

Earth receives energy from the sun in the form of ultraviolet, visible and nearl-infrared madiation. About 26% of the incoming solan energy is neflected to space by the almosphene is and clouds; Most of the nemaining enemgy is absorbed at the sunface of Earth. Because the Earlth's sumbace is colden than the sun, it madia ter at Mavelengths that are much longer than the Wavelengths that we rie absorbed. Most Ob this the timal madiation is absorbed by the atmospherie and warms it. The atmospherie also gains heat by sensible and latent heat bluxes blom the suriface. The atmospherie madiates enengy both upwards and downwards is absorbed by the sunface of Earth. This leads to a higher equilibrium temperature than it the atmosphere did not madiate.

An ideal the simally conductive blackbody at the same distance from the sun as carth would have a temperature of about 5.3°c [41.5°f]. However, because Earth Heflects about 30%.

Of the incoming sunlight, this idealized planet's effective temperature (the temperature of a black body that would emit the same amount of madiation) would be about -18°C (0°F). The sunface tempenature of this hypothetical planet is 33°c [59°F] below Earth's actual Sunface tempenature of approximately 14'c (57° F). The green house effect is the contribution of greenhouse gases to this dibbenere.

Details

The idealized greenhouse model is a simplicalion. In greatity the atmospherie near the Earth's Sur-face is largely opaque to thermal radiation and most heat loss by the sunbace is by convection. However madiative energy losses become increasingly important higher in the almosphe-increasing contration of mater value on important higher centration of mater value. centration of water vapor, an important higher greenhouse gas. Rather than the sumpace itself. 1 it is more thealistic to think of the greenhouse effect as applying to a layer in the mid-troposp. here, which is effectively coupled to the sympace by a lapse mate.

transportation agriculture natural gas systems Carbon dioxide Methane Nitrous oxide fessil fuel combustion manufacturing coal and crude oil hydrofluorocarbons **HFCs** substitute of 005 Greenhouse gases (GHG) and their sources nanifolism manifolisms **PFCs** perfluorocarbons The global matching potential KWPI of each GHC is measured using the equation "ig CQ-Eq".

Each gast GMP is measured against the reference gas CO₂-CO₂ is measured in Smillion metric tools.

I measured in 1000 kilograms - severage weight of a female glutte. aluminium predaction sulfar hexafluorii

He simple picture also assumes a steady state, but in the Heal would, the divinal Cycle as well as the seosonal cycle and weather disturble and the seosonal cycle and weather disturbences Complicate matters. Solar heating applies only during daytime. During the night, lies only during daytime. During the night, the atmosphere cools Somewhat, but not greatly, the atmosphere cools Somewhat, but not greatly, the atmosphere with height in the atmosphere. Changes decrease with height in the atmosphere. Changes decrease with height in the atmosphere. Carth's Surface, warmed to an "effective Carth's Surface, warmed to an "effective Large area that we heat in the mange of 4-100 was largely than a partent to incoming solar were largely transportent to incoming solar madiation are more absorbent.

Gineenhouse gases—inclding most diatomic gases with two different atoms [such as canbon monoxide. (0) and all gases with three as canbon monoxide. (0) and all gases with three on mone atoms—are able to absorb and emit on mome atoms—are able to absorb and emit inframed hadiation. Though mome than 99% of inframed nativents—N2, 02 and An—are not the main constituents—N2, 02 and An—are not the main directly absorb on emit inframed native absorbed and emitted by the greenhouse gases absorbed and emitted by the greenhouse gases to be shorted with the other. non-IR-active, gases.

Greenhouse Gases Nitrous oxide Carbon dioxide Methane Water Sulfur hexafluoride

Inneenhouse gases

By their Pencentage contribution to the green house eppect on couth the four major gases ane:

- · Mater Vapour, 36 40%.
- · Cambon dioxide, 9 26%.
- · Methane, 4-9%.
- It is mot possible to assign a specific pencen-· Ozone, 3-7%. tage to each gas because the absorption and emission bonds of the gases overlap thence the manges given below above clouds also absorb
 and emit infilated madiation and thus abbect
 the madiative properties of the atmosphere

Role in Climate change

Strengthening of the greenhouse effect through human activities is known as the enhanced los anthrogenic) greenhouse effect. This increase in madrative forking from human activity is attributable mainly to incheased atmosphenic carrbon dioxide levels. According to the 2014 Assessment Report brom the Intergovernmental Panel on climate change, " atmosphenic Concentrations of Caribon dioxide, methane and nithous




Oxide one unphecedented in at least the last 8,00,000 geans. Their eppects, togethen with those of other anthropogenic drivens, have been detected throughout the climate system and ane extremely likely to have been the dominant cause of the Obsetived warming since the mid- 20th century CO2 is produced by bossil buel burning and other activities such as Cement Production and tropical deportestation.

Mea Sumements of Co2 f-nom the Mauna Loa Obsetivatory show that Concentrations have increased from about 313 parts ben million (PPm) in 1960, passing the 400 ppm milestone on May 9. 2013. The cumplent observed amount of cos exceeds the geological Hecord maxima (~ 300 PPm)

data shows that combon dioxide has vanied triom values as low as 180 ppm to the Prieind-Paleoclimatologist consider variations in carbon ustrial level of 270 ppm. dioxide concentration to be a fundamental facton influencing climate variations over this

time scale.



A modern greenhouse in RHS valley

Real ancenhouses

The "greenhouse effect" of the almosphene is named by analogy to greenhouses which become warmen in sunlight. However, a greenhouse is not Primarily warmed by the "greenhouse effect". Greenhouse effect is actually a misno-effect. Convection, while the greenhouse is due to the reduction of convection, while the greenhouse effect works by preventing absorbed heal ouse effect works by preventing absorbed heal ouse effect works by preventing absorbed heal ouse effect.

Heated greenhouses are yet another matters as they have an internal sounce of heating, it is desirable to minimise the amount of heat leaking out by madiative cooling. This can be leaking out by madiative cooling. This can be done through the use of adequate glasing.

the is possible in theory to build a green house which lowers its thermal emissivity, house which lowers its thermal emissivity, house which lowers, such a greenhouse would during dank hours, such a greenhouse would heat by two different physical mechanism, the sembles that sms, combining multiple greenhouse effects, some of which more closely resembles that at most of which mechanism, then dering the misnomer atmospheric debate moot.



()ZONE LAYER DEPLETION

Observed since the late 1970s: a steady lowering of about four percent in the total amount of about four percent in the total amount of Ozone in Carth's almospheric like ozone layer, and ozone in Carth's almospheric decrease in stratospheric a much larger springtime decrease in stratospheric ozone around Earth's Polar regions. The latter Phenomenon is referred to as the Ozone hole. There no menon is referred to as the Ozone hole. There are also springtime polar tropospheric Ozone are also springtime polar tropospheric Ozone depletion events in addition to these stratospheric depletion events.

The main cause of ozone depletion and the ozone hole is manufactured chemicals, especially manufactured halocarbon refrigerants, especially manufactured halocarbon refrigerants, especially manufactured halocarbon refrigerants. Solvents, probellonts and foam - blowing agents Solvents, probellonts and foam - blowing agents (chlorofluorocarbons (CFCs), HCTCs, halons), (chlorofluoro

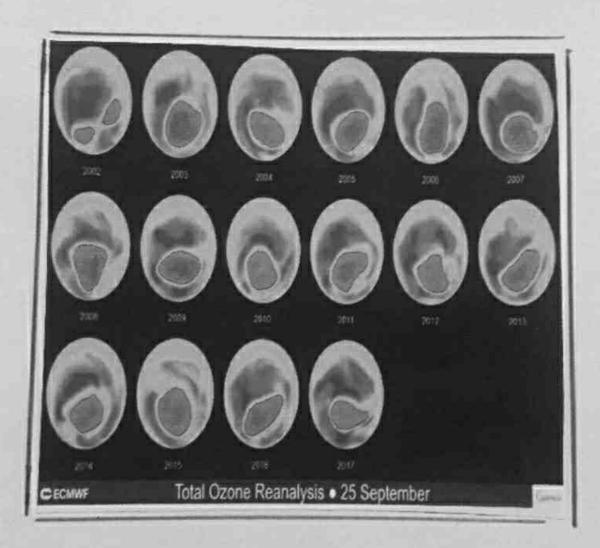
were observed to inchease as emissions of halocambane incheased.

Ozone depletion and the ozone hole have generated wouldwide concern over increased Cancer Hisks and other negative effects. The Ozone layer Prevents most harmful wavelengths of ultraviolet (UV) light passing through the Earth's atmosphere. These wovelength cause Skin cancett, Sunbutto, Pettenanent blindness and catamacts, which were projected to inche ase dramatically as a result of thinning ozone, as well as harming plants and animals. These Concerns led to the adoption of the Montreal Protocol in 1987, which bans the production of Protocol in 1987, which bans the production of CFCs, halons, and other ozone-depleting che-

The ban came into effect in 1989. Ozone levels stabilized by the mid - 1990s and began to micals. jet stream in the southern hemispheric towa-71d8 the South pole has stopped and might even be mevensing. Recovery is projected to continue over the next century, and the ozone hole is expected to meach pre-1980 levels by

The Montmeal Protocolis Considered attound 2075. the most successful international envisionment

agreement to date.



Ozone Cycle Ovenview

Three forms (or allot riopes) ob oxygen are involved in the ozone-oxygen cycle: oxygen atoms (0 on atomic oxygen), oxgen gas (02 on diatomic Oxygen) and Ozone gas (Og of thiatomic Oxygen).
Ozone is formed in the striatosphere when oxyzen molecules photodissociate after absorbing ultraviolet Photons. This converts a single O2 into two atomic Oxygen radicals. The atomic Oxygen radicals then combine with separate Oz molecules to create two Os molecules. These Ozone mole cules absorb ultraviolet (DV) light, following which ozone splits into a molecule of 02 and an oxygen atom. The oxygen atom
then joins up with an oxygen molecule to negenethen joins up with an oxygen molecule to negenethat ozone. This is a continuing process that terminates when an oxygen atom recombines with an ozone molecule to make two 02 mole cales.

 $0 + 0_3 \longrightarrow 20_2$

The total amount of ozone in the stratosphere is determined by a balance between photochemicals production and necombination.

Ozone can be destroyed by a number of Ince-nadical catalysts; the most important ane the hydroxy madical (OH), nitric Oxide madical (NO), chlorine madical (c1) and bromine madical (BH). The dot is a notation to indicate that each species has an unpained electron and is thus extremely reactive. Once in the structosphere, the cl and Bri atoms are Heleased briom the parient compounds by the action of ultraviolet

Cfcl3+electnomagnetic nadiation -> cl. +. cfcl2 ct and By atoms destroy ozone mole cules. In the through a variety of catalytic cycles. In the simplest examples of such a cycle, a chlostine atom neacts with an ozone molecule (08), taking an oxygen atom to form chlorine monoxide (c10) and leaving an oxygen molecule (02). The clo can make act with a second molecule of 02 one, meleasing the chlorine atom and yielding two molecules of Oxygen. The chemical shorthand bort these gas-Phase neactions is:

· C1· + 03 -> C10 +02

A chlorine atom nemoves an oxygen atom to make a clo mole cule to make a clo mole cule.



· C10 + 03 -> C1. + 202

This clo can also nemove an oxygen atom from an ozone molecule to make a cio, another Ozone molecule; the chlorine is free to repeat this two-step cycle.

The overall effect is a decrease in the amount of Ozone, though the mate of these phocesses can be decheased by the effects

of null cycles.

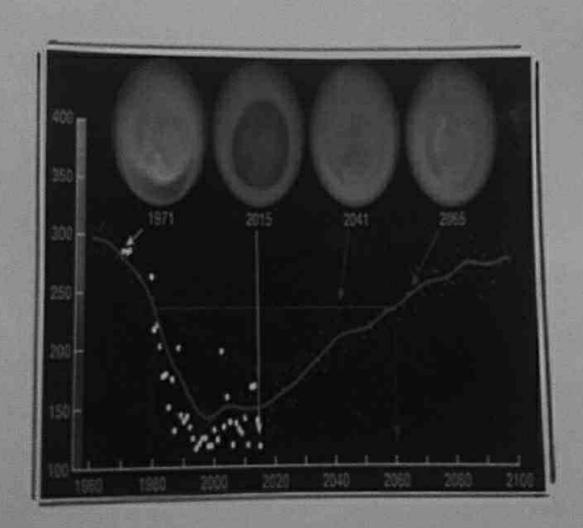
A single chlorine atomis able to neact with an average of 1.00,000 Dzone molecules be fore it is removed from the catalytic cycle. This fact plus the amount of chlonine neleased into the atmospherie yearily by chlorobluorioca. Thons (CFCs) and hydrochlorofluorocathons (HC-FCS) demonstrates the danger of CFCs and HCFCs to the Envisionment.



Obsenvation of ozone layer depletion

The ozone hole is usually measured by reduction in the total column ozone above a point on the farth's surface. This is normally expressed in 'Dobson units', abbreviated as "Du". The most in 'Dobson units', abbreviated as "Du". The most prominent decrease in ozone has been in the prominent decrease in ozone has been in the prominent decrease in ozone has been in the lower stratosphere. Marked decreases in lower stratosphere. Marked decreases in lower stratosphere of the early 1970s and column ozone in the Antarctic spring and early column ozone in the Antarctic spring and early column ozone in the Antarctic spring and early summer compared to the early 1970s and summer compared to the early 1970s and before have been observed using instrubelone before have been observed using instrubelone for the total Ozone Mapping Springton as the total Ozone Mappi

Predictions of Ozone levels Hemain difficult, but the precision of models' predictions of observed values and the agreement dipperent modeling techniques have among different modeling techniques have among different modeling techniques have of the addity. The Morald Meterological increased Steadily. The Morald Meterological increased Steadily. The Morald Meterological organization Galobal Ozone Research and Monitorial protocol, but notes to the moral protocol, but notes to the moral protocol, but notes that a UNEP 1994 Assessment Overhestimated of the Morald Protocol, but notes that a UNEP 1994 Assessment overhestimated ozone loss for the 1994-1994 period.



Ozone hole and it couses

The Anjanetic ozone hole is an area of the Antanctic Stratosphere in which the necent ozone levels have dropped to as low as 33 y.


Of their pre-19ts values. The ozone hole occurs during the Antanctic Spring, from september to early becember, as strong westerly en to early becember, as strong westerly winds start to cinculate around the continent this polar vortex, over 50 % of the lower this polar vortex, over 50 % of the lower stratospheric ozone is destroyed during the Antanctic Spring.

As explained above, the phimany cause of ozone depletion is the presence of the chlorine - containing source gases. [Primarily chloring and related halo carbons]. These polar the extreme cold. Polar winters are dank, the extreme cold. Polar winters of sunlight contributes tion [sunlight]. The lack of sunlight contributes tion [sunlight]. The lack of sunlight contributes to a decrease in temperature and the polar vortex traps and chills the air. Temperatures vortex traps and chills the air. Temperatures to a decrease in the pelow - 80°c. These low having around on below - 80°c. These low temperatures form cloud participates. There temperatures of psc clouds - nitric acid triby are 3 types of psc clouds - nitric acid triby are 3 types of psc clouds - nitric acid triby are 3 types of psc clouds.

and Hapid cooling water - ice (nacheous) clouds -Prioride sunfaces for chemical neactions whose phoducts will, in the spring lead to Ozone destruction.

Most of the ozone that is destnoyed is in the lower stratosphene, in Contrast to the much smaller ozone depletion through homogeneous gas-phase neactions, which occurs primarily in the upper 31 mate. Interest in the Ozone layer depletion sphene.

Public misconceptions and misunderstandings of complex is sues like ozone depletion and Common. The limited Scientific Knowledge of the bublic led to confusion about global warming on the penception of global warming as a subset of the " Ozone hole". In the beginning, Classical green NGOS refrained from using erc depletion for compaigning, as they assumed the topic was too complicated. They became active much later, e.g. in Greenpeacers suppont bon a ere-free bridge produced by the former East Grenman company VEB akk schanfenstein.



The gudden identification in 1985 that there was a Substantial "hole" was widely reported in the press. While the Antanctic ozone hole has a relatively small effect on global ozone, the hole has generated a great deal of public interest because:

- Many have wormlied that Ozone holes might start appearing over other areas of the start appearing over other areas of the globe, though to date the only other gases globe, though to date the only other gases large scale depletion is a smaller ozone large scale depletion is a smaller ozone if dimple observed during the Arctic spring is dimple observed during the Arctic spring amount the North Pole. Ozone at middle lati-around the North Pole. Ozone at middle lati-around the North Pole ozone at middle lati-around the Arctic spring around the North Pole ozone at middle lati-around the North Pole ozone at middle lati-around the North Pole ozone at middle lati-
 - It stratospheric conditions become more

 severe (cooler temperatures, more clouds,

 severe (cooler temperatures, more clouds,

 severe (cooler temperatures, more clouds,

 more active chlorine), global ozone may

 more active chlorine), global ozone may

 more active chlorine), global ozone may

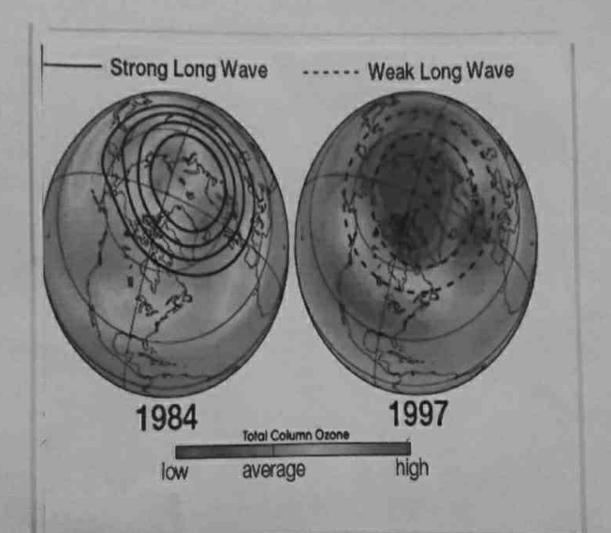
 decrease at a greater pace. Standard

 decrease at a greater pace, standard

 decrease at a greater predicts that the

 global warming theory predicts that the

 stratosphere will cool.



Ozone depletion and Global Warming

Among others, Robert Watson had a role in the schence assessment and in the negulation efforts of Ozone depletion and global warming efforts of Ozone depletion and global warming Prior to the 1980s, the Cu, NASA, NAS, UNEP, Who and the British government had dissenting scientific neports and Watson played ting scientific neports and Watson played assess a note in the process of unified assess a note in the process of unified assessments. Based on the experience with the ments. Based on the experience with the ozone case, the IPCC started to work on a ozone case, the IPCC started to work on a tripled neporting and science assessment unified neporting ne

The long temm modelling of the process, its measurement, study, design of the process, its measurement, study, design of the orders and testing take decades to document, theories and testing take decades to document, theories and wide acceptance, and ultimately become the gain wide acceptance, and ultimately become the dominant panadigm. Several theories about the dominant panadigm several theories about the dominant panadigm. Several theories about the dominant panadigm of the late 1990s, and one last intention of order in the late 1990s, and one last intention being investigated. One Driew Schultently being investigated. One Driew Schultently being investigated. One Driew Schultently being investigated. Nash, Goddard, indell, and Dri paul Newman, Nash, Goddard, indell, and Dri paul Newman, Nash, Goddard,


0



Ozone layer hole appears to be healing.

Proposed a theory in the late 1990s, using computational modeling methods to model D2 one destruction, that accounted for 78%. Of the Ozone destroyed further refinement of that model accounted for 89 percent of that model accounted for 89 percent of the Ozone destroyed, but Pushed back the the Ozone destroyed, but Pushed back the estimated recovery of the Ozone hole from that model is the lack of Stratospheric of that model is the lack of Stratospheric of that model is the lack of Stratospheric of that due to depletion of tossil fuels)

In 2019, NASA He portled that there was no significant metation between there was no significant metation between Size of the ozone hale and the climate change.



World OZBNE Day

In 1994, the united Nations Greneral Assembly voted to designate september 16 as the Intervation Day for the Preservantion of the nation Day for the Preservantion of the Ozone layer on " World Ozone day" to Commemorate the signing of the Montreal Protocol on that date in 1987.

ACID RAIN

ACIDIC RAIN CAUSED BY ATMOSPHERIC POLLUTION

ACIN RAIN

Acid Rain is a Hoin on any other form of Precipitation that is unusually acidic, meaning that it has elevated levels of hydrogen ions [low PH]. It can ted levels of hydrogen ions [low PH]. It can have harmful effects on plants, aquatic animals, have harmful effects on plants, aquatic animals, and infrastructure. Acid thain is caused by emiand infrastructure. Acid thain is caused by emiand infrastructure acids and nitrogen oxide, some of sulphur dioxide and nitrogen oxide in the which theact with the water molecules in the atmospherie to produce acids. Some governments atmospherie to produce acids. Some governments atmospherie with positive the 1970s to reduce the necessary allowed extraorders. Nitrogen oxides atmospherie with positive results. Nitrogen oxides atmospherie with positive results.

Acid main has been shown to have adventure and soils, se impacts on forests, freshwaters, and soils, se impacts on forests, freshwaters, and soils, se impacts on forests, freshwaters, and suring killing insect and aquatic life-forms, causing killing insect and aquatic life-forms, causing killing insect and aquatic life-forms, causing baint to peel, commosion of steel structures such baint to peel, commosion of steel structures such as bridges, and weathering of stone buildings as bridges, and weathering of impacts on human and statues as well as having impacts on human and statues as

health.

"Acid main" is a populan temm neferming to the deposition of a mixture from wet [main, snow, sleet, tog, cloudwater, and dew) and dry laciditying particles and gases) acidic components. Distilled water, once carlbon dioxide is removed, has a neutral PH of 7. Liquids with a PH less than 7 are acidic, and those with a pH greater than 7 are alkaline. Clean on unpolluted main has an acidic PH, but usually no lower than 5.7, because carried dioxide and water in the air nead together to form Cambonic acid, a weak acid accompling to the following Heactions:

H20(1) + (02 (9) = +12 (03 (09) Cambonic acid then can ionize in water torming low concentrations of cambonate and hydronium

H20 (1) + H2 C03 [09] = HC03 - [09] + H30+ [09] Unpolluted main can also contain other chemicals which appects its pH (acidity level). A common example is nithic acid produced by electric discharge in the atmosphetic such as lighting. Acid deposition as an envisionmental issue l'discussed later in the article) would include additional acids other than H2 (03.

History

The connosive effect of polluted, acidic city air on time stone and matible was noted in the 17th Century by John Evelyn, who remarked upon the POOH condition of the Anundel manbles. Since the Andustrial Revolution, emissions of Sulbur dioxide and nithogen oxides into the atmosphere have incheased. In 1852, Robert Angus Smith was the first to show the relationship between acid wain and atmosphere acid main and atmosphenic pollution in Manche-Stem, England.

In the late 1960s, scientists began The term " acid rain" was coined in 1872 by Robert Angus Smith. Canadian Hanold Hanvey
was among the first to nesearch a "dead" lake.
Was among the first to nesearch a "dead" lake.
Was among the first to nesearch a "dead" lake.
Was among the first to nesearch a "dead" lake.
Was among the first to nesearch a "dead" lake.
Was among the first to nesearch a "dead" lake.
Was among the first to nesearch a "dead" lake.
Was among the first to nesearch a "dead" lake.
Was among the first to nesearch a "dead" lake.
Was among the first to nesearch a "dead" lake.
Was among the first to nesearch a "dead" lake.
Was among the first to nesearch a "dead" lake.
Was among the first to nesearch a "dead" lake.
Was among the first to nesearch a "dead" lake.
Was among the first to nesearch a "dead" lake.
Was among the first to nesearch a "dead" lake.
Was among the first to nesearch a "dead" lake.
Was among the first to nesearch a "dead" lake.
Was among the first to nesearch a "dead" lake.
Was among the first to nesearch a "dead" lake.
Was among the first to nesearch a "dead" lake.

Was among the first to nesearch a "dead" lake.

Was among the first to nesearch a "dead" lake.

Was among the first to nesearch a "dead" lake.

Was among the first to nesearch a "dead" lake.

Was among the first to nesearch a "dead" lake.

Was among the first to nesearch a "dead" lake.

Was among the first to nesearch a "dead" lake.

Was among the first to nesearch a "dead" lake.

Was among the first to nesearch a "dead" lake.

Was among the first to nesearch a "dead" lake.

Was among the first to nesearch a "dead" lake.

Was among the first to nesearch a "dead" lake.

Was among the first to nesearch a "dead" lake.

Was among the first to nesearch a "dead" lake.

Was among the first to nesearch a "dead" lake.

Was among the first to nesearch a "dead" lake.

Was among the first to nesearch a "dead" lake.

Was among the first to nesearch a "dead" lake.

Was among the first to nesearch a "dead" lake.

Was among the first to nesearch a "dead" lake.

Was among the first to nesearch a "dead" lake.

Was amo of pollutants a chidesing bordens of mom the united Kingdom to Nonway. Public awateness of acid Hair in the US incheased in the 1970s after The Newyork Times published neports bnom the Hubband Bnook Expenimental Fonest in New Hampshitte of the hatimful environmental effects that nesult from it.

Occasional PH neadings in main and Fog water of well below 2.4 have been nep.

in industrialized atteas.



Handwand University, whaps some of the brionze and marible statues on its Campus

Industrial acid Hain is a substantial problem in china and Russia and oneas downwind from them. These areal all burn sulfur Containing coal to generate head and electricity. An example of this effect is the low pH of tain which falls in Scandinavia.

In the United States

The earliest neport about acid main in the united states was from the chemical evidence brom Hubbard Brook valley. In 1972, a group of scientists including Gene Likens discovered the main that was deposited at White Mountains the main that was deposited at White Mountains the Hampshine was acidic.

of New Hompshine was congress passed on 1980, the US congress passed on Acid Deposition Act. This Act established on Acid Deposition Act. This Act established on 18-year assessment and Hesearch Priogram and 18-year assessment and Hesearch Priogram (NAPAP). Under the direction of the National Acidic under the direction Assessment Priogram (NAPAP). Priecipitation Assessment Soz emissions were to 2007, total Soz emissions were

gn 2007. Total achieving the program's 8.9 million ton8, achieving the 2010 statutory long-term goal ahead of the 2010 statutory long-term goal ahead of the 2010 statutory long-term goal ahead of the collected samples, deadline. The volunteers collected samples, deadline. The volunteers collected samples, long-term deadline. The volunteers collected samples, deadline. The volunteers collected samples, long-term deadline. The volunteers collected samples coll

Phonomenon.

In Canada

In the 1970s and 80s, acid main was a mojor topic Of the seattch at the Experimental Lakes attea (ELA), in Northwestern Ontario, canada. Researchers added Sulfunic acid to whole lakes in controlled ecosystem experiments to simulate the effects

of acid main.

In 1985, Seven canadian Provinces (all except British Columbia, Alberta and Sas Katchewan) and the federal government signed the Castern canada Acid Rain Program. The Provinces agreed to limit their combined sulfur dioxide emissions to 2.3 million tonnes by 1994. The canada - us Ain Quality Agreement was signed in 1991. In 1998, all federal, Provincal and tennitonial Ministens of Energy and Environment signed The canada - Wide Acid Rain Strategy for post- 2000, which was design ned to protect lakes that one more sensitive than those priotected by earlier policies.



Effect of acid main on statues

Emissions of chemical leading to acidification

The most important gas which leads to acidification is sulfur dioxide. Emissions of nitrogen oxides which are oxidized to form nitrocacid are of increasing importance due to stricted acid are of increasing importance due to stricted controls on emissions of sulfur compounds. The controls on emissions of sulfur compounds. To Tals per year in the form of sor comes. To Tals per year in the form and industry:

The most important gas which leads to acidification is sulfur to strict the sulfur to strict the sulfur compounds.

The most important gas which leads to acidification is sulfur to strict the sulfur to sulfur to strict the sulfur to sul

Mean aciditying emissions (air pollution) of different foods per 1009 of protein
erent foods Aciditying Emission 19 502

Aciditying Emission 19 502

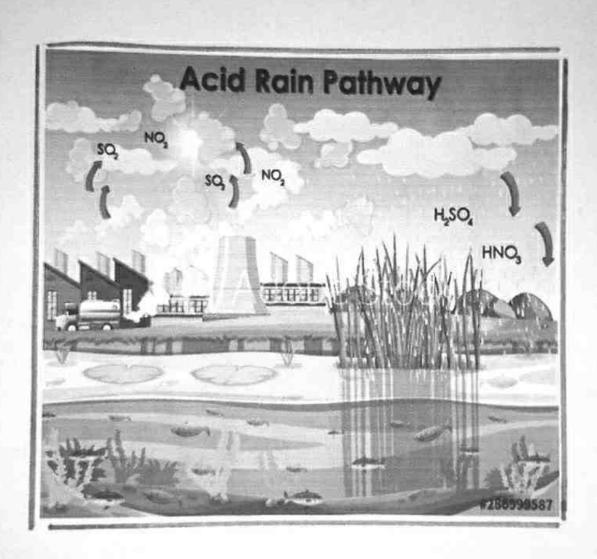
eq per 1009 protein)

Beef 165.5

cheese 142.7

pork and 139.0

farmed 133.1




Chustaceans	102-4
Poultmy Fammed fish	65.9
(888)	53· F
Granund nuts	22·6 8·5
Pea8	6· 1
Tobu	, al acame

The Principal matural Phenomena that
Contribute acid- Producing gases to the atmost
Contribute acid- Producing gases to the atmost
Phene are emissions from volcanoes. The
major biological Sounce of sulfur compounds
is dimethal sulfide.

Nithic acid in Hainwater is an impartant sounce of Fixed nithogen for plant life, and is also produced by electrical activity in the atmospherie such as lighting.

Acidic deposits have been detected in glacial ice thousands of years old in Hemote parts of the thousands of years old in Hemote parts of the globe. The Principal Cause of acid main is Sulture and nithogen compounds from human sources, Such as electricity, generation, animal ces, Such as electricity, generation, animal ces, Such as electricity, and motor vehicles agriculture, factories, and motor vehicles agriculture, factories, and motor vehicles agriculture, factories, and motor vehicles and nitric oxides. They are convented into Sulfuric acid and nitric acid.



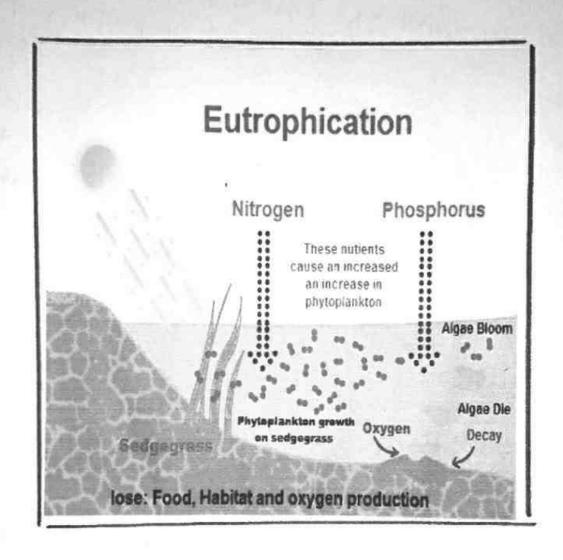
The Coal-fined Gravin Power Plant in Cheshine, Ohio

Human Health Effect

Acid main does not directly affect human health. The acid in the main water is too dilute to have direct advente effects. The particulates nest ponsible for acid main I sulfur dioxide and nitrogen oxides) do have an advente effect nitrogen oxides) do have an advente effect in the air Contribute to heart and lung Problin the air Contribute to heart and bronchitis.

Acid Main can domage buildings, histomic, monuments, and statues, especially those
made of Mocks, such as limestone and marble
that Contain lange amounts of calcium compothat Contain lange amounts of calcium Compothe Acids in the Main Heact with calcium, which
unds in the Stones to Cheate gypsum, which
then Llakes of.

Places significantly impacted by acid main around places significantly impacted by acid main around the globe include most of eastern Europe from the globe include into scandinavia, the east-poland northward into scandinavia, the east-poland northward into scandinavia, and Southeast-poland northward the united states, and Southeast-poland third of the united affected areas include each canada. Other affected areas include each canada. Other affected areas include the Southeastern (oast of china and Taiwan.



Eutnophication

0

Eutnophication (from Greek eutnophos, " well nounished"), dystrophication on hypertrophication, is the process by which a body of water becomes overly enriched with minerals and nutrients which include excessive growth of aigae. This process may nesult in oxygen depletion of the water body after the bacterial degradation of the algae. One example is an "algal bloom" on great inchease of Phytoplankton in a pond, lake, river on coastal 20ne as a mesponse to incheased levels Of nutrients. Eutrophication is Often induced by the discharge of nitrate or phosphate Containing detengants, Fentilizens, on sewage into an aquatic system. Lake eutnophication has become a global problem of water pollution. chlorophylla, total nitrogen, total Phosphonus, biological on chemical oxygen demand and Secchi demadepth are the main indicators to evaluate lake euthophication level. Tanget 14.1 of 548-tainable development goal 14 preventing every form of martine pollution including nutrient pollution which is eutrophication.



The most of nobles of

Eutorophication most commonly anises brom the Over 80 pply of nutrients, most commonly as nitrogen on Phosphonus, which leads to overgrowth of plants and algae in aquatic ecosystems. After such organism die, bacterial degradation ob their biomass nesults in oxygen Consumption, thereby creating the state of hypoxia.

The sounces of these excess phosphotes are phosphales in detengant, industrial! domestic mun- obbs, and fentilizens. With the phasing out of Phosphote - Containing deterty.
ents in the 1970s, industrial / abmestic Hun-Oft and agriculture have emerged as the dominant. containations to eutrophication.

Cultural Entrophication Cultural on anthropogenic eu-

the phication is the process that speeds up natural entrophication because of human activity. Due to cleaning of land and building of towns and cities, Land Hunobb is accelenated and more nutrients such as Phosphates and nitnate are supplied to laker and nivers, and then to coastal estuanies and bays.



Eutrophication in a Canel

Lakes and Rivens

When algae die, they decompose and the nuthients Contained in that organic matter one convented into inonganic form by microonganisms.

The depleted oxygen levels in turn may lead to fish Kills and a mange of other effects may become Heducing biodivensity. Nutrients may become Concentrated in an axoxic, zone and may only be made available again during autumn turn - over in conditions of turbulent flow. The dead algae and the Onganic load carried by the water inflows in to the take settle at its bottom and underigoes anaerobic digestion releasing green-house gases such as methane and cos. some of the methane gas may be oxidised by anaerobic methane oxidation bacteria such as Methylococcus capsulatus which in turn may provide a food sounce for zooplankton.

a four studies conducted in the Experimental studies conducted in the Experimental Lakes Area in Ontario have shown a relationship between the addition of Phosphorus and the between the addition. This is because the nate of eutrophication. This is because the rate of prowth of nitrogen - fixing cyanobacteria is growth of nitrogen - fixing cyanobacteria is reliant on Phosphorus Concentration levels in reliant on Phosphorus Concentration levels in the liant of Phosphorus cycling on Earth by four times.



The eulmophication of the Mono-lake which is a cyanobacteria-nich Soda lake

Sounces of high mutaient num off

characteristics of point and non- point sources Of Chemical inpuls (modified from Novonty and olem 1994)

- · Wastewater effluent [municipal and Industrial]
- · Run Off and leachate from waste disposal
- · Runobb and infiltration from animal feedlots.
- · Runott thom mines, oil fields, unsewered industrial sites.
- · Overflows of combined storm and sani-· Runobb brom Construction sites less than 20,000 m2 (2,20,000 ft2)
- · Untreated Sewage



Non-point Sounces

- · Runobb brom agriculture due to fentilizens.
 and Perticides l'innigation
- · Runoth from pasture and Hange
- · UHban grunoft from unsewered aneas
- · Septic tonk leachate
- · Runobb from Construction sites > 20,000 m2 (220,000 ft2)
- · Runoth brom abandoned mines
- · Atmosphenic deposition over a water
- · Other land activities generating Conlami-
- In order to gauge how to best prevent eutrophication from occurring, specific sources that contribute to nutrient loading must be identified. identified. There are two common sources Of muthients and Driganic matter : point and nonpoint sounces.



Euthophication poses a Problem not only to ecosystems, but to humans as well. Reducing eutroPhication Should be a Key Concern when Considesting future policy, and a sustainable
Solution for everyone, including farmers and

nanchens, seems feasible.

While eutrophication does pose problems, human's should be aware that natural runoff (which causes algal blooms in the wild) is common in ecosystems and should thus not Hevense nutrient concentrations beyond normal levels. cleanup measunes have been mostly, but not completely,

One proposed solution to stop and Hevense enthophication in estuanies is to nestone Shell hish populations, such as oysters and muse sole and mussels. Dysten needs Hemove nitrogen from the water column and filter out Suspended solids, subsequently reducing the likelihood on extent of harmful algal blooms OH anoxic conditions. In the united States, Shell bish nestonation projects have been conducted on the East, West and Gulf coasts. see nultient pollution box an extended explanation of nutrient Hemediation using shell bish.



Application of a Phosphonus Sombent to a lake

Greo-engineering is the monipulation of biogeochemical Phocesses, usually the Phosphorus
cycle, to achieve a desired ecological nesponse in the ecosystem. Greo-engineering
techniques typically uses materials able to
Chemically inactive the phosphorus available
Chemically inactive the phosphorus available
for organisms (i.e. phosphore) in the water
tolumn and also block the phosphore release
column the Sediment linternal loading).

Phosphate is one of the main contributing bactors to algal growth, mainly eyan-obacteria, so once Phosphate is reduced the algal is not able to overgrow. There are Sevenal Phosphate soubents in the literature, from metal Balts. le.g. alum, aluminium sulfate, I mine Halz, natural clays and local Soils, industrial waste products, modified clays [e.g [anthanum modified bentonite] and others. The Phosphate Soubent is commonly applied in the sintace of the water body and it sinks to the bottom of the lake neducing phosphate, such sombents have been applied worldwide to manager cutrophication and algal bloom.



Rocks Stained by acid mine drainage on Shamokin Creek

Acid mine ductions

Acid mine drainage, acid and metalliferous (AMD), or acid rock drainage (ARD) is the outflow of acidic water from metal mines or Coal mines.

Acid nock drainage occums naturally within some environments as part of the rock within some environments as putied by losge weathering process but is exacerbated by losge weathering process but is exacerbated by Scale earth disturbances characteristic mining and other large Construction activities, usually within rocks containing an abundance of Sulfide minerals. Areas where the earth has been disturbed leg. Construction sites, Sub-divisions), the liquid that drains from Coal Stocks, Coal hondling facilities, Coal washeries, and Coal Coal hondling facilities, Coal washeries, and in Such waste lips can be highly acidic, and in such cases it is theated as acid nock drainage. This liquid often contains toxic metals, such as

The same type of chemical meactions and phocesses may occus through the disturbance of acid Sulfate soils formed under
Coastal off estuatine Conditions after the last major sea level Hise, and Constitutes a Similat envitonmental hazated.

Nomenclature

Historically, the acidic discharges from active OH abandoned mines were coiled a cid mine drainage, or AMD. The term acid rock drainage, OH ARD, was introduced in the 1980s and the 1990s to indicates that acidic duainage can Originate from sources other than mines. FOH example, a paper presented in 1991 at a major international Conference on this subject was titled." The Prediction of Acid Rock Drainage - Lessons from the Data base! In cases where drainage from a mine is not acidic and has dissolved metals on metholoids, on was originally acidic, but has been neutrolized along its flow path, then it is described as " neutral mine drainage", " mining - influenced water" Dr otherwise. None of these other names have gained general Both AMD and ARD Heber to low PHOT acidic waters caused by the oxidation of sulacceptance. tide mine 1918, through ARD is the more generic

name.



Rio Tinto in Spain

EFFECT

Ethecis on pH


Water temperatures as high as 47'e have been measured underground at the Iron Mountain Mine, and the PH can be as low as - 3.6.

Organism which cause acid mine drainage can thrive in waters with pH very close to zero. Negative PH occums when water evaporates from altheady acidic pools thereby in exeasing the concentration of hydrogen ions.

About half of the coal mine dischanges in Pennsylvania have PH under 5. However, a portion of mine drainage in both the bituminuous and anthracite megions of Pennysy-Ivania is alkaline, because limestone in the over builden neutrializes acid before the Acid MOCK drainage has recently driainage emonates. been a hindrance to the completion of the construction of Interistate 99 near state College, Pennsylvania. However this acid nock

drainage didn't come from a mine; nother, it was produced by exidation of panite - nich nock which was unearthed during a read cut and then used as hillen material in the 1-99 construction. When the Phenomena is the ness. It ob earth moving operations under other than

mining it is sometimes called Acid Rock drainage



When the PH of acid mine drainage is raised partial that through contact with friesh water or sty, either through contact with friesh water or sty, either through contact with friesh water or sty, either through contact with friesh water or sty and income precipitate as iron (III) hydroxide, a yellow ions precipitate as iron (III) hydroxide, a yellow ions precipitates are possible, orange solid colloquially known as yellow boy, orange solid colloquially known as yellow boy. Orange solid col

The process also produces additional hydrogen ions, which can further dectional hydrogen ions, which can further dectional hydrogen ions, which can further dectional hydroxides in yellow boy are one of in hydroxides in yellow boy are one of in hydroxides in yellow boy are so high, the precipitate can be recovered so high, the precipitate can be recovered to high.



Prevention and mitigation

There are three basic ways to limit acid mine drainage: prevent sulfuric acid from forming, neutralize the acid after it forms, on collect runoff I see page to contain the acid.

To stop the posmation of sulphunic acid, the waste nock and and tailings from a mine must be Prevented from coming in Contact with oxygen. Oxygen can come from either the following water on ain. However the the following water on solution causes a Signiuse of neutralization solution causes

one form of passive water treatment one form of passive water treatment where involves Creating of artificial Wetlands where natural microbial processes can be encourated to precipitate out some of the metals ged to precipitate out some of the metals released by the acid. Of note for future mine released by the acid. Of note for future mine development, 90% of the mines that Predicated d



Desentification

Desentification has been desembed as " the greatest envisionmental challenge of own time? While and climate change is making it works while the term may bring to mind the winds well sand dunes of the gahana on the vost sait pons of the Kalahami, ilis an issues that meaches fare beyond those living in and around the would's desents, threatening the food security and livelihoods of more than two people, two billion people. The Combined impact ob climate change, land mismonagement and unsustainable theshwater use how seen the world's water - scare regions increasingly deguaded. This leaves their soils less oble to support CHOPS, livestock and wildlife. This week, the Intergovernmental Panel on climate change (IPCC) will publish its special nepont on climate change and land. The Reports, written by hundred Of scientists and Heseaucheus trom across the world, dedicates one of its seven chaptens solely to the issue of desentification.



Definitions of worlds

As necently as 2005, Considerable Controversy existed oven the proper definition of the term, " desentification". Helmut Greist (2005) identified mone than 100 formal definations. The most widely accepted of these was that of the Princeton University. Dictionary which defined it as " the process of fentile land triansforming into desert typically as a negult of defonestation, drought or improper / inappropriate agriculture.

United Nations Convention to combat Desemblification [UNCCD] as " land degradation in artid, semi- artid and dry sub-humid regions negulting thom vanious factors, including clim-

atic variations and human activities."

There exists also controversy arround the sub- grouping of types of desentification, including, for example, the validity and usefulness of such terms as mon-made desert" and "non-pattern. desent".



Aneas affected

Drylands occupy approximately 40-41% of Earth's land area and are home to more than 2 billion people. It has been estimated that 2 some 10-20% of the drylands are already degraded, the total area affected by desertiblication being between 6 and 12 million square Kilometers, that about 1-6% of the invarient Kilometers, that about 1-6% of the invarient that a billion people are under threat, and that a billion people are under threat as, and that a billion people are under threat of the drylands of the content of the drylands of the content o

As of 1998, the then-cumment degree of Southward expansion of the Sahora was not well known, due to a lack of recent, measurable expansion of the desert into the gahel at the time.

The united Nations Convention (UNC)

Says that about six million sahelian citizens

would have to give - up the desentified

would have to give - up the desentified

20nes of Sub-Sahanan Africa for North

20nes of Sub-Sahanan Africa for North

Aprica And Eunope between 1997 and 2020.

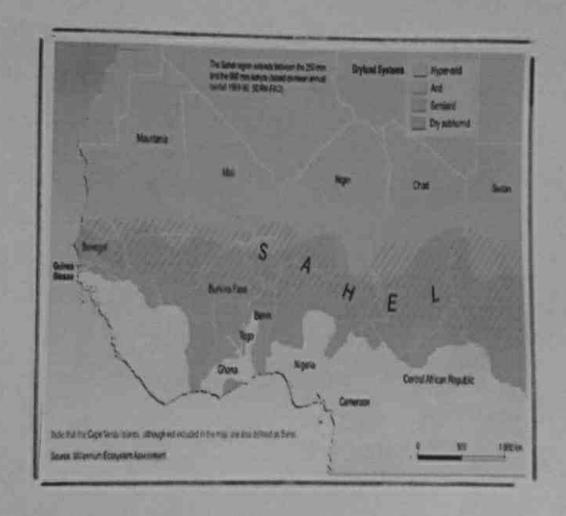
Aprica And Eunope between 1997 and 2020.

Aprica South-America is another appected

South-America is another appected

area by desentification, as 25% of the land

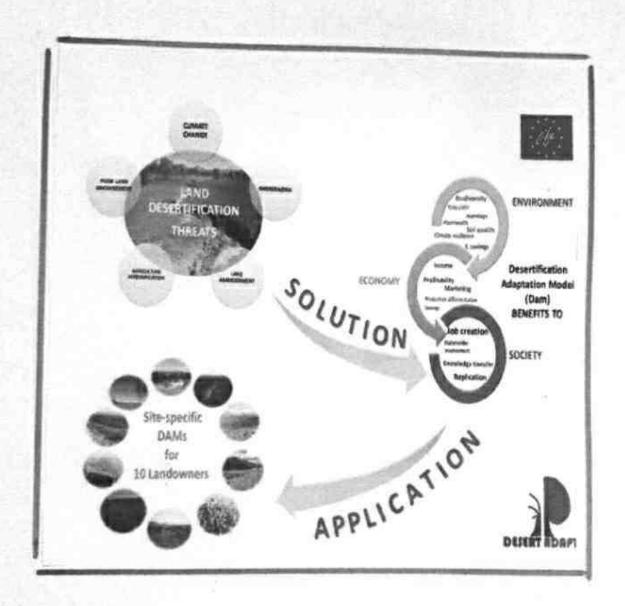
area by desentification, as 25% of the land



SAHEL

The sahel is the semi-anid transition region between the sahara desert to the north and between the sahara desert to the north and wetter regions of equatorial Africa to the wetter regions of equatorial Africa to the south. It extends from the Atlantic in the south. It extends from the east It has west to the Indian Ocean in the east It has west to the Indian Ocean in the east It has high variability of mainfall, and the land Consition of stablized ancienct sand seas. It is one of the poonest and most environmentally one of the poonest and most environmentally degraded areas on earth.

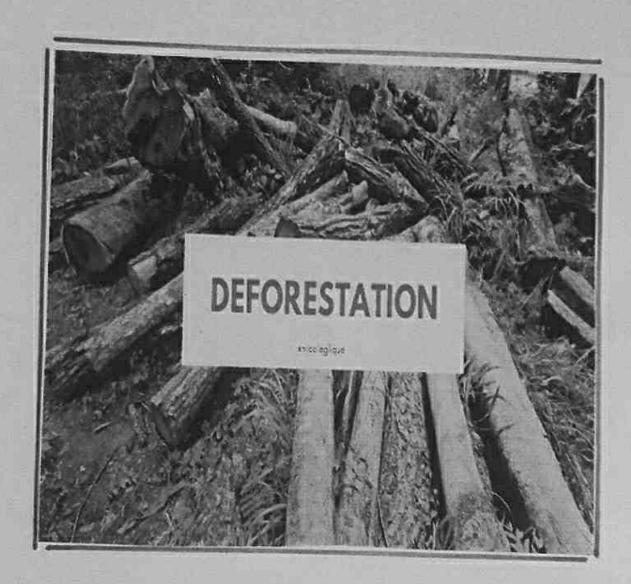
The drying of the Sahel in the late 20th century caused widespread famine that attracted world-wide attention, including that attracted world-wide attention, including the united Nations Conference on Desertitive the united Nations Conference on Desertitive the united Nations Conference on Desertitive the united Nations in Nairobi, Kenya in 1977, fication [UNCOD) in Nairobi, Kenya in 1977, the 1993 Convention to combat Desertitive ation, the 1993 Convention to combat Desertitive and the 2006 International year of the Desert and the 2006 International year of the Desertitive ation, and the Millennium Ecosystem Desertitive ation, and the Millennium Ecosystem



Mix of Couses

According to a necent nepont from the sate-Biodivensity and Ecosystem Senvices (IPBES). " land degradation is almost always the nesult Ob multiple interacting causes." The direct causes of desentification can be broadly divided between those nelating to how the land ison ign't - managed and those relating to the climate. There are also many underlying cause as well, the IPBES report notes, including " economic, demographic, technological, institutional and cultural drivers.

Limiting global warming is therefore one of the Key ways to help put a break on desertification in future. Stopping desentification be-tione its stants nequines measures to protect against soil emosion, to prievent vegetation 1088, to prievent overgrazing on land mismonogement. However, there is also a fairness issue it the land usens upstream atte paying for the new thees and those downstrieam are neceiving the benefits at no CO81.



Defonestion

Defonestation is the Permanent removal of thees to make moom for something besides fortest. This can include cleaning the land for agriculture on grazing, on using the timben for fuel, construction on manufacturing.

Forme 8 to cover mone than 30%. Ob the Earth's land sumface, according to the World Wildlife bund. These forested areas can provide food, medicine and buel for more than a billion people. Monldwide, honests provide 13.4 million people with jobs in the bonest sector, and another 41 million people have jobs nelated to fonests.

In North America, about half the forests in the eastern part of the continent we me cut down for timber and farming between the 16009 and late 1800s, according to National Breo-

Today, most defonestion is happening in graphic. the tropics. A 2017 Hepont by scientists at the university of Manyland showed that the tropics lost about 61,000 square miles (158,000 square Kilometers) of forest in 2017 - an arrea the size

of Bangladesh.

Effect

thom forests can be found in the thopics to high-latitude oneas. They are home to 80% of tene nestrial biodivensity, containing a wide annay of thees, plants, animals and michobes, according to the World Bank, an international binancial institution. Some places are especially diversethe tropical forests of New Guinea, for example, contain more than 61. of the World's species of plants and animals.

Foresta Provide more than a home for a divense collection of living things; they are also an important nessounce for many around the would. In countnies like uganda, people nely on thees for finewood, timber and charcoal. Over the past 25 years, ugana has lost 63-1. of its

ponest coven; Reutens neponted.

The UN'S 2018 state of the World's Forest report found that over half the global population nealies on forcested watansheds for their drinking water as well as as water used for agniculture and industry. Deforestation not only nemoves vegetation that is important for nems. ving canbon dioxide from the aim, but the act of cleaning the forest also produces greenhouse gas emissions. The food and agriculture of the united Nation Says that deforestation is the Second-leading cause of climate change [The first is the busing of fossil fuels.)



Reason fonests are destroyed:

The world Bank estimates that about 3.9 million square miles (10 million square Km) of forest have been lost since the beginning of the 20th Centuny. In the past 25 years, forest shrionk by 502,000 Square miles (1.3 million square Km) an area bigger than the size of south Aprica. In 2018. The Guardian reported that every second, a chunk of forest equivalent to the size of a socces

The Union of concerned scientists

[UCS] Reports that just for commodities are nesponsible bon tropical debonestation: beef, Soy, palm oil and wood products. UCS estimates than an atten the size of switzenland [14, 800 sq. water miles, of 38,300 square Km) is lost to

debonestation every year. Natural fines in tropical forests tend to be make but intense. As of August 2019, mone than 80,000 fines buttned in the Amazon, an inchease of almost 80% from 2018, National Greogrophic neported Many fortests are cleaned to
make way for palm on plantations palm oil is the most commonly produced vegetable oil and is found in half of all supermanket Products. 118 cheap and verigatile and can be added to both food and pensonal Phoducts like lipsticks and Shampoo.



Defonestion Solution

Developing alternatives to defonestation can help decrease the need for thee cleaning. For example, decrease the need for the desire to expand the amount of land used for the desire to expand the amount of land used for agriculture is an attractive neason to defore standard But it people adopted sustainable at an area. But it people adopted sustainable farming practices on employed new farming technologies and crops, the need for more land minologies and crops.

forests can also be restored, through replanting trees in cleaned areas on simply allowing the forest ecosystem to regenerate allowing the forest ecosystem to regenerate over time. The goal of restoration is to return over time. The goal of restoration is to return over time. The goal of restoration is to return over time. The forest to its original state, before it was in the forest to its original state, before it was in the forest to its original state, before it was in the forest or deared area is reforested, the Cleaned, according to the U.S. Forest Service. Cleaned, according to the U.S. Forest Service.

Evenyone can do their part to curb deformestation. We can buy Centified Wood Products, go paperlless whenever possible, limit our Consumption of products that use palm oil and plant a tree when possible.



CONCLUSION

It was a wonderful learning experience for me while working on this project. This Project has developed my thinking skills nelated the the topics. This Project gave me neal insight into the Environment Science World.

We the citizen only can blame our envisionment that we have less nesources and out government. when out envisionment get polluted. But after my gurvey, I get to know that our government has taken many major steps to protect our environment. But we, the citizen ob our Country does not follow any of them which is the Only Heason of the degradation of out envisionment.

& enjoyed each and every bit work & had but into this project.

Thank you

BIBLOGRAPHY

To Complete this prioject, & needs to know many things otherwise my project won't get Completed. 50, at last & want to mentioned all the sites which I had used to complete this

Following books are used to have an idea about "(nvironment science" statements:

Environmental Studies (our Knu 1st sem.) by Somnath Kundu & Biplab Bandyopadhyay.

followings links have been used in the comple-

tion of this file:https://www.omicsonline.ong

htlps://www.livescience.com HIPS: 11 WWW. cambon brief. ong

https://en-wikipedia.ong

https://www.google.com

Acknowledgement

In the accomplishment of this project successbully, many people have best owned upon me their blessings and the heart pledged suppott, this time I am utilizing to thank all the People who have been concentred with this pro-

Primarily 1 would thank God for being able to complete this project with success. Then I would like to thank my teacher Debdyuti Sengupta Ob BIDHAN CHANDRA, COLLEGE, Agangol, whose valuable guidance has been the ones that helped me batch this project and make it full PHOOD Success. Hen suggestions and hen instructions have sonved as the major contributor to-

worlds the completion of the project.

Then I would like to thank my partents and briends who have helped me with their voluable guggestions and guidance has been very helpful in various phases of the completion of the project.

(ast but mot the least 1 would like to thank my classmates who have helped me a

lot.

Project Report of Geography Department

BIDHAN CHANDRA COLLEGE

B.Sc. Hons 4th Sem

Topiece - Ague - Bowed Industries In India
Name - Akash Marindol
Reg. no - KNURE & 18103000465
Rall. no - 1031803122018004
Subject mame - Economic and Social geography.

-: CONTENT :-

= Subject	Poge no.
Controduction	01
Objective	
Imposidance of Agno-based industries	02
Types of Agno-Based undustry	03
Perstèle Industry	03-08
(i) @ Cotton Textiles	03-05
(ii) Jude Mextiles	0.6
(11) woallen Pextiles	07-08
Sugar Industry	08-10
Leather Gordusday	11 - 12
Pea Industry	13-14
Conclusion	15

Agro-Based - Industry -- In

Individuation: Industry one part of the second activity.

Second activitys converds made maderial into products of more Value to People. Industries refer to economic admities encound with the Production of goods, entraction of services and Pravision.

Agro based Industries use Plants and animal based Products as their raw modericules, Emanple food processing vogetable ail, cotton itextile. dairy graduits and bother industries.

Agriculture and industry are integral components of the development process due to their mudal relationship as agriculture provides impuls to the undustries and output afthe undusdry is used imagriculture to expand production. There are many industries are depand on agriculture production. Agro based undustry mey be classifed too category

- (1) food processing undustries.
- (11) Nan-food Processing andustries.

Objectives ;-

- (1) To soludy the scenario of agro based undustries.
- (11) To identify the impossioner of agree based industries.
- (11) To undersdand the challenges of agree based undertries.
- (M) To find out the strategy for agro based industries.

Importance of Agro-Based Industries:

- (i) Agriculture seator is the minday of Indian ecomormy.
- (11) Todal production of agriculture sector is US \$ 366.92 billion. Indian is and larger producer of agriculture product.
- (111) Agriculture employs 45% of the warking population.
- (1r) In some Pards of Asia and Africa, over 80% of the labour force is engaged in agriculture.
- (MWithout agriculture there could be no cities universities factories an afficiers.

JAPS Of Agno-Based Industry:

The agro-based Industry undudes

industries related to dextile, sugar, paper and regetable oil. These undustries use agriculture products as their row medacials. Poetile elindustry is the largest industry in the organized sector.

It comprises of:

- (1) Coutlan textile

 - (11) wollen textile
 - (iv) Synthetic Textile
 - () Jude Tentiles Industries.

Textile Gordustry: The desitiles industry plays production Propence in the Indian economy. It is the amby industry tabich is nelfreliand from raw maderial to the highest rathe added products, riz.

(A) Cotton Textiles: -

Cattom accounts for a major partises of the todal fabric producted. The first successful cattomicative mill was set up at mumbai by pursienteness.

breographical Disdribution:

- Mumbai: (1) Location of part facilidated impart of copidal goods, chemicals etc.
- (11) Mumbou got progressively well commeded through rail and road links with eather growing areas hujust and maharashtra in the interior.
- Moharashtra: rahith Mumbai as the foeal point, the industry has to Shalapur, Kalhapur, Rame, Soughi and Nagpur.
 - West Bengal: Kalkota, Howsroby Sarampure, murehidabad and Saikia.

Suitable Condition for Catton Textale:

Cottom is soft pure callulars fibre.

India is come of the logest producers of conton in the world. The ideal combidions for the production of conton we:

- (1) Climate: cottom grows well in warm and maist climate where summer is lay and where there is salirity in the 30il.
- (11) Temperature: Collon prown well in 24° . But catton burnes out high dempenature is injurious.
 - (m) Rainfall: 60-100 cm rainfall is essential for the.

(m) Sail: Lowing Sail mined with line and polash is good for Cotton. Cotton grows well in Black cotton said which is Sticky in nature and has water retentive capacity.

(v) Land: Plain lands ar gentle slope lands are good fatt cortian production. arainage is me cassary for the cultivation of cortian.

Poroblems of Catton Textiles andustry:

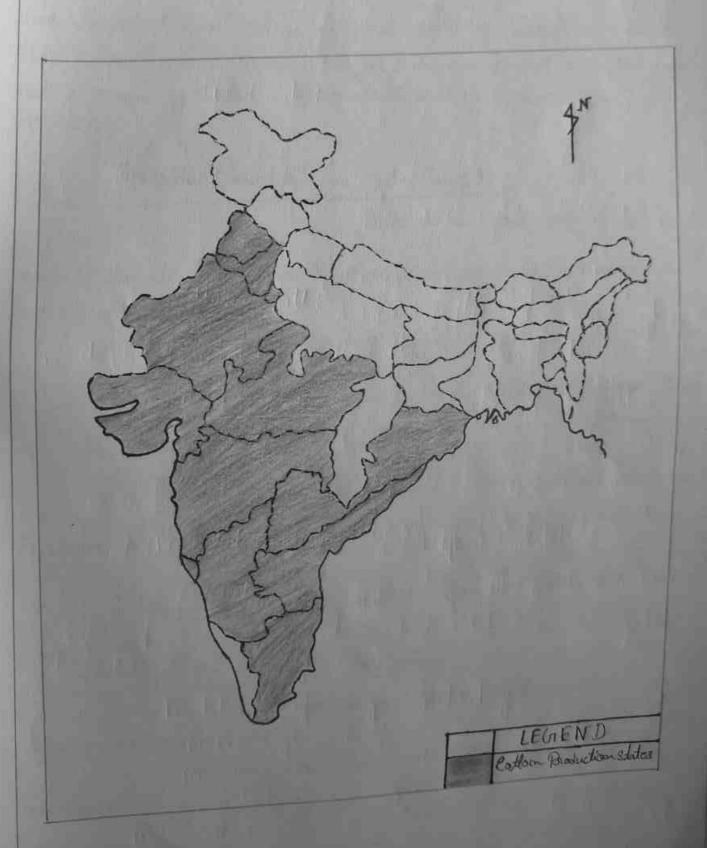
OThere is shootage of Now material, Particular of long Staple Catton.

(u) The cindustry faces constant threads of sickness and consequent closure, an account of management Problems.

(III) India has the lowest Percentage in the world of automatic loams to datal bromage.

(14) Indequacy of power and machinery is another. Problems of the cindustry.

Disdribution of Catton Production In India



(B) Jule Texdele: The first modern Jule mill ares set up at Pishra mean kulkata in 1855. It was Powenloomed in 1853 and inactuated both spinning and waring after independences this Sector made rapid progress as an impail ariented industry.
But a peculiar problem areas dute to the partition of the

Suitable Condition for Jule Portile:-

Jude is a eash europ of had and

maint climate. The climate condition for Jude Cultivation is

(1) Temperadure: 25e is ideal for Jude euthiration.

(11) Rainfall: 150cm to 200cm rainfall is essential for Jude Cultivation, maisdure in the axind is necessary.

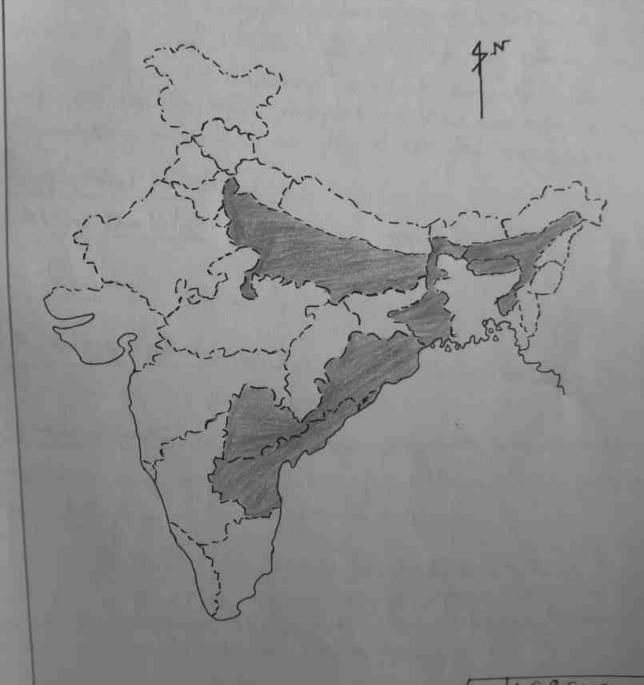
(111) Soil: New allurial our larry sail our river basin is ideal for Jule cultivation.

(17) Land: Plain land is ideal for Jule cultiration.

Poroblems of the Jude Industry:
(1) The undustry is facing stiff competition from modern pocking material. W. Nouly established factories and improved machines. (iii) India is not self sufficient in now imaterial.

(In) The mills and machinary in jule socian are

obsolded and need technology upgadation.



LEGIEND Jude Remoduction state

(e) woallon Pextéle;

The first woodlon dentile mill was sel up in 18-16 at kampur, because kampure was the principle depart for the British Indian Kanpur asas the Principle Indian army. But the industry did mot flourish because of a short winder and long summer in Indian leading to an integrate demand, Also, the terdiles produced were at poor quality, After undependence, there was rapid development of the undustry mainly as an import arrented undustry.

Geographical Distribution:


- Uttar Pradesh: Kompur, Agra, Misnzapur.
- Progasthan: Jaipur, Jodhpur, Bikanen.
- Madhya Poradesh: Bracilian-bruijareit Jammagar, Ahonede-bad
- Maharashdree: Mumbai Kamatala Bengaluru Jammu and Kashmir The state is a large producer of hundroom wooden goods and menufacturing is centred around simagar.

Suidable Condition for wealten Textile: Thermal Confirt is the condition of the and is assessed by subjective evaluation.

(1) Climate: The chimale is determined by our bient demperature, caind speed, relative humidity and salar radiction.

Disdribution of exal Industries In India





- (i) Merimo wood is typically 3-5 inches in longth and is very fine. The finest and most valuable wood comes from marinalog Jets.
- (iii) wood is also separeited winto gredes bassed on the measure-ment of the wood's diameter in microms and also its

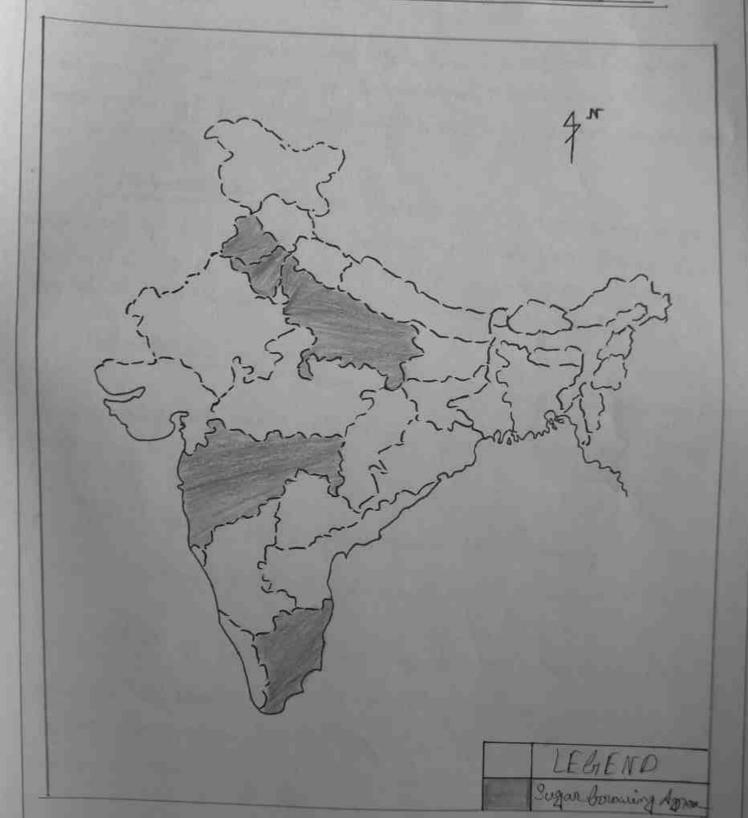
- Problems of woollen Texilile Industry.

 (i) The size of the mills is small and productionity
- (ii) Obsalate technology ús still ûn use.
- (iii) There is stiff competition from tarrywooland synthetie farm wool men items.

Sugar Industry: - Sugar production is known in India Since acient dimes, but modarn sugar undustry in the country developed in first decade of the twentieth century. Indiansugar industry is the second largest agree based undustry in India.

After the cotton textile undustry, the sugar endus try is the most important agro-based industry in the India. It Provides semployment to about 0.5 millian skilled and unskilled workers constituting about 7.5% of the nural Population and about 45 million Dugar come formars.

Disdribution of Sugar browning In Ondia



la Engraphical Destribution:

Vitra Pradash: The largest concentration is in the upper bounga- yamuma Doab Robilkbound areas which together Produce about Topareent of Sugareome Produced in this state. in the sountry. The solde froms the ease of sugareance production

Maharashtra: Though Maharashtra is the second largest Poroducer of Sugarcane in India, this State lays for behind U.P with respect to area and the Production accounting only for about 13 per can't of the Production of the country.

Karnataka: Karnataka is the 3rd largast sugarcomo proelucing state of India. Manalya, prysure, Bijupur are important

Tamil Nadu; 80% of the production comes froms south Asseart Amberdkan, Daten, Missuchisapali and caimbatare district.

Bihar: Bihar às main sugaremme producing avens Comparise a Continuating of the main Sugar Course Parotacing beld of V.P. champanan, bioja, Salam, Muzaffarpur, Donthangs and Patha are the main producing disdriets.

Suitable Condition for Jugar Industry:

The suppresone productivity and Juice quality are

Profoundly influenced by weather Conditions Pervailing during the rarious erop-growth Sub-Periods.

(i) Climate: A fairy dry, Surrory and Gol, but Prost free Season for repinsing and honoresting-maisture Percentage drops stedly throught the life of the sugarcame plant, from 83% in very young come to 71% mature come.

(11) Rainifall: A total rainfall between you and 1500mm is adequate provided the distribution is right.

(iii) Temperature: bisnowth is closely related to temperature of element temperature for sprawling of stem cultings is 32° to 38°C

(IV) Relative Humidity: High humidity farours orgoid come clongation during grand growth passed. A moderate value of 45-65%. Coupled with limited water supply is fabourable the ripening phase.

Peroblems of Sugar Industry:
(i) The high costs of Production are due to.

(ii) (b) Unecomornie modure of Production (b) Short arusting season.

(iii) Small, une conomie une's with obsalate technology are

(111) The Indian Sugareone has low suchase content and gives

Disdribution of leather Industry In India



Leather Industries

Leather Industry :-Indian Lether Industry has developed to a large extent and is the second largest producer next to chima. Indian ledner industry occupies a promimont of its massive. Patential for employment, grocoth and exparts. Today this industry well marided recognition in international markets beside occupying a prominent place among the top seven Janeign exchange earns of the country.

Gregraphical Distribution:

Tamil Nadu: Chennai, Ambur, Varaizambadi, Ranipel, Dindigul.

West Bengal: Kalkeda.

Harizana:
Ambala, brurgan, Panchkula.

Size of the Industry

Indian Leather industry dalay capacity to Produce 1776 million Paiss, IR millian Paiss of the uppor mon teather foodware 960 mallian Pairs of non-leather food wear's which undudes shoes made of rubban, moulded pre and other material.

Pencentage in world market: Currently is one among the top 8 industries for expant merence generation in India, holding 10% of the global raw meterial, and 2% of the global thrade.

Latest Developments:

School at 410 million. Foodware and their components account for about 25.1. of undia datal leather Products expents. There two market outso affect for expends of saddler and horness.

drade sector as a focus seator in view of its increense potential for expart growth and generation of employment generation.

(III) I Transian is come of the best destinations in the world for investing in the cleather industry. Indicates a huge population of cattle and buffals and the worlds good and theep Population.

(17) India ciothe world's second largest Produced of footware, its Production estimated over formillian pairs
Per annum. At about US 300 millian per year.

(v) The broids in also making affords to implement ranious special focus intiative under the forigin trade policy for the growth of leuther sector.

Jea Industry: Nea is an aromatic berege commonly prepared by Pouring hot as bailling waters over cured leaves of the commellia Sinensis an evergreen strub marke to East Asia. Tea cultivation in India first started in the middle of the 19th century in Davieding Assam and the Nilginies.

Creographical Distribution:

Assam: The most prominent coming the dea growing areas in India is Assam. A produces the most farmous Assam dea bround. Assum region holds the unique distinction of being the largest dea producing area in the world.

Sea Shore in Karala. Tea gardons in the auganad. Wilgini occupy an area of 55 square km.

Danjeeling:

Amother must cimportant region among the tea

Arocaing areas in India as Danjeeling. Danjeeling produces dea which
has a distinctive taste and arona.

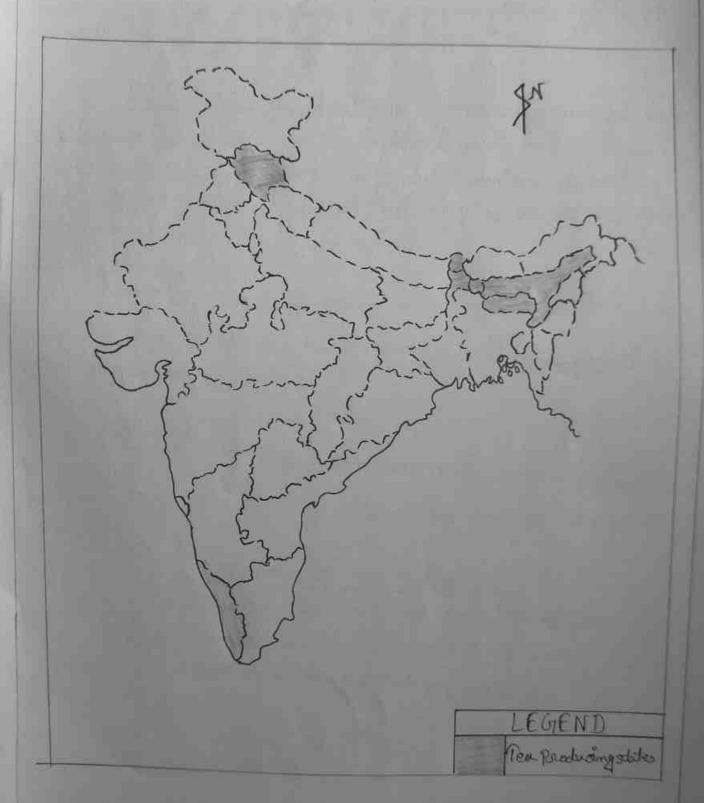
Sikkim:

The Temi New Gasden is the confy dea gurden in the month-eastern Indian south of Sikkim.

Nilgini:

The Nilgini have a distinctive Place in the tea undustry map of India. An area around for squam have.

Disdribution of Tea producting In India



Suitable Conditions for Toa Industry:

(i) climate: climatically sea belongs to the monsoon lands achere high temperatures, long growing season and heavy rainfall help the gurowth of tea plants.

(ii) Relief: Almost all the commercially managed Lea Plandatiums are located in the highland and an hill slopes where the natural drainage is good. Mountain slopes have been adopted for Lea gradens all area the Lea regions of the momsoum lands.

(iii) Sails:
New is grown in rariety of sails. The best how ever is a light frieble lower with prous subsail which permits a free percolation of water.

(Mea Caltiration and Processing are labourundrsine dasks. The work of field all the year nound on tea esdodes.

Poroblems of Nea Industry:

(i) Decline in tea Price how seem a steady over the years. Wering aside the natives, most of the coarkers in the tea garden in Assum and Bengal one the lotter Part of the 19th century.

(iii) The problem of storage.

(17) Vonfarounable domatic conditions for dear ploutation awing to severly our very heavy rainfall have body affected the tea undustry.

CONCLUSION

- If runal development has to goin strengthen economic and social life of the runal. Comprising small and marginal process lund less labouress, tenants and other weaker sections must be improved through Providing them with subsidary occuptions.
- The agro based industry offer a aside and reliable field of Promotimal occupation, direction in rilloges and broadening the base of economic operation through supplementary occupations.
- "dea, but like all other business. To make more profids, you should Plant your undustry at a good location, choose to make products which can get sold easily and dry to live personers which one very much skilled and educated.

Project Report of Geography Department BIDHAN CHANDRA COLLEGE B. Se. Homs 4th sem

Topice - Dualism in breography.

-Name - Akash Momdal

Reg. no- KNUREG 18103000465

Rall no - 1031803122018004

Subject name-breagraphical thought

Dualism and Dichatomies

Indroduction 32

Greographers throughout the history of geography have been Compromoded with the methodological Prablem of dualism and dicholomy In the delimentation of the space of bleography, and the methodology to be adopted for its study, there have existed and still exist "aignificant dichatomies like systematic versus regional geography, Physical vaesus human geography, and deterministic varsus Possibilistic geography. Dualism is however, not peculiar to geography it is shared by all sister disciplines, though in ranging degrees. Durring the Pariod of Prichesdary of geography, an obsuce and vague dualism can be found in the writings of the burek, Roman and Arab geographers. Harodotus laid emphasis an the Geneek, Roman and an the desaripition of the then mayor dribes and nationals and thair Physical surroundings, strubo concentrated an regional description, while Pitalemy stressed on mathematical geography. Hippo enades, Anistotle, Xerophone, Anyabhatla, AI-Masudi and Ibon-Khaldun attempted to underposed the influence of Physical emissonment on the life-Style of various Peoples.

Dualistic thinking in geography became more conspicuous during the post- renaissance pariod in Europe. Since then fleography seems to have been Paible into a number of mutually exclusive branches. These dichotomies on branching of the subject box quide legical. In this chapter, aborist appraisal of the more important dichatomies has been given. Though me is dichotomies appear an the scene with passage of dime, some of the most prominent of them one as under:

Dualistom and dichotomies in geography;

- I bremaral creography versus regional eleography.
- 2. Physical treography vousus Human treography.
- 3. Historical Geography various contemporary brography.
- 4. Study of Formal sides versus study of Functional locations.
- eg, geomosphalogy, climatalogy, hydrology, agriculture, land use and Population geography.

General brography various Regional brography:

The issue of general geography various regional geography was most Probably naised by Baronhard varien, Known as varienius, in the 17th century. This period is after ten med as the classical period of the modern geographical thought, varenius secognized the two main division of geography - general or universal and special or particular. This branching of the subject is known as general geography versus Pardicular geography. Systematic geography deals with one on a few aspeels of the human environment on the human population and 3 dudy their varying performance in the world are over a predefined It exas believed to be the mobiles of ends of scientific enquing in the inteal development of geography. Ornadually, all studies of a generalistic nature acquired the adatus of systematic geography, while the special on particular studies were described as orgional geography. Regional geography, an the other hand, has not moved out of the ambit of particular studies. Regional geography in the traditional sense speks to brieng together im an areal setting various matters which are breated separately in topical geography. Regional geography is the study of the geography of segional Regional geography is after distinguished by its interest in a a specific siduation and posticular locality "and has been hailed as " the restricted to Physical geography which could be understood through nestricted to Physical geography which could be understood through nestricted lews. On the Contrary, special geography are parametricly intended matural lews. On the Contrary, special geography are parametricly intended

as a description of individual countries and could regions. It was difficult whose whose laws in special geography where human beings are involved whose whose laws in special geography where human beings are involved whose whose behaviour is always unpredictable. Special geography, merartheless, helpol. helped in the formulation of hypothesis and shoutured videas. After Vareneus, the leading branon scholar- Alexander vom Humbelt The spelt out the difference between systematic and regional geography. Humboldt dirided the subject matter of geography into wanography. and geography. Unamography, according to him, is the desariptive astronomy, while geography deals with the interrelationship of Phenomena that exist together in an area. He believed in inductive method and emphasized the impositance of empisical method of se-Search. In his indreductory chapter to knowns, while categorically stressing the value of generalization in science, Humbaldt-arrêtes. The most impartant aim of all physical sciences is this, to recognize unity in dirersity - to grasp natures essence under the cover of ordered appear nances ... the purpose of this untroductory chapter us to undicate the manmen in which all phenomena and renewgies are revealed one entity. Carl Ritter - a contemporary of Humbalt-ares a tateologist. He stressed the need for a soludy of natural phenomena as a whole, as in parts'. In Ovider to comprehend the "inherent plan". Although he was convinced that there were lows, he was in can hurry to establish them. He concerred geography as an empirical science rather than one based on deduction from rational Principles on a Priorie theory. He emphasized the fact that there is a caharenee in the special ownergement of tarroctrial phenomena Asseal Phenomener are so internelated as to give viese to the uniquen 35 of the areas as undividual unoils. In brief, according to Ritter, geography was concerned with objects on the earth as they exist together in a narea. He soludied areas synthetically, i.e., can their totality, He believed in the contra-Lity of viegional geography. He felt that geography must vise about a mare description of a multidude of fuels about a Particular Phenomenon. The goal of geography should be according to pittar," ... to get away from mene description to the low of the thing described; to reach not a mare enumeration of facts and figures, but the connection of place with place and the Jaws which bind together local and general phenomena of the earth's surface".

Ritter's videas on the cuhaleness' of things were in accordance with the artitings of W.F. Hegel (1770-1831), whose allitudes amounted to an to See all things in brod. The scientific stance of Ritter was teleological the did not regard the stape of continents as accidental but rother as determined by brod so that their form and location enabled them to Play the rate designed by brod in the development of man. "My system builds an facts, not an philosophical arguments", he said in a letter The collection of facts was not an end un itself, the systematication and comparison of data, region by region, evold lead to a recognition of unity apparent dirensity. The plans of bod, which give purpose and meaning, could only be discovered by daking into account all facts and relationships in the world as objectively as possible.

In the light of the scholarly attempts of thembold and Ritter, the scientific arganization of knowledge complets itself in stages: first an accurate and detailed inventory of all fails about a single aspect is prepared, and secondly, these feets are integrated with a chevent and intentigible body of knowledge where fails about some particular system and are use bounded under a number of laws "which express a genetic relation-

Ship. To quale Humboldt:

Im proportion as lows admit of more general application as sciences mutually ensich each other, and by their extension become commoiled together in more numerous and more untimate relations, the development of general truths may be given with conciseness devoid of superficiality. On being first examined, all phenomenu appeared to be isolated and it is only by the result of multiplicity of observations, combined with reasons, that we are able to trace the mutual relations existing between them.

The above lines from Humbald wored the essential character of post-

The above times from Humbald wored the essential character of postnenaissance view of geography. Humbald and pitter were inspired by an
oversiding concarn for the universal for the then contemporary science.
The contemporary science in astronomy and physical sciences circs
characterized by the proliferation of universally applicable lows.
Characterized by the proliferation of universally applicable lows.
Beography could not remain immune to the Prevailing Lendencies.
Thus Humbald was scriously engaged in the development of

Hetematie physical geography, while Ritler, to a consistenable extent, was a negligible of geography who gave weight to man as an impossibility with ment of

ment of the physical surroundings.

After and Ritter, Ferdimend von Richthofen defined geography In his Openion, the purpose of geography was to focus attention on the diverse Phenomena that occur in interrelationship on the surface of the courth. The methodology he suggested for the study of geography was that elements of physical setting of a region be discussed and then the adjusment of man in that setting be examined. Richthofen also emphasized the point that regional, geography must be descriptive to highlight the salient features of a region. General geography, he left, deals with the spotial disdribution of cindividual phenomenon in the world.

breography after Humboldt, Ritter and Richthofen in Europe and America was dominated by Friedrich Rotzel (1844-1904). Before Rotzel, the foundation of systematic geography was laid by Humboldt and that of negicenal geography by Ritter. In his centhropological studies, he liked to proceed with a Priori hypothesis and laws and applied them to specific cases. He applied Dousin's concept to human societies. This emalogy suggested their groups of human beings must struggle to swrive in Particular consistenaments as much as Plant and amemal organisms to. This marked adepositure from the intergrative marphological apparouch of Humbold. After Prated, Alfred Hettmen- a leading branen Scholarclaimed that geography is an idiographic mather than momothetic. Science. He considered man as an integral part of nature of anourea. His approuch was however, deductive giving more importance to elements of physical commonment. The conductive method and empisical research got sienived in France. Vidal de Lablache discarded the Ratzelin deductive apprach and extensively employed specific solutions for drawing cornelusions of a general modure. ratich anode the understanding of Particular and unique attributes the most charished goal of grognaphical sonquery.

ridal de Lablache, un his works, allempled a harmaniais blending of Physical and human felwes and tried yestes is of pays. According to vidal, man and malure are inseparable, and ut is mil Possible to distinguish the empluence of moun on malure from that of malure on man. The two cinfluences fuse. The study of such region, each ame of which is unique, should see fuse. The study of such region, each ame of which is unique, should

Fore>6 be the task of a geographer. He, therefore, argued for siegional geography and against systematic geography as the case of the disapline. Vidal's method, which was local in the sense of being somewhat isolated from the world around them and I would un the sense of being somewhat isolated from the world around them and dominated by an agricultural way of life. These circumstances foroused development of local rolation in architecture, agricultural practices and a General way of life: the communities lived in such close association with rature that they might be self-sufficient in majority of goods. vidal advised Desprophers to earry out research in folk museums and collections and to investigate agricultural equipment which had been used win the past in ander to study the undividuality of development of a negion. Vidal's work, despite the breakdown of the self sufficient regional economy, has been and still is a great conspiration to a retal tradition in Jeography, that of the regional monograph. Owing to these fudaes, vietal argued for negional greography as the cone of the discipline of geography. To quade lablache: Human Societies like those of plants and animal would are composed afaiffer ent elements subject to the influence of en envisonment. Some societies have long been part of the envisonment, but others one in process of farmation, Continuing to recouit numbers and to be modified day by day. As is clear from the above, vidal advocated the primeiple of terrestrial whole'. He believed that the earth and its inhabitants shand in the closer seciposed selations, and one connot by touly presented in all its relationships without the other. Another French geographer Redus, while giving a precise Pieture of world societies, asserted that man is not the product of this emissonment but an simpositant component of it. I Man may modify his swelling places to suit his own purpose, he may overcome". The lader Part of the 19th century and the middle of the 20th specific knowledge with very little as one concern for integrative orverviews" severalling the generic stelationship of universal orderance. Undoubtedly, this Phase rensiched the subject but it also sieveded the cinhenent accommess of the geographical methodology for the specific the individual aspeil to a level at which congnition of the general features the emerge possible. Admittally, it did mot always succeed in stellering itself becomes possible. Admittally, it did mot always succeed in stellering itself becomes the Associates of specialized knowledge in its seasch for laws and from the Associates of specialized knowledge in its seasch for laws and generic concepts. and the Particular, and its failure to rise above mene description of

The Post-second could own pariod is characterized by quaritibire resolution emargence of a location theory which seeks for new order in the distri-builtion of phenomena in space in their interlinkages. The foregoing description gives a hisdorical background of the Licholomies of Systematic or general versus special or regional geography. The approach es adopted by the scholars of sydematic and regional geograpy are described At solved at the outset, systematic geography deals with the universal haveunder. laws and generic and make use of generic concepts, whereas is essentially analytical and deals with unique situations and their poeuliavities. Far, example, if we take the patterns of disdribution of temperature, sainfull, regulation, mimerals, corops and population, and examine them at the world level or condimentarise, it would be a ease of systematic geography. To illustraite this Paints Fingure 3.1 has been platted. In this figure, the nows show the approach of Study of sydemotic geography, and columns show the apparach of solidy of negional geography, i.e., if we soundy the type of soils in various continents it is an example of systematic geography, while if we take a particular continent on a negion of it and superimpose all the Physical and socioeconomic variables, it would highlight the peculiarities of that regional. This
synthetic Picture, nevealing the special feadures of the regionalies a case of vegional geography. Figure 9.4 further vieroals various branches of the subject. As these branches of general geography are also combined unto nogional geography, it can be seen that there are the two main aspects of the subject. The figure clearly shows how the combinations of Phenomena and poids of the earth's surface can give regional an Jeneral Jeography.

	CONT	EMPORA	RA GEOG	MARPH'X SPE	CTAL GIEC	GRN HEA	*8
	1	2	3	4	5	18	7
General	Nosith America	South	Europe	Africa	Asia	Mustralia	Am-
Landforms							
climate							
Soils							
Plands							
Arriemeds							
Economie							
Social							
AUsban							
B. Feitlelment							
Copulation							
D							
Polidical_							
votes.d=J	noned men	o bromeho	s grocaen	ng hene			
1		special (negional) acomore	a of the	livea	
		Henenal geo-siegio	geography mal varied	af population through	ion which	l lomsiden: U	s úls
ne dichalomy	al siden	ratic vensu	is stegiona	T dendroupy	g Seemd	to bequite	Logica
the openion In fact, i	jeognapky.	has been c	refuned by	y differen	1 geogra	phons diffe	rently
. In fact, i	ns sange	, from la	ndscorpes,	Places, S	pace, le	eatean, me	in-mid
nation in	wm-earth	System, -	human c	ealogy and Surface In	d anoal	differentia	diono
se defination on another on someladed of	phenomen	iala most	only in.	its combin	nation a	l motion l	
sassorphy is	anule vo		U			The state of	tremee;

breogsworty is multi

It a time when regional descriptional vis in back water, it may be concerned to concein general geography, compage regional geography and full descriptions regional geography as those quite separate branches. Compage geography will not include the moment which are simply characteristic of a place unless they show some logical arrangement in space and commedians with other important phenomen. The term compage was introduced to geography by & Derwont whillessy (1956) and an attempt to give greater precision to several aspects of regional geography. The central videa of compage is that all the features of the physical, bistic and societal environments are furnellowally associated with the human occupancy of the earth.

More stross on regional geography is also not correct because no templaces no two groups of people are exactly alike in any place at any point of time. In the words of Beary, "the regional and general geography are not different apparates, but are just the two extremes of a continuum, which he likents to a three dimessional matrix—the earth, social and geometrical. All material abjects and Phenomena which exist is the real world and have been absenced by as have two entities—individual or the posteular and the general or the universal. They have Porticular characteristies eshich are peculiar to them and make them unique; they type and one, therefore, universal in nature.

A is therefore, important mode that the general characteristics exist in, and one seen through, the particular and the individual characteristics and one not independent of them. The general becomes true in the particular and the particular becomes true in the particular and the particular becomes true in the general.

To quade V.A. Amucham, the soviet scholar:

One ain trace definite eyoles in the history of would science paired when general absorbs the Puriticular and succeeded by those during which the puriticular destroys the general and a single science disinitegrals into an endless number of brunches. This letter differentiation leads to a good extensions of knowledge but results in less of indergrative over-views of science which show that the whole in Assales them the sum of the pands. Contemporary geography is a victim of such a Phase of differentiation.

Thus, the dichalomy of systematic and ariginal therefore falls, as they do not appose but supposed each other in the final analysis, of the Subject matter of geography.

Physical breography varsus Human breography:

As segands dichalomy of physical geography ressus human beography, the bracks were Probably the first who studed this branching of the disciplime. He eatacus guve more weight to Physical geography, colice Herodolus and other comphasized the human aspect. Dualism of physical varsus human geography is still a characteristic of the disciplime. Some writers have regarded it as resential for the Justification of the sole of peoperphy. In studies of modural Phenomena, imeluding elimodology, mideosology, hydrology, oceanology, geology and landforms, it is possible to use the methods of modural science and to draw condusions with a large measure of scientific Precision. Our generalization about human groups must be limited in time and space, and must relate do statements of probability another than containty.

Venerious, whose breognosphia brenenalis was Published in Amsterdom in 1650, was one of the first scholors to suggest these essential differences in characteristies of Physical and human geognosphy. Humboldt who is considered as the last of the great phymoths, was primarily interested in physical geography. Under these aircumstances, mare sometrille Published physical breognosphy in 1848. The desem 'geomesphalogy' was evened by Albrecht Penckthe bresamen geographer — who was a geologist by training. In all these solutions, man was ingressed. It was during the Period that Davis put farward the videa of the marmal eyele of encision. Ratzel and semple also gave greater importance to Physical envisionment which determines the lifestyle of People. Semple asserted that "man is the Product of earth surface".

Hunglingdom, while assisting about the masset of civilizations, has opined that the shift in their certifies was due to the climate and weather conditions. Thomas Henout Hunder wrote Physioghaphy in 1877.

The soviet scientists also conceived grupsophy as the branch of science takich deals with geomerphology, pedalogy, hydrology and moleosology. The protagaineds of physical geography declared it as the only area in which geographers should contribute. In the opinion of evolutioning and East.

It is fulfile to assent that 'human' ar 'social' geography can be seen in denoms of faromal categories and universal principles and processes as our physical geography. This impules to it no cinferiosity.

Wigley has secently commented on the methodological dificulty of a numning in howness, as it were physical Jeography and social Jeography. In Physical geography law solutements are of impartance, but in human Jeography such socilements are winderent. It may thus be claimed that lows can be established in both human and physical geography. The neal dichodomy of Physical vensus human geography cannot be under-Stood unless some light is thrown on the hisdorical development of human geography. Rittzel were among the first who considered manas an agent who brings change in the landscape. He also argued that the scame physical fuctors do not always produce the same effects. In gargua-Thy, acording to Februse, "we deal with mem's wask, men's ealeulations, men's movements, the perpetual ebb and flow of humanity, man not the soil on the climate is even in the forefront". He ounlized the futility of Setting morn's northered Surrounding in opposition to his Social milieu land of negarding one dominating the other. Jean Brunhes prepared himself for the conceptual framcosik of human geography. Latter, Albert Demangeon was a strong fallower of vidulian tradition.

In America, Mark Jufferson brought the idea of "central places," the primete enty and the circlizing sails in the field of human and without peography. In the soviet Union, D.N. Amuchin followed the principle of ceromomic determinism".

The dichadormy of historial geography revisus comlomposary geography has also attracted the attention of historians, geographers and other Social scientists. Hisdorical geography deals with the geography of an area, region ar world as it had been in the past. For example, if we could assertain the asopping Portlans and settlement distribute and in India during the medieval period, it would be an aspect of historical geography. Sim. Ali attempted to construct the geography of ancient India in his monumental wark- The breignophy of Puranas. East has Constructed human Jeography of Europe at Several stages, while other historical geographers have dealt with topies, rather areas in the past. The number of books on historical geography is not as great as the number of books on Condemposiony goography but as historical geography embouses both general and regional warks, and invalve all the womeness disded, it is not a part of geography, in the sense social geography is a Part. Condemparary geography call become hisdorical geography geography are mutually exclusive and must logically exist as suppositing each other.

There are other points of ricors also regarding the nature and scope of historical geography. These may be listed briefly as under.

(i) The operation of geographical factor in Listary.

(ii) The evolution of cultural landscape.

(iii) The seconstruction of past gragnerphies.

(1) The study of geographical changes through time.

The Hasdanieal Fuelon in Breagrouphy:

In the second half of the 19th cerdury, historical geography are concerned as a bounch of geography arbich sould be concerned as the the indentical period of Phenomena in space in a particular period or with the geography of the past pariod, and the impliance of Jeographical factors on history. To some other it also means the control/effect/influence of the Physical envisionment on man's activity in the past or on history and historical events. This leads to determinism and possibilities and it suggests a view of causation by which it was thought that phenoma could best be understood by studying, listing and classifying the operation its ocen particular groups of factors and their effects, the operation its ocen particular groups of factors and their effects, technological determinisms thus dake their place side by side with Jeographical determinisms. This type of historical geography has, bowever, been criticized for setting out to clasify history, not geography. Thus, it muy be nothing more impressive than adding the missing envisonmental motivised to the work of historicans.

The changing cultural Landscape:

According to this point of view historical geography should be the study of the changing cuttural landscape. It was this apparbach which led to the secondstruction of the past cultural landscape in many of the Europen curdivies. One of the most appealing virtues of the approach to historical geography through the changing cultural landscape is its apparent exith the evalution of landscape feedures and thus help in laying the foundation of geography. It is more profitable to regard the landscape elements as a source of invaluable oridence for the reconstruction of past geographics nather than as the Phenomena calich are to be explained by historical sawdy. The distribution of settlements, howe types, field patterns can help in ascardaining the cuttural landscape of the Past.

The Reconstanction of Past Geographics:

The most corthodox view of historical geography is that it should be concerned with the seconstruction geographies of past time. These can unban geography, industrial geography, social geography and segional geography. The geographies of the post imfuet are of vital importance to the present geographies of the seconstruction of the geography of the past periods is necessary to establish a relationship between the past and the present distribution of Phenomena. The veconstruction of Past geography of a vegional ar country is, however, a difficult dask.

Geographical change Through Time:

breographers we essentially concerned with places and what they are like, whether in the past an the present. The geographical fuctors, both Physical and cultural, change in space and dime. Consequently, the character of a regional also changes. The study of those geographical changes through time should be the main concern of a geographer. As solded above, historical geography and contemporary geography are one and the same. The present geography will become historical geography in due course of time. Thus, Markinder wrate that historical geography is the study of chistorical present: "The geographer has to try and to put himself back into the present that oxisted, tel us say one thousand on two thousand years ago; he has got to try and restore it."

Study of Fundianal (our modal) Regions versus Breography of farmal (or uniform) Pregions The concept of space is very important in geography as it deals with locations and sites. The dicholomy of functional location and formal Site means the division of geography circle the studies of geography of weal places on the earth surface and the geometric space on gapen. The ridea of farmal sides and functional locations emerged to available Controversy of regional versus systematic and Physical ressus human The functional location an functional region (as medal) as a 01000 Concept in geography. In a given location, there is a variety of welet, sail, land use, industry, transpost linkage and marketing centres. These Phenomena are united not by being piled up on top of one conother winthe same spaces but by fuctioning and warking together ous part of an economic and social system. The homogeneous areas are habitals conhabited by societies, social groups, an nations are known as formal negions. Two an more different societis combine to farm a community un a functional area, which by name and definition must be similar to formal regions. These communities, like function Paril Systems. In contrast to functional locations, the formal site study concerns with the phenomena which exist in a sregion or Place and their induced ependence on each other. The basic Philosophy of the Study of fournal locations in that the Uniform viellet Combined with uniform climate, and Uniform Sail nesult into Uniform land Use, Settlements and made of life within a segion. This toraditional approach of formal sites dooks outdoded in the paesent connext and Common be of much help in explorining the complex schoriship

of moun with envisionment.

One important aspect is that geographical footures like settlement Patterns, land use, diffusion parocesses, etc. show a location and of marmies which to a longe extent are due to their velotive Positions in space. O Pip Feron observas thed Since distances in time, cast ar even network mileage are painty and both of Socio-economie demands and technological Progress -these types of spaces are nortweally dynamic and truly relative.

In the words of P. E James, acceptance of many dichotomies is a Se montie toup. The dusalism of toupical versus segional, physical Versus human, determinism versus possibilism, deductive versus inductive, idiographic vasus nomedhetie, yournal sites versus functional locations are not mutually contradictory, such as good and evil our surson and faith. A dichotomy does not exit when one of the alleged opposites forms or subordinate part of the other ar when one is derived forom the others, or dichotomy many exit you some people and not you other on cathain basic attitudes of the culture. All the dichotomics discussed have done particular damage to geographical thinking.

Notes:

- 1. Minishall, R. 1970, The changing Norture of Geography, London,
- P.138. 2. Ahmord, A., 1978, Dualism and Dichotomies in Geography, A Discussion Poper, P.G., and 1983, Nature of Dichotomy in Geography: General and Porticular, the Indian Geographical Journal, Vol. 58, NO. 2 pp. 91-107
- 3. Hoggett P., 1965, Loantional Analysis in Guggorophy, Aurrald p. 35.
- 4. James, P.E., and Mourin, G.J., 1981 All possible woulds, P. 124.

BIDHAN CHANDRA COLLEGE B.A. PROGRAM IN BENGALI SEMESTER: - 6TH SEM DISCIPLINE :- BENGALI NAME :- ABHIJIT DAWN REGISTRATION NO 8-KNUREG 18103000323 SESSION: - 2018 - 2019 ROLL NO:-1031806111003003 COURSE NAME:-PRAKALPA PATRA RACHANA O UPASTHAPANA COURSE CODE: BAPBNGSE602 CONTACT NO: 6294853153

त्यवर्गाम हृत्यिन्यां । 3 शेड्राम् एक्ट्रिंस अस्ति कंछ विष्यां व्यंश्च मिर्के व्यक्तिमाल ३ व्यं के विष्यं मिर्के व्यं क्षिमा अस्ति क्षियं व्यं के विष्यं प्राप्ति विश्वास्त्र क्षियं क्षियं मिर्के व्यं के विष्यं प्राप्ति विश्वास्त्र क्षियं क्षियं

उपारिता.

उपारि

Torgy injuged - seloses 598 g.pc. Jahlsonald a crahm særes)
Torgy by injuged - seloses 598 g.pc. Jahlsonald a crahm særes)
Torgy injuged - seloses (orres) swareser ' suglesmur (orreg)
Lessur 3 zugstalo - sva asso - 5 halo - elu tulen selose us
Ourale regig (or 86) 30 f.g. 12/1 særes ut
Lessa særes (orres) con en eles injuged en en eles vires seloses
Lessa særes sus tales comun' drytter tales tale oress rie selose en en elestrices
Seloses sus seloses en en elestra opy en en elestra elestra en elestra elestra en elestra elestra

page NO-02 उपनिमाधिक दमारण त्याति ठासिक उत्पात हथार ३ मुन्निमा अदिमारित एक हम्मुका ग्रेयेक ' रामको एक मार्मीयं हमेरि स्थारिक से निष्य त्र समत कारी क्रिकिया क्षेत्र निया निया न न्याप्य क्रिका त्त्राव्रकेश्व अविश्वीति वार्षात्र अपित्र - अपित्र अविश्वात्र अविश्वात्र में में किया कर उत्था नकार निक्तार कर जिल्ली ए मानूक कार्वकार अर्थि रमें क्षेत्राक्ष्य केरिये केरिये हुं मुलाक दिल्ली हिंदि केरिया क्रिया क्रिये न्या नुस्कार्यन एएड्स जीखे उमें स्ट्रिंग उपान नुरस् मुख्ये मुख्ये मुख्ये नुष्या । नुक्तवा नुक्तार कथान नुष्रित्र नुष्रित्र नुष्रिल । र्य अलान कीयी नुक्तार्थ अम्पेल you works with and substated sund and out which was paper नुबद्धा नुबबार तीमा म्याव! लप्पी क्षेत्र मांग विस्वा ५० 'ल्याति उर्जं अकेड अहमें लाभ एक पुरत्ये आ - योवाड सामा देवान लायेरा थे. कर्या न उन्हारी के निर्मात किया में कार्य के का ough, dud - JM. shar 3WWO - SR HWYS ' LABU- QUE D'M AND Levil with pure piet als whe edulas to market the इंड्वीक्स नुमेर्यायिकिक उत्या त्याना राजा उत्यातिक न्यानिक न sund or sold weeked were (on 10), letter of gens 1, serifted the comme ल्याने कार्य मा क्यामिक स्थाना कार्य कार्या माना के कार्य माना कार्य हिंगित (कार्या करहार कार्या मार्थियाया हिस्ता (हार्या) के क्षिया कार्या (हार्या के के COLME RYZING 'QUE SUNDELENY 3 DINN DIGERIO HUSO LUNEND-असी अभित- यामी सुकारिक स्मेप (कत्क) भी तका खुक्का मुख्या मार्भित उत्तरम त्या अध्य क्यारिममा स्थापिक (अग्टल) के न्या क्या कार्ड 5 53 में हिल the Taylorian tepsis (ands) ang ord som (anda) cousis -(काम क्या (कामक) 'अर्थायमान (कामक) क्षेत्र क्या (कामक) किर्यात म्यात समा न्याप्ति हर्वमा ल्याप्ति हर्वमा (हांग्रालीर अप्रियेत), में प्राण प्राण हाण की में की की कार कार्य कार्य की कार कार्य कार्य विकार के अभिति के रिंग यह कार्य रिंग कि विकार के विकार के विकार के Over ouder de saldo curolo aro- latita 18 mil 1919- Hurlio number mysinto manor studo angulinan as Learls anum. Learn learlo Schristura 25/3 millo

page NO-03 13-14 लगीं क्रींट क्रींट तीयाप क्रिक्सिक हममा मार्क अलकार 13-14 outs किर प्राप्त प्रमान केर कार हत्या स्वार मिरमिय ने कार क्षा Now lex Thy wine our hour oliveries april xxx abounce २१भए, ज्य किरि त्याप व्याक्रामि, मेरीन अगुरक क्रिकि का ग्राप्ती इंड्रिक्ट न क्रीयाप्य वंड यारी हामके बेड्डिक क्रिक एखाने में क्षित्र अ अध्येष्ट है अध्यक्ष है श्रिक क्षेत्र के प्रमाण ने विष्य के विष्य के विष्य के विष्य के विष्य के विष्य कामाशिया देक्षी काम नुक्रीयायक का कार्यात में के हार कार्यात क agioname prato. alalita "Laborarda el oute contro. don roma नुनेनी, नुनुष्यं अव्यवस्य वार्णा मती कार्याने हाता है हार प्राप्त कार्यान Center Sa seem - Certain- ough ought - mil wit " Centro - out a Sa अज्ञातित उभार कुर्का प्रथमित म्याप्त म्याप्त म्याप्त न्यापत व्यापत व्यापत व्यापत व्यापत व्यापत विकाक्त मार्का इंबर्डिंग्स क्रियामा विकास मार्कि मार्थिय मार्थामा मान होता कार्यात कार्य व्यव्यक हास्या अवस्था व्यवस्था हार व्यवस्था द्वार अध्यात्य त्या g = 3 Ly . Own say " Lum assel . of Laws as. 510 dulo us. यह उउमेर कारित थला वार्खित निया कार्या में प्राप्त कार्या कार्या में क्रीमिन जिले कार्य क्षेत्र के क्षेत्र क्षित्रकार के किल्ला है के किए क्ष्य के कार के का का किए किए के कार के उप्याप- ठेन त्रीर एक - व्यापि एपर्ल्स न्यारी र क्या - ल्यारी - ल्यारी न अवीमी न - 2005 oute altes after cox auxilio- 13 ने अर अर्थित 3 - Jacobs - p(mad) rom. 5,560 006 johnoustor plat avaylus बाजाम-ड्याबल हिंगीन्य ने मेरा मामित रहमर माम्मित

प्रकृत अमून - वंद्या अक्षा क्षाण अक्षा क्षाण अनिवेशमा व्यववित नुर्धाता द्वातिय त्वायार्थेय द्वाप्तिति व्यवी केने व्यवित या अध्या अधिकार क्षेत्रक निर्देश ने किर्देश के क्षेत्रक क् कार्या १ तुर्य के विध्यत क्रियं क्रियं कारती आर्त्य कारती - राधन - राधन . हासारा . त्यक OURCALLS LEUXUYLES ENDINGED 1350 डर्जार की 222 टिम अप अप अप-निष्य- चार्कामिया कार्य- त्यां न्याया अपने प्रमाय कार्या अपी अपरिव वर्षा किया अराक क्ष्मीय क्ष्मी द्यार होगार में हे हिल्ली क्ष्मिय क्षमिय क्ष्मिय क्ष् Luxymur-digue erech alous व्यवित्र ह प्रतेमवेर मार्थ हर्न न्या हार्न हर्न मार्थ हर्न मार्थ हर्न मार्थ अहम्म


अवित्याव माग्रव - ४०%,

Oroughda. 3 वेशाली हर्नासे डाउंगार , वहारी में, (9 कुर हो दुवनाराजे अध्ये बान्या के अरम द्वार निमा क्षेत्र पश्चा कर्तुन टाम प्रक्रम हथार उर्वेश त्येष्य पर क्रिक्टिन व्या

नुष्टि अधित अभीत्रिक अभीति दिक्के कं कार्डि को अधिक लीति । ज तीना कार्डाव स्वित्ता निक्ताक्क नित- रंता का क्षितिक कार्याक्ष नित्र अ प्राप्त Might Blather

page NO -05. अत्यातिक अध्याति क्षात्रण पाद्रण मध्य १ विष्ठ हाम विषय महिन विषय विक्रिकित अमेग्र के) अथा ने के - ल्योग्र - ल्योग्रिय के अपरियं के क्रिक लेया उर्जा क्योंक Quilist! sols 28 (270 x of Sublis rich sois dedites to when you all लाउठाम-इत्वाकुत पण्डाव. यातु कत्यात्र मंदितिव व्यवप्तिमञ्च - क्वामन-क्षित्रके प्रधान विकास क्षितिय क्षियक क्षियक क्षियक क्षियक क्षियक क्षियक लक्षातिक करंत महा निरंत- कर्वातिक एंत्र यान हर्वनारित व्याप्ता क्रायानिक 3 अम्मिन कार्य उपयान हिन्द हिन्द मार्थित है हम्मेरविन्त्रेज वहिष्णायार ह-एवं कानु भार हिष्य जानिक अधिक विकार नुवर्गित्य त्यात्र खित्रप्रदेश हाय जाम कांग्र मार्थ कर्वेश वृत्य हर्वे करात्र न्तित विष्याति देश्यकारि वेश्या प्राची स्थाप कार्यात क्षात्रामित क्षात्रामे क्षात्रामे इस्से 3 मुख्या - रत्त क्रिया का अध्यातिक का अध्या है अ algunoso styn assalo od 32 por coma watcher out and con out and वर्षेण एक नदं मंगी ३ पर्यंमेंते दे प्रथमिय नुभू खिलाकी उति हुक्रियी , क्लिम अभी, हर्वयाक्ष्य नार्वात मार्वातुक मार्वा हर्वात निर्मा अग्रमिक के के मार क्षाय का का का का का के के के के के के के का के के के के के का क्त नर्ने ने के हो उस अधित हो क्या मुद्रा हिल्लि कार्य मार्थ हिल्लि हो हो हो हो है। alses coertains assur Belamuslas getter assur such assures getter assure Ly our student out author out out out out out out आर हाय दियह रेजीय - स्थित के कार्टी मार्थित के अर्ड के अर स्था मार्थित के अर स्था मार्थित के अर स्था मार्थित के अर OUR- (म ल्येस्प्रणिक म्यापत लक्षेत्र मीड़ निर्म प्रूक ध्रमत द्वार न त्यारा त्यात मार्थ नहं स्थारी है, नुरवादित स्थार दूप दिया अधिक अधिक मार्थित अव्वेजा क्षिणारिक , विकास्तित, विकासित क्षिवाधीय विश्व निरम्भ हित्यारि अग्र

Project Report of Bengali Department



BIDHAN CHANDRA COLLEGE

B.A PROGRAM IN BENGALI

EXAMINATION

BENGALI SEC PAPER

6TH - SEMESTER

5ESSION 2018-19

Name + Aparna Bouri
Roll-No+1031806111003016
REG-No+Knureg 18103000350
Subject + Prakalpa Patra Rachana o Upasthapana
Course-Code + Bapbingse 602
Course-Type + Sec-4
Mobile-No+8327036031,8509051112

क) तुरमाठवर्ष, तुरमीयाव्य : आर्जुली. उ अश्वारिक क्रांत्र ल्यायाय ।

मार्भ।

क्षित्रका ह दिनारिक मार्थित प्राप्तिक प्राप्तिक

०७ मानि अभाका ३ त्मिक्रीक अधावली है क्रेम्बिन दम अद्भ

मिल्य साथा तरत द्वाला मायवत्त्रभ ताभ त्यामधा याभ तिवाला मायवत्त्रभ ताभ त्यामधा प्रमानिक विश्व व

व्यक्तिमा प्रमालक अका अट्टे व्यक्ति स्मालक व्यक्तिमा व्यक्तिमा प्रमालक अका अट्टे व्यक्तिमा स्मालक अट्टे व्यक्तिमा स्मालक अट्टे कालक व्यक्तिमा कट्टे आक्रि साक्तिमा स्मालक स्मालक स्मालक व्यक्तिमा स्मालक स्म

क्षाल्य जास्यात क्षाण्यात क्षाण्या क्षाण्या क्षाण्यात्य कष्णियात्य कष्णियात्

अधिकक्ष्या में का १०० पृष्ठ क्रम क्रियाणीं क्ष्रिक्ष्या कर्डवा।
इयान्याकुरूषपरक व्याप स्थाने क्ष्रिक्रम अधिक क्षर्यका में भाविष्टिंश क्ष्रिक्ष प्राप्त व्याप्त व्याप्त क्ष्रिक्ष क्ष्रिक्ष क्ष्रिक्ष क्ष्रिक्ष क्ष्रिक्ष क्ष्रिक्ष क्ष्रिक्ष क्ष्रिक्ष क्ष्रिक क्ष्रिक्ष क्ष्रिक्ष

अधार अर्थन्साइरक है आठा उत्पादी आठि ज्यान है जाएन हारी-

अहम्म विद्याना अदि ए वाह सेनेला नहीं निवासे आफ पर्निक विद्या ।

स्मारिक विद्याना अदि ए वाह सेनेला नहीं निवासे आफ पर्निक विद्या ।

स्मारिक कार्या व्रावसिक व्रावसिक क्षित कार्या कार्या निवासिक व्रावसिक व्यवसिक व्यवस्थित व्यवस्था व्य

स्मिन्न अविष्णात है ने जा किया अविष्मिन। स्मिन्न स्मि

 न्त्र नुसु टाक हिल्लिक्ष — कामामानाहरू क्रिया न्यामानाहरू न्यामानाहरू क्रिया न्यामानाहरू न्यामानाहरू न्यामानाहरू क्रिया न्यामानाहरू न्यामानाहर

भित एम , भिरता करिं। भेरता अहत,

(हे दुन हा मार्था कर - देव कर हेते : स्थाह हाह्या का का का अस्तान कार्य हाराहित परिश्व परिश्वाका अधिकारी मान प्रतिकार अभीक सिकारा आहे हामहारक जारात विकार कामान है। प्लामिक निकानादान्त अलाजात निरंदात्व नता- नहा क्षा अन्याकारन कार्स राज्याका पाठेद्र ज्यानियी ३ स्थिये असादका सीक्यास नाम अधिवाद्या व्यान प्रविश्व प्रविश्व विका त्र वाका विका ्रिया हे ही के (यात्रामिक विकार किया है। किया है। द्रमाञ्चलाइ अधूमा जाहम । मित्र यानायाचा द्वारा निर्मात्रमा द्व नारमास के मासितिक करत उनीमताम हाकृत अधिकिक निष्मुकार्य विवाही विवाही अविद्याला यह तता अविकार के अविवाही वार्क विवाही विवाही नाथिक्सा क्षियां क्षियां है जिल्ल क्षित के क्षित क्षित्र का अपना का अधिक दलाहित विश्वाला कु अधिकाध्यक आध्य अध्यक्ष क आध्य वाक्ष्य अर्देश न्याधिक क्षाक्ष हैं विकासि विकास क्षाक्षिक क्षाक्षिक क्षाक्षिक क्षाक्षिक काणि का त्यात्राहर द्यारा अंत त्यात्र क्यात्राहर द्विया देया

स्मित्री- क्षित्रेक क्षित्रेत अध्याम् अक स्मित्रम् स्मित्र क्षित्रम् सम्मित्रम् स्मित्रम् स्मित

महामाण के कार है कि एक हैं है कि एक कि है है कि कार है कि निया है कि निय है कि निया है कि निय है कि निया है क

16

कार्याह प्रमाय असारिकारक असाय वाक्रेक्ट क्रियाई मा आव काट्य सामाह प्रमाय असारिकारक असाय वाक्रेक्ट क्रियाईमा आव काट्य सामाहित क्रिया असार मार्ट्य क्रिया प्रमाय असाय असारिकार स्थाय क्रियाचा सामान सामा सामान क्रिया प्रमायिकार क्रिया असारिकार सामाय सामाय क्रियाचा अस्त्रा सामायाव क्रिया प्रमायिकार क्रिया असारिकार सामाय सामाय क्रियाचा सामाय सामायाव क्रिया प्रमायिकार क्रियाच सामाय सामाय क्रियाचा सामाय सामायाव क्रिया क्रियाच सामाय सामाय सामाय क्रियाचा सामाय सामायाव क्रिया क्रियाच सामायाव सामाय सामाय क्रियाच अस्त्रा अस्त्रा अस्त्रा अस्त्रा सामाय सामाय अस्त्रा सामाय सामाय क्रियाच क्रियाच सामायाव क्रियाच सामायाव सामाय सामाय क्रियाच क्रियाच सामायाव क्रियाच सामायाव सामाय सामाय क्रियाच सामायाव सामायाव क्रियाच सामायाव सामाय सामाय क्रियाच सामायाव सामायाव सामायाव सामाय सामाय सामाय क्रियाच सामायाव सामायाव सामायाव सामायाव सामाय सामाय क्रियाच सामायाव सामायाव सामायाव सामायाव सामाय सामाय क्रियाच सामायाव सामायाव

अंश आदियात्या त्यात्मा त्यात्मा । अंश आदिया प्राप्ति व्याप्ति व्

वर्षे अशिषाहर आटएड अद्वी- अंधायकाप ६ स्मुक्य स्वय कापिस् अद्वीयाञ्च १९५२टा अर्जेंगकर अश्रद्धाम् ३ वाद्य, अंगुहर्ज द्वावय ठेले। मैप्ट्रिट्ठ ज्यन्त व्यव्यात्म १३ वाद्य आद्वात्म वाद्याताच्या नार्यः व्यव्याप्तिक्ष अर्थें व्यव्याद्वा अत्रह्म व्यव्याद्वा प्रिट्टे जाद्यः व्यव्याद्वाद्वा अर्थें व्यव्याद्वाद्वा अर्थें व्यव्याद्वाद्वा हाथी प्रधा देश।

हाथी काक प्राथमित हाथित क्षाण क्षाण

कटबर्टियां कारकेंच कारि कायशाया हैगीपुरे। क्षिप्त कारकेमा, अप्रिश्मिष्ठ अश्मीपंथ वीक्रम्यांचे आके। यात्र क्रमंत्र कार क्ष्मांचा कार्यांचे कारकार्यंचे मार्थ तांचे एमार्थ कार्यांचे कार्यांचे कार्यांचे कार्यांचे कार्यांचे कार्य प्राप्त क्षां हाम्या कार्यांचे कार्यंचे कार्यंचेचे कार्यंचे कार्यंचे कार्यंचेचे कार्यंचे कार्यंचे कार्यंचे कार्यंचे कार्यंचे कार्यंचे कार्यंचे कार्यंचे कार्यंचे कार्यंचेचे कार्यंचे कार्यंचेचे कार्यंचे कार्यंचेचे कार्यंचेचे कार्यंचेचे का

विश्वयना के अन्नमान कार्य कार

जिल्म कार्टिश करिए अद्यो - विश्व व्यक्ति नाम कार्टिश कार्य कार्य कार्या विश्व कार्ये विश्व कार्ये क

Project Report of English department

Women and nature: Beyond dualism in gender, body, and environment/ Contemporary Perspectives on Ecofeminism.

-Boom by Mary Phillips and Nick Rumens.

ABSTRACT:

Ecofeminism has a chequered history in terms of its popularity and its perceived value in conceptualizing the relationship between gender and nature as well as feeding forms of activism that aim to confront the environmental challenges on the recent moment. Mary Phillips's and Nick Rumens's "Contemporary Perspectives on Ecofeminism" held the promise of an "Updated" versing of ecofeminism, freed from the essentialising tendencies for which it had been critiqued and which had so stained its reputation leading to it falling out of favour, in academic circle at last. I will explore how the affirmation of the feminine subjective in both narratives is in constant opposition to the oppressive nature of the dominant patriarchy, on all levels of the treatise. I will also discuss how the book epilogues influence our relation to the narrative and the establishment of the ecofeminine subjective. The women's position and the state of the environment are mirrored on several levels, and the women seem to draw strength from their natural surroundings. I hope to elaborate on this paradox.

<u>Keywords</u>: Ecofeminism, gender, nature, updated, environment, patriarchy, Contemporary Perspectives, Mary Phillips and Nick Rumens.

INTRODUCTION:

In precise Ecofeminism is the movement that associates the philosophy of feminism with ecology. The term coined by the French

writer Francoise d'Eaubonne in the year 1974. This philosophy intertwines the abuse and dominance of women with that of the environment. As the term ecofeminism itself indicates, it is a meeting place of two theoretical enterprises —Feminism and Ecocritical discourses. In the context of ecofeminism, it is necessary to first understand the pregnant notion of feminism as a theoretical enterprise. Feminism does not simply derive from the exploitation of women by men but, as the major ecofeminists posit, it includes how women are the firsthand victims of the degradation of nature because of their close association and dependency on it. Ecofeminists illustrate the female values, nurturing and assistance is present both in nature and in the women. Women and nature are always inseparable. Ecofeminists do not pursue equality with men, but they need liberation of women as women. In western society women are treated as trivial to men and nature is treated as inferior to the culture. Their analysis reveals that women are not only closer to nature; they are preservator and conservator of nature.

"Contemporary Perspectives on Ecofeminism" have contained with 11 Original chapters in which scholars were asked to rethink ecofeminism, proving fresh theoretical and and empirical insights into the contemporary salience of the subject. The chapters are united by an underpinning question: why is ecofeminism still needed to address the environmental emergencies and challenges of our times? As a result, the inspiration for this book partly derives from this understanding of the history of ecofeminism and a contemporary ecofeminism. In the remainder of the chapter, we unpack the history of ecofeminism, elaborate the genesis and rationale of this edited collection, and conclude by discussing the structure and organization of the book.

WOMEN AND NATURE INTERFACE:

The term ecofeminism may raise the questions in our mind as to why women and nature are connected to each other, thus implying the needs to study the interface between woman and nature. Although some ecofeminists reject this connection, while others emphasize the association between woman and nature to be strong, most ecofeminists opine that the links between women and nature can be sustained on the basis of ideology, biology, ontology, and a history of oppression.

Ecofeminist analysis explores the connections between woman and nature and addresses the parallels between the oppression of nature and the oppression of women. These parallels include but are not limited to see women and nature as property and to see men as the curators of culture and women as the curators of nature and how men dominate women and nature. Ecofeminism emphasizes that both woman and nature must be respected.

The connection of women and nature is generally based on three claims of an empirical, conceptual, and epistemological character. First, the empirical claim shows that the firsthand victim of the impact of environmental deterioration is woman in the name of the development of science and technology because of her close association and dependency on nature. In short, the ecofeminist empirical claim examines the socio-political and economic structures that reduce many women's lives to poverty, ecological deprivation, and economic powerlessness. The second conceptual claim focuses on the construction of society on the basis of a "hierarchy and dualism" (Eaton & Lorentzen, 2003, p. 2), which reveals patriarchal ideologies as the root causes of domination of women and the exploitation of nature. The third claim is epistemological, centering on knowledge of nature. In this perspective, women have historically been agrarian cultivators and thus favour sustainable and renewable agriculture. Moreover, they are heralded as saviors of nature, invested with the mission to protect, preserve, and nurture the environment (Daly, 1978; Eaubonne, 1974; Merchant, 1980; Mies & Shiva, 1993; Ruther, 1975).

These are the three connections between women and nature which have paved the path for ecofeminism to frame debates on the exploitation of women and nature. The connection of women and nature is generally based on three claims of an empirical, conceptual, and epistemological character (Eaton & Lorentzen, 2003; Warren, 1996). First, the empirical claim shows that the firsthand victim of the impact of environmental deterioration is woman in the name of the development of science and technology because of her close association and dependency on nature. In short, the ecofeminist empirical claim examines the socio-political and economic structures that reduce many women's lives to poverty, ecological deprivation, and economic powerlessness (Eaton & Lorentzen, 2003, p. 2). The second conceptual claim focuses on the construction of society on the basis of a "hierarchy and dualism" (Eaton & Lorentzen, 2003, p. 2), which reveals patriarchal ideologies as the root causes of domination of women and the exploitation of nature. The third claim is epistemological, centering on knowledge of nature. perspective, women have historically been agrarian cultivators and thus favor sustainable and renewable agriculture. Moreover, they are heralded as saviors of nature, invested with the mission to protect, preserve, and nurture the environment (Daly, 1978; Eaubonne, 1974; Merchant, 1980; Mies & Shiva, 1993; Ruther, 1975). These are the three connections between women and nature which have paved the path for ecofeminism to frame debates on the exploitation of women and nature.

In western thought and literature one of the oldest binaries has been nature and culture. The two sides of the binary carry gender value: (a) Nature is feminine, and (b) Culture is masculine. Feminine nature is consisted with body, subjective, emotional and private. And masculine is consisted with mind, objective, rational and public. Ecofeminist theory asserts that capitalism reflects only paternalistic and patriarchal values. This notion implies that the effects of capitalism have not benefited women and has led to a harmful split between nature and culture.

THE BODY OF CONTEMPORARY PERSPECTIVES ON ECOFEMINISM:

*The book would not have happened without the insight, energy and commitment of our contributors. The major two writers, Mary Phillips and Nick Rumens are famous for their work. Mary Phillips is Reader in Organization Studies at the University of Bristol, UK, and Director of the Action Research and Critical Inquiry in Organizations research centre. Her current work critically analyses the gendered and asks how they might be re-imagined. She has published over 40 Scholarly articles, chapters and books and is Associate Editor of Gender, Work & Organization. And the second one, Nick Rumens is Professor in Organization Behaviour at Middlesex University, London, UK. He has a recently discovered passion for ecofeminism and how it intersects with critical studies on men and masculinities and queer theory in Gender, Work & Organization, Critical Perspectives on Accounting and British Journal of Management. His forthcoming book, Queer Business: Queering Sexualities of Organization, will be published by Routledge.

*As we and the contributors in this edition collection argue, it is now even more urgent that we develop the means to move from 'unhealthy, life-denying systems and relationships to healthy, lifeaffirming ones' so that we can live in this world in a way that accommodates the recognizes and denied relationships dependency and enables us to acknowledge our debt to the sustaining others of the Earth'. We also argue that the carrying capability of the planet is collapsing and yet our dominant economic and political ideological exacerbate catastrophe. A deployment of medical ideas, strategies and politics which re-connect the human and more than human world is needed now more than ever. Some institutions are support to the development on Environment ,they are the Global Institution, the Overseas Development Institution and so on. The Overseas Development Institution found that climate change would impact directly on development goal such as food security, availability of water and health outcomes, and that these would then negatively effect gender equality, employment and income poverty. Those who currently have the current global inequalities will be amplified. At the same time, The Global Institutions, many national governments and business continue to drag their feet in terms of transformative changes that are required to mitigate against disaster.

*Ecofeminism, in broad terms, has been conceived as both a theory and a movements that associates women and the environment; that describes the connections that throughout history have been established between women and nature from cultural, historical, psychological, spiritual, or political perspectives; that denounces the comparable degradation, subjection, and exploitation of women, nature, non-- human animals, and other marginalized social groups; and one that proposes diverse alternative solutions, addressing both gender and ecological vindications and hence trying to put an end to the violence exerted on women and the underprivileged, as well as to the destruction of natural resources and the extinction of non-human animals and species. One of the first ecofeminist thinkers, Rosemary Radford Ruther, author of New Woman/New Earth, wrote in this sense that, Women must see that there can be no liberation for them and no solution.

*This paper will be dedicated to explore the resolute of ecofeminism in the select book of Mary Phillips and Nick Rumens. This edited collection brings together the insights of 17 schoolers across 11 chapters , arranged in two parts: 'Theory' and 'Practice'. The first section examines the theoretical richness of ecofeminism, by new conceptual approaches. However, as stated above , ecofeminism has never been solely concerned with theory. Ecofeminist theories are an extension of ecofeminism into the realm of theoretical and philosophical discourse but they are also linked to action and forms of activism, insisting we should push for progressive environmental change and gender equality. In this section, then , bridging ecofeminism theories with practice forms an important theme that unites not only these chapters, but also those that follow in the second section of the book on practice.

In chapter 1, Niamh Moore begins with a genealogical analysis damaging effects of critiques of essentialism on ecofeminism. Arguably, in the desire to prove that ecofeminism is not essentialist, Moore points out that ecofeminists have inadvertently conceded that essentialism has constituted an appropriate and meaningful frame for theorizing ecofeminism and women and nature. Moore extends Noel Sturgeon's genealogical approach, discussing the ways in which ecofeminists described ecofeminism before it became overshadowed and mired in critiques of essentialism have responded to critiques of essentialism. Concluding her chapter with thoughts on the emergence of 'new materialism', Moore considers how this may be an intriguing lens through which to rethink ecofeminism. In chapter 2, Erika Cudworth's explores ecofeminist conceptualizations of human relations with non-human animals. There has not been a singular ecofeminist position on 'the animal question', although research has interrogated assumptions underpinning women's caring labour, questions of animal liberation and the use of animals as food, clothing and companions. Cudworth rethinks some of these issues, arguing that whatever the differences between specific positions and perspectives, this body of work has been influential in problematizing 'the human', 'the animal' and human relations with non-human animals. Specifically, it allows Cudworth to reconsider the intersectionalized dimensions of oppression that allow us to develop powerfull contemporary analyses of the ways the social system of gender relations is co-constituted through ideas and practices around 'nature' and species relations. Cudworth's chapter contributes to this field of study by advocating a particular feminist theorization of human relations with non-haman animals within the frame of 'critical animal studies'. In chapter 3, Mary Phillips's explores the inertia of Western governments, business and the public to make the transformative changes needed to live more sustainably. Phillips argues that we are physically and emotionally distant from the ways we impact on nature, which presents ecofeminism with a formidable

challenge. Confronting the twin problems of inertia estrangement, Phillips proposes that embeddedness in nature. Recognizing that ecofeminism falls short of suggesting how body/nature awareness can be stimulated and translated into action, she combines ecofeminist philosophy with the work of French feminist Helene Cixous in order to support a revaluation and rewriting of the body which can help overcome our current inertia. In chapter 4, Adelheid Biesecker and Uta von Winterfeld's contribution starts from the position that the capitalist world is experiencing what has been conceptualized as a multiple crisis: a term used to highlight how the global economic or financial crisis is also an ecological crisis of climate and natural resources, a social crisis involving crisis retreat of welfare states and social coherence, and a political crisis of governance. Biesecker and von winterfeld focus on that takes place outside. Deriving insights from feminist Carole Pateman's work on the social contact and Val Plywood's critique of the separated self, Biesecker and Von Winterfeld discuss, using Germany's A Social Contract for Sustainability as a focal point for analysis, ecofeminist approaches to political economy and political ecology. Like other chapters of the book, Brydon-Miller and Hilsen's chapter build a bridge between theory and practice. The authors extend the commitment action researchers make to work for positive social change to include recognition of our responsibility to promote environmental justice and to acknowledge the inextricable relationship between ourselves and nature. The chapter argues that where action research and covenantal ethics can make the most important contribution to ecofeminism is in our understanding of the importance of the cogeneration of knowledge. Brydon-Miller and Hilsen conclude the chapter by reviewing a strategy for engaging in ethical reflection as well presenting some practical examples that illustrate how action research can reflect the values of covenants ethics and ecofeminism.

The Second part of the book moves toward an explicit focus on Practice, examining contemporary forms of ecofeminism in action. Trish Glazebrook begins by drawing on findings from a case study of women's framing to argue for implementation of UN climate adaptation funds to support women's subsistence rather than corporate farming in the Global South. Glazebrook's chapter insists that the needs of women in the Global South are pressing economist issues, not least because of the climate change impacts documented in the Fifth Assessment Report of the Intergovernmental about how UN climate funds can support women garments. Ida Sabelis, Tamarisk Van Vilet and Harry Weld draw on empirical research conducted with game rangers' wives in South Africa in order to bring to the fore the hitherto hidden experiences of these women ' living in the wilderness's. In so doing, Sabelis provide an important counterpoint to the procreation of one-sided male and masculine accounts of living and undertaking conservation work in the wilderness. Contributing to a strand of ecofeminist thought on how the intersectionality of nature and humans in lived experienced, they analyse the narratives of the 'bush wives', as some of their study participants call themselves, to explore if and how a more inclusive, gendered understanding of 'wilderness' emerging from their stories could enhance contemporary ecofeminist debates. Continuing in the context of south Africa, in chapter 8 Laura Weight analyses the performative nature of South Africa township tour. Wright explores how the township tour contributes to the construction of a specific tourist mythology in regard to landscape, gender, politics and racially defined social mobility in the so-called 'new' South Africa. With reference to a range of cultural artefacts such as songs, novels sculpture and film, Wright's chapter acts a counter to the tourism industry's potentially reductive representations not only of the South African landscape, but also of township spaces and residents. Wright posits that a postcolonial ecofeminism informed by the South African philosophy of *Ubuntu* can serve to help tourists more fully historicize the various social, political,

and cultural realities that have displaced South Africans from specific spatial environments.

The final three chapters continue to pursue this agenda, looking at narratives of climate change and climate justice through literature and film, natural resources management, and spiritual principles in business. Offering an "empathetic, empirical and embodied intervention ", Gaard explores how narratives expounded through literature and film - specifically in climate change science fiction, or 'cli-fi' - might contribute to shifting the dominance of the environmental sciences in defining and proposing solutions on environmental problems. She argues for a far greater role for the environmental humanities, particularly in proposing alternative narratives to climate change that address its neglected underpinning colonialism, neoliberalism, speciesism gendered in and fundamentalism. Such narratives, it is suggested, offer "a powerful potential for creating an 'entangled empathy '.....the affective mode that offers an avenue for understanding across differences". In the chapter 10 also considers how different lenses, in her case those dealing with gender. She uses these to explore working practices in German forestry, discussing how approached of 'doing gender ' intersect with 'doing nature '. Katz ultimately concludes that natural such as forestry, "needs to move it's resource management, orientation away from a logic of exploitation, and needs to change its traditional cultural of masculinity with its controlling, regulating and optimising phantasy of nature understood as mechanistic model". in the chapter 11 Young and Taylor explore how ecofeminism ideals fit within conventional modernist organization management, finding that despite its radical spiritual roots, " the material and social contexts of organization mean it is also subject to continuous neganization with, contestation from and incorporation into the neoliberal marketplace". Drawing on research with organizations in the US and Europe, they promote the role of the "

small innovations, vitality, educative processes and much needs shifts to organizing and managing called for in ecofeminism.

A FORUM FOR CHANGE IN SOCIAL CONSTRUCT:

Ecofeminism adds both a commitment to the environment and an awareness of the associations made between women and nature. Specifically, this philosophy emphasizes the ways both nature and women are treated by patriarchal society.

Ecofeminists understand human beings as not being separate from or above nature. They are one small part of a whole, rather than the pinnacle of nature. In separating nature from persons, humanity creates a concept of nature which is made up of dead, unintelligent matter. Given that the subjugation of women and nature is a social construct, not a biological determinant, these relationships have the potential to change. Ecofeminism provides a forum for this change. With burgeoning environmental destruction and historically oppressive power structures, it is important to examine closely alternative solutions to the woes of our communities, land and the earth itself.

While ecofeminists have made many connections between women and nature, the three ties that most strongly bind them are empirical, the conceptual and epistemological. Empirical data supports the notion that women often bear the responsibility of feeding and caring for their children while maintaining a household. In poorer countries especially, these duties make women and their children more vulnerable to the effects of environmental deterioration as they desperately search for basic resources with little to no financial and communal support. Conceptually, women are associated either culturally or symbolically with the earth: The claim is that dualistic conceptual structures identify women with femininity, the body, Earth, sexuality and flesh: and men with masculinity, spirit, mind and power. Dualisms such as reason/emotion, mind/body, culture/nature, heaven/Earth, and man/woman converge. This

implies that men have innate power over both women and nature. This dualistic structure was championed in the Greek world, perpetuated by Christianity, and reinforced later during the scientific revolution.

Finally, the epistemological connection results from the theoretical connections between women and nature; this approach suggests that because women are most adversely affected by environmental problems and generally associated with nature, they are in an epistemological privileged place. This means women are in a position to facilitate the creation of practical and intellectual ecological paradigms. Ecological impacts extend beyond childbirth and infant care. Women (particularly those in less developed countries) are often responsible for providing basic resources, like water, food, fuel and healthcare, while men move to urban settings for work. "Women in the Third World form the base of ecological activism. They are more likely than men to be tied to their living environment through a deep knowledge of plants animals and local ecology."

Women, and subsequently children, have become the most vulnerable to ecological destruction, but they are also seen as being the closest to nature, making their love and attention towards environmental issues the most plausible solution for a better future. Recognizing these intersections makes ecofeminism a valuable lens through which to view the important connections between struggling women and children and their environments, as well as an outlet for mutual support and advocacy.

Women from developing countries pointed to the effects of commercial food production, sweatshop labour, and poverty on their families and their landscapes. They accused white ecofeminists of promoting that exploitation by purchasing goods created as a result of inequity. They also took issue with the appropriation of indigenous cultures and religions for the purpose of advancing a philosophical position. Thus, contemporary ecofeminism must be developed to acknowledge the very real effects of race, class,

ethnicity, and sexuality on a woman's social position. Women involved in environmental justice issues and women representing minority cultures have worked to establish their own sense of ecofeminism to include local cultures and spirituality, a celebration of their roles as mothers and caretakers, and a recognition of the ways in which Western colonization compromised those beliefs.

CONCLUSION:

I think that the second decision here is to establish whether ecofeminism came to be too theoretically oriented and constrained, or if it should have more clearly practical aims and hence to declare itself more openly as a form of political activism. Once again, representatives of these two tendencies are not difficult to find in the already prolific literature arising from the movement. In fact, the transition from the 1970s to the 1980s can be described as a passage from theoretical and abstract pronouncements to more clearly practical vindications and applications of ecofeminist tenets. Nevertheless, this tendency is to make ecofeminists choose, and forcing them to operate with alternatives in this way is certainly dangerous, since it can lead us to think that ecofeminism has been compelled to work with an either/or system of choices, when in fact its main methodological target, at least in terms of its more recent proponents, was precisely the questioning and deconstruction of those traditional oppositions historically found in the Western binary system of thought and that established hierarchical distinctions between pairs such as culture versus nature, men versus women, human versus non-human, reason versus emotion, or theory versus practice.

It is true to say that early ecofeminism still bore the marks of traditional conceptual binary oppositions and that these were used in favour its own gender and ecological concerns. The 1970s saw the appearance of works such as Rosemary Radford Ruether's New Woman/New Earth (1975), Mary Daly's Gyn/Ecology (1978), Susan Griffin's Woman and Nature (1978), and Carolyn Merchant's The

Death of Nature (1980). These authors still operated with dualisms such as woman-nature that worked in opposition to that of menculture. Notwithstanding, they privileged the first of these pairs in an attempt to reconsider and reassess a reverence and respect for nature and for women that, according to their diverse interpretations, had been lost. Thus, in the case of Carolyn Merchant, it was the scientific revolution that fostered the separation of nature from culture and the devaluation of the former as dead, inert, and mechanistic.

Other early ecofeminists perceived the beginnings of the degradation of women and nature in the establishment of patriarchal societies that substituted previous matriarchal cultures, and the replacement of those goddess religions that regarded the earth and women as sacred, by patriarchal male deities who opted for the domination of both nature and women.

The quilt woven by this book is indeed a rich and varied one Each patch depicts its own nuanced ideas and portray specific situations, but the patches are well sewn together. The threads which connect them include a desire to uncover the lives and society, a commitment to action as well as academia, and a pledge to promote pluralism over universalism. Such sentiments have for radical geographers interested in questions of equality, justice, health, well-being and sustainability.

REFERENCES:

- Pramod K. Contemporary Literary and Cultural Theory: From Structuralism to Ecofeminism.
- <u>Https://books.google.co.in/books/about/contemporary_perspe</u> ctives on ecofeminis.
- http://dx.doi./01.1016/S1085-6633(00)88419-3
- http://dx.doi.org/10.1111/dech.1994.25.issue-1
- Kathryn Miles. (October 9, 2018). "Ecofeminism", Retrieved fromhttps://www.britannica.com/topic/eofeminism.

KAZI NAZRUL UNIVERSITY

M.A. 3RD SEMESTER EXAMINATION, 2020 DEPT OF ENGLISH

ASANSOL - 713340



TERM PAPER TOPIC: - A STUDY OF SHIRLEY JACKSON'S "THE LOTTERY" IN THE LIGHT OF MARXIST CRITICISM

NAME :- RAHUL MONDAL

DISCIPLINE :- ENGLISH

COURSE CODE :- MAENGLC304

COURSE NAME :- TERM PAPER I

REGISTRATION NO :- KNU19002646

UNIVERSITY ROLL NO :- 103190331015006

ACKNOWLEDGEMENT

I give my regards to one and all who have been involved with this research work of mine, for making this easier than I had perceived during its initiation. I would, first and foremost like to thank Kazi Nazrul University in general and the Department of English in particular, for letting us to indulge in writing this paper, "A Study of Shirley Jackson's 'The Lottery' in the light of Marxist Criticism" which is very helpful initiative in the shaping of our careers. I would deliver my heartfelt gratitude to our Coordinator Dr. Subhadeep Ray, and my mentor Ms. Jayati Ganguly, for their patience, guidance and faith. It is for them, that I could get encouraged regarding my work related to this topic and have been able to put my thoughts into words. I'm also thankful to all the professors of the department for their constant support. Equally supportive were my parents who left no stone unturned to give this dissertation paper a successful outcome.

Contents

Abstract:	4
Introduction:	5
Chapter: 1	5
1.1 Context:	5
Chapter: 2	7
2.1 Marxist Literary Theory:	7
2.2 Marxist Approach in the story:	8
Conclusion:	12
Works Cited	13

A STUDY OF SHIRLEY JACKSON'S "THE LOTTERY" IN THE

LIGHT OF MARXIST CRITICISM

Abstract:

Shirley Jackson's "The Lottery" is one of the most anthologized, distressful, and

shocking stories of the 1950s America. Generally, the lottery means someone who is rewarded

with money or some exciting prizes. But in this short story lottery represents a tradition or an

old ritual which becomes a tragic incident at the end of the story.

The present study intends to examine the context of the story - if there is any link with

the events of Shirley Jackson's own life or she intentionally made the main character 'Tessie

Hutchinson' commit suicide to express her feelings through the victim's death as the result of

being so much integrated within the structure of the society. It also intends to investigate the

attack on capitalism and contemporary social conditions of Post-World war II America through

the various references used in "The Lottery" by Shirley Jackson. There are so many indications

clearly showing that the short story is an attack on the ideology and social order of the town

making itself an anti-capitalist work.

Based on this, the term paper is divided into two parts. The first part will describe the

possible reasons and social and political context behind writing this type of controversial anti-

capitalist story and the second part will be devoted to the analysis of the traces of Marxism

which we can find in "The Lottery". Hence, through this paper, it is tried to review the story

"The Lottery" in the lights of Marxists approach.

Key Words: Class, Marxism, Ideology, Society

Introduction:

A literary work is a source which reflects a social condition when the work is being written. There are many questions how literature describes the society: its social status, social construction, its economic, social and political administration system and so forth. Thus, the work describes and defines the influence of a literary product in a society through Marxist thinking and vice-versa.

"The Lottery" written by Shirley Jackson is a short story first published on 26th June 1948 in a weekly magazine named 'The New Yorker'. It is one of the most controversial stories written by an American writer. The story gives us a description of an unknown small town in the Post World War America. It is a story about an annual ritual that took place in the month of June in almost every town in America. In this ritual a member of the community was selected through random irrespective of caste, gender, appearance, religion, social class, or family background and then he/she was killed by throwing stones. The inhabitants of the town started to sacrifice humans once a year only to improve their harvest. It was believed is that time that if the people of the town have stopped this ritual, they will have to suffer the consequences.

Chapter: 1

1.1 Context:

"The Lottery" was published after the World War II and near the beginning of the Cold War era. The position of women in United States society in 1945s became an issue of interest in the mid-1900s, with marriage and feminine domesticity depicted as the primary goal for the American woman. As women had been forced out of the labour market by men returning from the military service, many chafed at the social expectations of being an idle stay-at-home housewife who cooked, cleaned, shopped, served their husbands, took care of the family members, and tended to the children. Though Shirley Jackson set her story in an undefined

time and place, a reflection of her own life could also be found in this short story. The author herself had led a painful life of identity crisis and depression from her childhood to her adulthood and even after her marriage.

The idea of women being forced from one position of power to a lower position is clearly shown in the last scene of "The Lottery" when the "winner" Tessie Hutchinson is the one who receives the black dot and is stoned to death. She tries to fight for her life but in the end is overpowered by society's rules and regulations. The actual incident of stoning can be a symbol of the women who fought to keep their jobs and were badgered and criticized by the public. Because people thought that for women the actual place is in their home as a housewife. Here, Shirley Jackson tries to connect herself with the character 'Tessie Hutchinson' in terms of power, position, and struggle for her own against the patriarchal and capitalist society. The author too sacrificed her writing, her passion, her dreams to fulfil the needs of her family. But her family never felt that sacrifice. She fought for her identity. She struggled to make her position affirm in the society just like her husband has.

An additional aspect of division demonstrated during the 1940s was once a woman was married, she took her husband's name and was seen as becoming part of his family, but the woman's family is to some extent tossed to the side and disregarded. This is expressed in the story when Tessie Hutchinson questions why married daughters are only able to pull for their husband's families but not for their own families: "daughters draw their husband's families, Tessie, you know that as well as anyone else" (Jackson). Because in a patriarchal society, women are considered subordinate to men because of their position in the family and the society.

There are two links that can be found between the writer's own experiences and the picture of society she tries to depict in her story "The Lottery". **Firstly**, the town as described in the story seems to be alike to a rural area in which Shirley Jackson lived when she took down

the story. It is believed that Jackson modelled the town of her story after North Bennington in Vermont where she and her husband started living after their marriage in 1940. **Secondly**, in the short story town's people's violence may have its origin in an incident from Shirley Jackson's own life. She wrote the story after she had been attacked with stones by some school children while she had been going home from her workplace.

In 1948 issue of the San Francisco Chronicle Jackson explained her reasons behind taking down this short story:

"Explaining just what I had hoped the story to say is very difficult. I suppose, I hoped, by setting a particularly brutal ancient rite in the present and in my own village to shock the story's readers with a graphic dramatization of the pointless violence and general inhumanity in their own lives." (Haven).

And how was the story written?

According to Jackson, speaking at a lecture, "I had the idea fairly clearly in my mind when I put my daughter in her playpen and the frozen vegetables in the refrigerator and, writing the story, I found that it went quickly and easily, moving from beginning to end without pause. As a matter of fact, when I read it over later, I decided that except for one or two minor corrections, it needed no changes, and the story I finally typed up and sent off to my agent the next day was almost word for word the original draft." (Haven)

Chapter: 2

2.1 Marxist Literary Theory:

Marxism literary theory comes from the philosophical concept of Marxism, which is proposed by Karl Marx, a German Philosopher. Marx reverses this formulation and argues that all mental (ideological) systems are the products of real social and economic existence. The material interests of the dominant social class determine how people see human existence,

individual and collective. Legal systems, for example, are not the pure manifestations of human or divine reason, but ultimately reflect the interests of the dominant class in particular historical periods (Raman Selden).

The main aim of Marxism is to bring about a classless society, based on the common ownership of the means of production, distribution, and exchange. The simplest Marxist model of society sees it as constituted by a base (the material means of production, distribution, and exchange) and a superstructure which is the 'cultural' world of ideas, art, religion, law, and so on. The essential Marxist view is that the latter things are not 'innocent' but are 'determined' by the nature of the economic base. This belief about culture, knows as economic determination, is a central part of the traditional Marxist thinking (Barry).

In regard to ideology, Marx thinks that as the base determines the superstructure; it essentially holds up the ideologies of the base. Ideologies are the changing concepts, values and feelings through which each and every person experiences their societies. They put forward the dominant ideas and values as the beliefs of their society, thus preventing everyone from discovering exactly how the society functions. Marxist critics, in this respect, interpret literature in terms of ideology. Writers who show sympathy to the working classes or lower classes and their struggle are admired favorably and writers who support the ideology of the dominant or powerful classes are disgraced. Naturally, critics of the Marxist school differ in breadth and sympathy the way other critics do. Marxist criticism is materialist, so it has more in common with the ideas that focus upon how literature functions within social, political, and economic structures, than it does with theories that focus only upon the text.

2.2 Marxist Approach in the story:

If someone looks at the title of the story, he or she can easily say that it is a story about a winner who receives a positive response or a reward. But he will be shocked when he reaches at the end after going through the entire story. Here, Jackson's story ends not with a winner but

with a loser who is stoned to death by the townspeople and even her own children. Now if we go through the short story very carefully and deeply, we can find that there are so many theories like Marxism, Psycho-Analytic criticism, Feminism that we can discuss.

Basically, Marxism literary theory, focuses to change the whole world from a place of partiality, hatred, and disagreement due to class struggle which is caused by the dominant classes to classless society where property and opportunity are always available for all the individuals. Originated and developed by Karl Marx, Marxism literary theory then conveys its aim through the literature, as a cultural production, and as a form of ideology, one that validates the power, the position and the status of the dominant classes. Karl Marx criticized the unfair treatment with the working classes, or proletariat, by the capitalist or dominant classes who were at that time the owners of the mines, factories, and other resources of the nation through the literary work in the nineteenth century.

Shirley Jackson's "The Lottery" shows us how the ruling class or dominant class in a society can control the lower class or the working class through fear and subtle manipulation of the proletariat. In the short story "The Lottery" there is a tradition which involves the New England township people to select a winner and therefore, to be selected as a winner for a lottery. And finally, the winner or the victim will be stoned to death. In the short story there is a character named Mr. Summers who control the whole process from the beginning to the end. It is his responsibility to lead the lottery. For example, when Tessie Hutchinson suggests her daughter to be considered as a member of the Hutchinson family in the second trial of the lottery, it is Mr. Summers who says that "daughters draw their husband's families, Tessie, you know that as well as anyone else (Jackson)". So, in this way he represents the dominant classes who owns all the powers of that time to operate the society. In addition, the women in that society are low in status. They have no power and only the men in their families can pick the lottery for the families and if the man of the family is absent, his son represents him instead

of the wife. Just like in a capitalist society, people who have no power have no say in the affairs of the society, which is left to the powerful few. Moreover, the site of the lottery which is between two buildings – the post office and the bank – represents the political and economic power of the government and those who are in power like Mr. Summers and Mr. Graves.

Based on the concept of Marxism, "The Lottery" is considered as an ideological mechanism; that is to say it serves to strengthen the township people's hierarchical social order by establishing an unconscious fear that if they don't follow the order, they might be the victim in the next lottery. Capitalism is the main concept or the ideology of the story. There are so many instances that prove the town a modern capitalist society. Mr. Summers who is the owner of the town's largest business which is coal business and who is also the mayor of that town: "The lottery was conducted – as were the square dances, the teen club, and the Halloween program – by Mr. Summers who had time and energy to devote to civic activities. He was a round-faced, jovial man and he ran the coal business (Jackson)". Then there is Mr. Graves who is the postmaster of that town regarded as the second most powerful government official: "The postmaster, Mr. Graves, followed him carrying a three-legged stool (Jackson)". And finally, there is Mr. Martin who has economically advantageous position in the town as he is the grocer of the town. These three men, known as the most powerful men in the town, conduct the lottery. When the lottery is not being conducted the old black box is kept in one of their homes or the places of business: "The rest of the year, the box was put way, sometimes one place, sometimes another; it had spent one year in Mr. Graves's barn and another year underfoot in the post office, and sometimes it was set on a shelf in the Martin grocery and left there (Jackson)".

Another instance of Marxist criticism lied in the participation rules created by the ancestors for the lottery. It seems to play a vital role in the lottery. First of all, these rules are made only for the common people of the town. Those rules are not applied to the upper classes

of the society. Because they economically and politically control the whole town and also, they are the administrator of that town as well as of the lottery and they have no chance of being victims of stoning: "Who is it?" "Who's got it?" "Is it the Dunbars?" "Is it the Watsons?" "It's Hutchinson. It's Bill," "Bill Hutchinson's got it. (Jackson)". From the above quote we can say that the two families Dunbars and Watsons are not the most powerful in the town, if they were then why did not ask whether the Graves or the Summers had it? So, in that sense those rules show us who has and who does not have the authority in the town's hierarchical order. It determines the process of selection in the lottery. The towns people are made to believe that it is democratic, and everyone gets equal chance of selection. It is like a communist illusion which is a conceptual effect that keeps the town's people from criticising the social class structure or the ruling class of the town.

It is mainly a story about an inhuman yearly tradition of a town and its effects and consequences. "The Lottery" presents a weakness in human individuals. The town has been celebrating such an inhuman ritual for many years with no questions asked and its main motive was to carry on the old ritual. "Lottery in June, corn be heavy soon. There's always been a lottery (Jackson)," old man Warner says. "Nothing but trouble in that, pack of young fools (Jackson)" he says when some people start talking about quitting the tradition: "Some places have already quit lotteries" (Jackson). Tessie Hutchinson who is a housewife shows her discordance with the process of the lottery when her husband is going to choose the lottery for her. And finally, she was stoned. In stoning Tessie, the villagers treat her as a scapegoat of a rebellion against the rules. Though some townspeople show some fear of the tradition by saying; "Don't be nervous Jack, take your time, son (Jackson)", nevertheless not a single person openly expresses fear or disgust towards the lottery instead of enthusiasm.

"The Lottery" is filled with symbols and references. In her short story "The Lottery," author Shirley Jackson uses several objects such as the lottery itself, the black box, stones and

character names to represent something more than just simple things or objects. These objects and symbols are woven together to paint a bleak picture of a small town that is blindly following an old tradition even though most of the people know nothing about it, nor do they really care about how it started. Jackson effectively uses these symbols to help the reader see the greater tragedy and danger in society when people blindly do something – either for good or bad – that everyone else is doing just because it's a tradition. This story is in many ways a parable more than a traditional story. A society so mired in its traditions that it has lost the ability to even look at the reasons for those traditions, but instead follows them blindly even when they hurt its citizens. The Lottery is a metaphor for the unconscious ideological mechanism of scapegoat. In choosing Tessie through the lottery, Jackson has attempted to show us whom the village might have chosen if the lottery had been in fact an election. Marxism, in this respect, reminds the class people to give a chance for women in taking part to eliminate the bigotry and the oppression.

Conclusion:

Marxism literary theory is used to review a literary work based on class struggle. It can be regarding two binary oppositions like the 'powerless' to the 'powerful' / 'lower class' to the 'higher class' / 'the people' to the 'government' and so on. "The Lottery" is a short story about the oppression committed by dominant class society to the classless society, in terms of fulfilling the needs. As a whole it is a great example of what happens when society is radically divided between two classes — high and low or Powerful and Powerless. When the wealthy gains absolute power, their tendency is to rule over the lower-class people through manipulation and fear. By characterizing the dominant classes and the lower classes Shirley Jackson perfectly portrayed the class struggle in the mid -1900s American society.

Works Cited

- Barry, Peter. "Marxist Criticism." *Beginning Theory An Introduction to Literary and cultural theory*.

 Oxford: Manchester University Press, 2018 Indian Edition. 159-161.
- Contributors, Wikipedia. *Shirley Jackson*.

 en.wikipedia.org/w/index.php?title=Shirley Jackson&oldid=1006757070.
- Hamadi, Lutfi. "The Concept of Ideology in Marxist Literary Criticism." *European Scientific Journal* 13.20 (2017): 154-168. eujournal.org/index.php/esj/article/view/9653.
- Haven, Cynthia. *The Book Haven-Cynthia Haven's blog for the written word*. 24 July 2013. bookhaven.stanford.edu/2013/07/shirley-jacksons-the-lottery-it-wasnt-as-easy-as-sheclaimed/.
- Heller, Zoe. *The Haunted Mind of Shirley Jackson*. 10 October 2016. www.newyorker.com/magazine/2016/10/17/the-haunted-mind-of-shirley-jackson.
- Jackson, Shirley. "The Lottery." *The Lottery and Other Stories*. New York: Farrar, Straus and Giroux, 1949, 217.
- Nayar, Pramod K. "Marxisms." *Contemporary Literary And Cultural Theory: From Structuralism To Ecocriticism*. Pearson Education India, 2010. 178-179.
- Raman Selden, Peter Widdowson, Peter Brooker. *A Reader's Guide to Contemporary Literary Theory*. Great Britain: Pearson Education Limited, 2005. 82-83.
- Suwardi, Albertus. "A Marxist Interpretation of Shirley Jackson's 'the Lottery'." *UII Journal of English and Education*, vol. 4, no. 2, Dec. 2010, pp. 91-98, DOI:

 doi.org/10.20885/jee.vol4.iss2.art8
- "Marxist Criticism on The Lottery by Shirley Jackson." *IvyPanda*, 25 Feb. 2021, ivypanda.com/essays/marxist-criticism-on-the-lottery-by-shirley-jackson/.

Project Report of BBA Department

A Project Report

On

"Human Resource Development"

Degree of Bachelor in Business Administration 2021-2022

Under the Guidance of:

Submitted By:

Kajal Goswami

Debjani Pyke

University Enrollment No:

1031805128007013



Asansol Bidhan Chandra College, Kazi Nazrul University

Certificate

This is to certify that Miss. Debjani Pyke studying in BBA 6th semester of B. C. College has successfully completed this project entitled "Study of Training and Development of Employees in Indorama Synthetics Ltd."

He was very sincere and honest in his work. We wish him all the best for future endeavors.

Mr. Kajal Goswami

Project Guide

Declaration

I hereby declare that project entitled "Study of Training and Development of Employees in Indorama Synthetics Ltd." is a bonafied and authentic record of work done by me under supervision of Mr. Ajay Dhobel during academic session 2020-2021.

The work presented here is not duplicated from any other source and also not submitted earlier for any other degree/diploma to any university.

I understand that any such duplication is liable to be punished in accordance with the university rules.

Place: Asansol

Miss. Debjani Pyke.

Acknowledgement

It is my profound privilege at acknowledge with deep sense of gratitude and ineptness towards my project guide Mr. Kajal Goswami at Asansol Bidhan Chandra College for her valuable guidance.

My sincere thanks to Mr. Arvind Jain (Asst. VP) for giving me a chance to do project at Indorama at Mr. Ajay Dhoble (Manager Human Resource) for his extensive co- operation.

My special thanks to staff members of Indorama who helped me during this project work. I am also thankful to the management of Indorama who has given their full cooperation in this study.

Debjani Pyke

Index

Serial no.	MATE MARKETON	
1.	Introduction	1
2.	Training and Development	3
3.	Company profile of Indorama synthetics	16
4.	Objective of the project	18
5.	Training and Development at Indorama Synthetics (India) Ltd.	19
6.	Research methodology	22
7.	Learning during SIP	24
8.	Conclusion	25
9.	Recommendation and suggestion	26
10.	Bibliography	27
11.	Annexure	28

Introduction

Human Resource Development is an organized learning experience aimed at matching the organizational need for human resource with the individual need for career growth and development. It is a system and process involving organized series of learning activities designed to produce behavioral changes in human beings in such a way that they acquire desired level of competence for present or future role.

Human resource are the most important assets of an organization. Its objective is the maintenance of better human relations in the organization by the development, application and evaluation of policies, procedures and program relating to human resources to optimize their contribution towards the realization of organizational objectives. It is concerned with getting better results with the collaboration of people.

Introduction of the topic

One of the most talked subjects in corporate circles, in recent times is how to optimize the contributions of human resources in achieving organizational goals. An efficient and satisfied workforce in the most significant factor in organizational effectiveness and marginal excellence. But experience in business and service organizations however indicate that management, comparatively speaking, bestow more time and attention to policies and systems relating to production, technology, investment, inventory, marketing, etc. than to human resources.

Compulsion of modern business environment is however promoting corporate managements to systematically review their current attitudes, beliefs and policies towards human resources for they contribute most significantly to the survival and growth of organization. Enlightened and progressive managements have therefore come to believe that people are not problems but opportunities. Training and Development activities are important part of exploring these opportunities.

Training and Development activities are designed to impart specific skills, abilities and knowledge to employees. Training is a planned effort by on organization to facilitate employee's learning of job-related knowledge and skills for the purpose of improving performance. Development refers to learning opportunities designed to help employees grow and evolve a vision for future.

1. Define Training. What is the importance of training

Training is the process of increasing the knowledge and skills for doing a particular job. It is an organized procedure by which people learn knowledge and skill for a definite purpose.

<u>Importance of Training:</u> - A well- planned and well- executed training can provide the following advantage:

- Higher Productivity: Training helps to improve the level of performance.
 Trained employees perform better by using better method of work.
- ii. <u>Better Quality of Work</u>: In formal training the best methods are standardized and taught to employees. Uniformity of work methods and procedures helps to improve the quality of product or service.
- iii. <u>Less Learning Period</u>: A systematic training program helps to reduce the time and cost involved in learning. Employees can more quickly reach the acceptable level of performance.
- iv. <u>Cost Reduction</u>: Trained employees make more economical use of materials and machinery. Reduction in wastage and productivity helps to minimize cost of production.
- Reduced Supervision: Well trained employees tend to be self-reliant and motivated. They need less guidance and control. Therefore, supervisory burden is reduced.
- vi. Low Accident Rate: Trained employees adopt the right work methods and make use of the prescribed safety devices. Therefore, the frequency of accident is reduced
- vii. Organizational Climate: A sound training program helps to improve the climate of an organization. Industrial relations and discipline are improved.

2. Distinguish between Training and Development

	TRAINING		DEVELOPMENT
Def: - i.	Training is a short-term learning process in which employees get an opportunity to develop skill, competency and knowledge as per the job requirement.	Def: -	
îi.	TERM: - It is a short-term process.	ii.	It is a long – term process.
iii.	Focus: - Training focusses on developing skill and knowledge for the warrant job.	iii.	Development focusses on developing knowledge, understanding and competencies for overcoming with future challenges.
iv.	Orientation: - Training is specific job- oriented.	iv.	Development is career- oriented.
Y 1.	limited scope.	V	Its scope is comparatively winder then training.
Vi.	Motivation: - Trainer	vi	Motivation: - Self.
vii.	Objective: - To improve the work performance of the employee.	vii.	To prepare employees for future challenges.
viii.	Number of Individuals: - Many	viii.	Number of individuals: - Only one.
ix.	Aim: - Specific job related.	ix	Aim; - Conceptual and general knowledge related.

3. Explain the needs for Training

Training is needed for the following reasons -

- Job Requirements: Employees selected for a job might lack the qualifications required to perform the job effectively. New and inexperienced employees need detailed instruction for effective performance on the job.
- Technological Changes: Technology is changing very fast. Now, automation and mechanization are being increasingly applied in offices and inservice sector. Increasing us of fast-changing technologies requires training into new technology.
- iii. Organizational Validity: In order to survive and grow, an organization must continually adept in self to the changing environment. An organization can build up a second line of commend through training in order to meet its future need for human resources.
- iv. <u>Internal Mobility:</u> Training becomes necessary when an employee moves from job to another due to promotion and transfer. Training is widely used to proper employee for higher level jobs.

4. Explain the issues in identifying training needs

All training activities must be related to the specific needs of the organization and the individual's employees. A training program should be launched only after the training needs are assessed clearly and specifically. Training needs can be identified through the following types of analysis.

Organizational Analysis: - It involves a study of the entire organization in terms of its objectives, its resources, resource allocation and utilization. Organizational analysis consists of the following elements.

- Analysis of Objectives: This is a study of short- term and long- term objectives and the strategies followed at various levels to meet these objectives.
- Resource Utilization Analysis: How the various organizational resources are utilized is the main focus of this study.
- iii. Organization Climate Analysis: The prevailing climate of an organization reflects the members attitude. It also represents management's attitude towards employee development.
- iv. <u>Environmental Scanning</u>: Here the economic, political, socio-cultural and technological environment of the organization is examined.

<u>Task or Role Analysis: -</u> It is a systematic and detailed analysis of jobs to identify job contents, the knowledge, skills and the work behavior. On the part of the job holder, particular attention should be paid to the task to be performed.

Manpower Analysis: - In this analysis, the persons to be trained and the changes required in the knowledge, skills and aptitudes of an employee are determined.

- First of all, it is necessary to decide whether performance and training is needed.
- · Secondly, it is determined whether the employee is capable of being trained.
- Thirdly, the specific areas in which the individuals require training.
- Lastly, whether training will improve employee's performance or not.
 Other alternatives to training i.e. modification in the job, new process, etc.

5. Discuss the different training methods

Training methods are generally classified by the location of instruction. The different types of training methods-

On the Job Training: - Under this method the trainee is placed on a regular job and taught the skills necessary to perform it. The trainee learns by observing and handling the job, So, it is called "Learning by Doing". Several methods of on the job training are as follows:

- Job Instruction Training: It is used primarily to each worker how to do their current job. A trainer, supervision acts as the coach. The JIT involves the following steps:
- The trainee receives an idea of the job, its purpose and its desired outcomes with a clear focus on the relevance of training.
- ii. The trainer demonstrates the job in order to give the employee a model copy.
- iii. Next the employee permitted to copy the trainer's way.
- iv. Finally, the employee does the job without supervision. Merits:
- The main advantage is that the trainee learns on the actual machine in use and in the real environment of the job.
- ii. This method is very economical.
- The trainee learns the rules, regulation and procedures of the job by observing their day- to- day application.
- iv. This is the most suitable method for teaching knowledge and skills. Demerits:
- i. The trainee finds it difficult to concentrate due to noise in actual workplace.
- The trainee may cause damage to costly machines and materials.
 In spite of the above disadvantage, JIT is the most widely used and accepted methods of OJT.
- Coaching: Coaching is the type of daily training and feedback given to
 employees by immediate supervisors. It involves a continuous process of learning by
 doing and answers questions, he offers a model for trainees to copy, conducts lot of
 decision-making meeting with trainees.
- Mentoring: Mentoring is a relationship in which a senior manager in an
 organization assumes the responsibility for grooming a junior person. In a
 work situation such mentoring can take place at both formal and informal
 levels.
- Job Rotation: It involves movement and transfer of trainee from one position to another position on some planned basis. The objective of job rotation is to broaden the knowledge, skills and outlook of trainees.
- Committee Assignments: In this method, the trainees are asked to solve
 an actual business problem. The trainees have to work together and offer
 solution to the problem. Assigning talented employees to important
 committees can give these employees a broad experience and can help them to
 understand the real problem.

Off-the-Job-Training: - Under this method, the trainee learns outside the job and devotes whole time on learning. The different methods off- the- job-training are:

- Vestibule Training: In this method, a training center is called vestibule is set up and actual job conditions are duplicated in it. Experts trainer trains the employees with the help of equipment and machines.
 Merits:
- The main advantage of vestibule training is that the trainee can concentrate without disturbance of the workplace noise.
- The interest and motivation of the trainee are high as the real job conditions are duplicated.
- Correct method can be taught by the trained instructor who knows how to teach.
- iv. It permits the trainee to practice without fear. Demerits:
- i. Vestibule training is highly expensive.
- The training situation is somewhat artificial and the trainee does not get a feel of the real job.
- Separation of training from the supervisors may lead to problem in the organization.
- Apprenticeship Training: In this method, theoretical instruction and practical learning are provided to trainees in training institutes. Generally, a stipend is paid during the training period.
 Merits:
- i. The main advantage of this method is that it combines theory and practice.
- ii. The trainee acquires skills which are valuable in job market. Demerits:
- i. It is time consuming and expensive.
- Many persons leave the training midway as the period ranges one year to five years.
- Classroom Training: Under this method, training is provided in company classrooms case studies, group discussion and audiovisual aids are used to explain knowledge and skills to the trainees. It is useful for orientation and safety training programs.
- 4. <u>Internship Training:</u> It is a joint program of training in which educational institutions and business firms co-operate. Selected candidates carry on regular studies for the prescribed period. This method of training is used in professional studies such as MBBS, CA, MBA, etc.
- E- Learning: Business firms are using electronic technology for training in modern times. E-Learning methods include training thought CD-ROM, Internet and Intranet, etc. E-Learning makes use of social welfare such as



6. Define Management Development or Executive Development. What is the nature of Executive Development

Executive Development or Management Development is a systematic process of learning and growth by which managerial personnel going and apply knowledge skill, attitudes and insights to manage the work in their organization effectively and efficiently. It is an educational process through which executives and conceptual and theoretical knowledge and managerial skills in an organized manner. Management Development involves relating experience to learning.

Features/ Natures of Executive Development: -

The features/ natures/ characteristics of ED may be stated as follows:

- It is an ongoing or never- ending process rather than a one- shot affair. It
 continues throughout an executive's entire professional career because there is
 end to learning.
- Executive Development (ED) is a planned and organized process of learning rather than a trial and error approach.
- 3. ED is a long-term process as managerial skills cannot be developed overnight.
- 4. ED is guided self- development. An organization can provide opportunities for development of its present and potential managers, But the image for learning has to come from the executive himself. It is possible only when the individual has the desire to learn and practice what he learns. No amount of coercion can lead to development.
- ED aims at preparing managers for better performance and helping them to realize their full potential.

7. Explain the objectives of Executive Development/ Management Development

Executive Development aims at achieving the following objectives:

- i. To improve the performance of managers at all levels in their present jobs.
- ii. To sustain good performance of managers throughout their careers by exploiting their full potential i.e. to prepare managers for higher jobs in future.
- iii. To ensure availability of required number of managers with the needed skills so as to meet the present and anticipated future needs of the organization.
- iv. To prevent obsolescence of executives by exposing them to the latest concept and techniques in their respective areas of specialization.
- To replace elderly executives who have risen from the ranks by highly competent and academically qualified professionals.
- vi. To provide opportunities to executives to fulfill their career aspirations.
- vii. To ensure that the managerial resources of the organization are utilized optimally.

8. Explain the importance of Executive Development/ Management Development

Executive Development is necessary for the following reasons:

- The size and complexities of organization are increasing day to day. Managers need to be developed to handle the problems of giant and complex organization in the face of increasing competition.
- ii. The rapid rate of technological and social change in society requires training of managers so that they are able to cope with these changes. Automation, cutthroat competition, growth of new markets are the major problems that are to be handled.
- Business and industrial leaders are increasingly recognizing their social and public responsibility. Executive Development is required to broader the outlook of managers.
- iv. Laboure Management relations are becoming increasingly complex. Managers requires new and greater skills in collective bargaining, union negotiation, grievance redressal, etc. More competent managers are needed to manage the modern workforce.
- v. M. D programs are required to train and develop professional managers.
- vi. Managers need education and training to understand and adjust to changes in socio- economic forces, without M. D programs executives may become obsolete. Managers will not be able to survive in future unless they keep pace with modern management education, research, principle and practices.
- vii. Management of public utilities, state enterprises and civic bodies is being professionalized in order to improve operational efficiency.
 No organization can be successful in the long run without a planned approach to the development of its managerial persons. In the word of P. F. Ducker-"An institution that cannot produce its own managers will die".

9. Methods and Techniques of M. D Programs or Types of M. D Programs

Various methods of M. D may be classified into two broad categories:

On the Job Methods: - On the job training is most suitable when the aim is to improve on the job behavior of executives. It includes the following:

 Coaching: In this method the superior guides and instructs the trainee as a coach. The coach sets mutually agreed upon goals, suggests how to achieve these goals.

Merits: Coaching method offers following advantages:

- i. It is learning by doing.
- Every executive can coach his sub- ordinates even if on executive development program exists.
- iii. Periodic feedback and evaluation are a part of coaching.
- It is very useful for orientation of new executives and for developing operative skills.
- v. It involves close interactions between the trainee and his boss. However coaching method suffers from the following limitations/ Demerits:
- i. It tends to perpetuate current managerial styles and practices in the organization.
- ii. It requires that the superior is a good teacher and guide.
- iii. The training atmosphere is not free from the worries of daily routine.
- iv. The trainee may not get sufficient time to make mistakes an earn from experience.
- 2. <u>Understudy</u>: An understudy is a person selected and being trained as the heir apparent to assume at a future time the full duties and responsibilities of the position presently held by his superior. The superior routes much of the department work through the junior, discusses problem with him and allows him to participate in the decision-making process as often as possible.

Merits: Understudy method provides many advantages-

- The trainee receives continuous guidance from the senior and gets the opportunity to see the total job.
- ii. It is practical and time saving due to learning be doing.
- iii. The trainee takes interest and shares the supervision's workload.
- iv. The junior and the senior come closer to each other.
- It ensures continuity of management when the superior leaves his position.
 <u>Demerits</u>: Understudy method, however suffers from the following disadvantages-
- It perpetuates the existing managerial practices.
- As one employee is identified in advance as the next occupant of a higherlevel managerial position, the motivation of other employees in the unit may be affected.
- The sub- ordinate staff may ignore the understudy and treat him as an intruder without clear authority and responsibility.

- iv. Under an overbearing senior, the understudy may lose his freedom of thought and action. The success of this method depends upon the teaching skills and cooperation of the superior with whom the understudy is attached.
- Position Rotation: It involves movement or transfer of executives from one position or job to another on some planned basis. Position rotation is also called Job Rotation.

Merits: Job rotation method offers the following advantages-

- i. It helps to reduce monotony and boredom by providing variety of work.
- ii. It facilitates inter- department co- operation and co- ordination.
- iii. It infuses new concepts and ideas into elder personnel.
- Executives get a chance to move up to higher position by developing them into generalists.
- v. Best utilization can be made of each executive's skills.

Demerits: This method suffers from the following limitations-

- i. Job rotation may cause disturbance in established operations.
- The trainee executives may find in difficult to adjust himself to frequent moves.
- The new incumbent may introduce ill-conceived and hasty innovations causing loss to the organization.
- iv. It may cause jealousy and friction due to the game of musical chairs.
- v. Job rotation can cause class distinctions and mis- understanding.
- It may upset family and home life when transfers are made to different geographical areas.
- Multiple Management: Under this method, a junior broad of young executives is constituted. Major problems are analyzed in the junior board.

Advantages: This method offers the following advantages-

- The participants gain practical experience in group decision making and team work.
- The committee or board contributes to the productivity and human relations in the organization.
- iii. The methods help to identify executive talent.
- iv. It is relatively inexpensive method.

Disadvantages: this method suffers in the following limitations-

- i. Specific attention to the developmental needs of executives is not possible.
- ii. The method is not suitable for lower level executives.
- iii. The discussion in committees and boards often degenerate into academic debates.
- iv. There is a lack of commitment on the part of the participant.

Off the Job Method: -

Lectures: These are formally organized talks by an instructor on specific topics.

Merits:

- It is a simple and inexpensive way of imparting knowledge on a particular topic.
- ii. A large number of audiences can be benefitted from this method.
- iii. There could be a speedy interchange of ideas on a specific topic.
- iv. The method passing attention to the reactions of the audience. Demerits:
- Lecture is a one-way communication. There is no participation and feedback from the audience.
- ii. The audience losses attention quickly as they are passive listeners.
- It requires a great deal of preparations and speaking skill for which executives may lack time.
- The presentation of material has to be geared to a common level of knowledge.
- Case-Study Method: Under this method, a real or artificial business problem is presented to the trainees. They are required to identify and analyze the problem.
 Merits:
- i. It promotes analytical thinking and problem-solving skills.
- It encourages open mindedness and provides a means of integrating knowledge.
- The trainees become aware of managerial concepts and processes and their application to specific situations.
- iv. Detailed descriptions of real-life situations help to create interest of trainees. <u>Demerits</u>: It suffers from the following limitations-
- i. A case may degenerate into a dreary history undermining analytical reasoning.
- ii. It may suppress the critical faculties of mediocre trainees.
- iii. The cases may be used indiscriminately as permanent precedents.
- iv. It is time taking and expensive to prepare good case studies.

About Indorama Company

Indorama, the giant textile ltd. Company ranks 15th globally and is the 2nd largest textile company in India. The history of this successful company being with the establishment of the Ashok Textile Industry (P) Ltd, in Nepal in the year 1969. The group was founded by Mr. M. L. Lahiya with the establishment pf PT. Indorama Synthetics in Indonesia. This world-renowned group was then extended to Thailand, Srilanka, and

This world- renowned group was then extended to Thailand, Srilanka, and India.

In India the first spinning mill was set at Pithampur, which manufactured Synthetic yarns with a capacity of 21,120 Spindles.

In the year 1992 the group came in Butibori, Nagpur with its new plant, which actually started functioning in the year 1994. The subsidiaries of IRSL are also sent in the Butibori industrial area. These include the text print overseas Ltd, and two units of Unsworth viz, Woolworth Ind. Ltd, and Ebsworth Ind. ltd. As per memorandum and articles of Association, the Board of Director of the company shall consist of not more than 12 Directors. The present Board comprise of 9 Director of whom 3 belong to the promoter and 4 are outside professionals, one nominee each of IFCI and MPAVN.

Products: -

The company is basically producing five different products: -

- 1. PSF: Polyester Staple Fiber.
- 2. POY: Partially Oriented Yarn.
- 3. DTY: Draw Textured Yarn,
- 4. FDY: Fully Draw Yarn.
- PC: Polyester Chips.

Raw Materials: -

Following are raw materials used: -

- 1. Purified terephthalic acid. (PTA)
- Mono ethylene glycol. (MEG)
- 3. Viscose staple fiber
- 4. Polyester staple fiber
- Polyester filament yarn

Area of Export and Awards: -

Indorama export its products mainly to Germany, Portugal, Greece and Turkey, UK, Italy. The company has been awarded national Export Award from the President of India for tis outstanding performance in the field of exports, on the year 1997-1998. In 1997 company also received "Niryat-Shri" award from the Februation of International Export Organization. The company has also been receiving the SRTECP Award for overall export for ninth year running. The company has also been awarded by the ISO-9002 certificate by SGS, UK, for its quality performance.

Objectives of the project

The project is entitled as, "Study of Training and Development of employees in Indorama synthetics (India) Itd. Butibori," So, the basic objectives of the project is as follows: -

- To acquire a thorough knowledge base on subject of Training and Development.
- To study how Training and Development programs are undertaken in the organization.
- To know process of Training and Development at Indorama synthetics (I) ltd.
- · To study the induction program at IRSL.
- To study the effectiveness of Training and Development in the organization.
- To measure the satisfaction level of employees regarding training and development.

Training and Development at Indorama Synthetics (India) Ltd.

Training is the process of increasing the knowledge and skills for doing a particular job. It is organized procedure by which people learn knowledge and skill for a definite purpose. The purpose of training is basically to bridge the gap between jobs basically to bridge the gap between jobs requirement and present competence of an employee. Training is closely related with the education and development.

Employee Training is distinct from management development. Training is the short-term process utilizing a systematic and organized procedure by which non-managerial personnel learn technical and mechanical operations of machines. It for short duration and for specific job-related purpose.

Development is the long-term process utilizing a systematic and organized procedure by which managerial personnel learn conceptual and theoretical knowledge for general purpose. It involves philosophical and theoretical educational concept and it is designed for manager.

The IRSL provides the training session to every level of employee in the organization. It begins from manager level to the worked level

Even the new fresher including Management Trainee (MT's) and General Engineering Trainee (GET's) gets the training.

Training Program

The training program is given at IRSL at every month according to the training calendar is being schedule. The induction program at IRSL is normally of 6 months. It is designed as per the departmental requirements.

It the beginning of this program, the employee is required to fill a particular from. This from contains his basic information. The induction program for the employee is designed after studying this from, taking into consideration his background, areas of interests, weaknesses, strengths etc.

Normally, Butibori is the only center for induction at IRSL. Employees from different place are trained at Butibori plant. To begin with the induction the very first thing is to develop amongst these employees, a feeling of togetherness. For this, these employees are given classroom training for about a month. Various department come to the class room to deliver lecture. During these classrooms training and employees get familiar and friendly with each other. To strengthen the feeling of togetherness and develop a sense of belonging groups are formed in the classroom. These groups are given various tasks and intergroup competitions are conducted. Thus, they are kept busy all the time.

In the evening these employees are taken for plant visit. Outing is also planned to frame people in the area. During this one-month training examinations business games, presentations are taken after this 1 month.

Here the GET's and MT's are taken to different units. In this training they learn the setup of the company. Until this rotational training the placement of the candidates is not disclosed. Placement are decided on completion of the rotational training. At placement branch again the candidate is sent to different department. This may take 2-4 months. Then they are back to their respective department. No leaves are allowed during the 6 months of induction period. After the completion of induction period a week's leave is permitted before joining.

The difference between the induction of GET's and MT's is that the MT's have to go deeper into the management part than the technical part.

At the end of the induction a report and feedback have to be submitted by the employee.

Induction of the GM and above level includes only the visit to different people. Induction program for workers is restricted to his department and place at work.

Behavioral Training in Indorama Synthetics (India) Ltd.

The procedure for imparting based on organizational needs to employees in Indorama are as follows: -

Organizational training needs: - Training needs based on organizational needs will be identified by the manager using training needs identification form. The base for such training is organizational requirements, change in system, procedure.

Planning and Organizing Training programs: - The HRD will make plan for training program based on needs of the firm. This may include training related to product image, process change, fire and safety, environmental change etc.

Specific Training Needs Through Respective Departmental

Heads: - Based on training plan, training programs will be organized inhouse or outside faculty. Participant may also be sent for outside training programs for specific training needs through respective departmental head. For the purpose of organizing in-house training program, the department can maintain a list of faculties available in the company. This list will serve as a guideline document. Records of training programs conducted will be maintained.

Evaluation of Training Programs: - The HRD will monitor progress on training needs collected with respect to plan. The evaluation will be done and record will be maintained for each employee to whom training has been imparted.

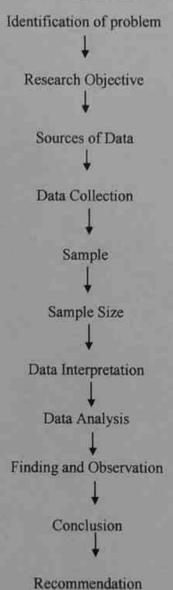
Measure of Effectiveness: - The measure of effectiveness of training programs is done in following ways:

Overall improvement of individual. Fulfillment of firm's goals. Knowledge Enrichment. Enhancement in Employee Satisfaction Index. Feedback obtained from the employees.

Research Methodology

Research in common parlance refers to the search for knowledge. It can be also defined as a scientific and systematic search for pertinent information on specific topic. Infect, search is an art of scientific investigation. In simple terms, research means, 'a careful investigation or enquiry especially through search for new facts in any branch of knowledge.'

Logical Flow of Research is as follows



Research Design

Research design can be thought of as the structure of research. It is the glue that holds all the elements in a research project together. Research design is a vital part of the research study. It is the logical and systematic planning and directing of piece of research. It is the master plan and blue print of the entire study.

Sources of Data: - The sources of the data are as follows:

- i. Primary Data: -
- Internal data about working of HR department gathered from organization.
- · Interview.
- Observation.
- Sufficient data collected through feedback forms by the employees.
- ii. Secondary Data: -
- · Magazines, journals, brochures, etc.
- · Website of the company.
- Books.
- · Earlier researches on similar topic.

<u>Samples:</u> - we always have to work with a sample of subjects rather than the full population. But people are interested in the population, not the sample. To generalize from the sample to the population, the sample has to be representative of the population. The safest way to ensure that it is the representative is to use a random selection procedure.

Method of sampling used: "Random sampling method":

In the random sampling method, all items have some chance of selection that can be calculated. Random sampling technique ensures that bias is not introduced regarding who is included in the survey.

<u>Sample Size:</u> The sample size taken is 20 employees from the Human Resource Development of Indorama synthetics (India) ltd. Butibori.

Data Collection:

<u>Survey- questionnaire: -</u> Behaviors, beliefs and observations of specific groups are identified, reported and interpreted.

Learnings During Sip

Selection of the Project: I am a student of BBA 3rd year and have taken Human Resource Development as my specialization subject.

While doing Summer Internship in Indorama I studied the HR activities and functions carried out in Indorama during SIP training and development came up as a topic of interest while it is not easy to understand all the parameters it is still required by all the Organizations.

Training is a learning process that involves the acquisition of knowledge, sharpening of skills, concepts, rules, or changing of attitudes and behaviors to enhance the performance of employees.

<u>The Project Focus On: -</u> How training and development is an antecedent of job involvement and what should company do to make the company to improve employee's performance.

Lessons Learn During SIP: -

- 1. Selection of the Company for Sip should be done carefully.
- 2. Team work is very important for HR manager.
- 3. Networking and Communication skills need to be very good.
- 4. Need to know Excel Sheet for office work.
- 5. How the training and development of employees done in Industries.
- 6. Safety measure should be taken into consideration during training.
- 7. Time motion study plays a key role in the process of training.

Conclusions

On the basis of the analysis made, the following conclusions are drawn:

- Maximum number of the employees finds healthy environment at the work place:
- 2. Lack of interest in employees act as a barrier in training programs.
- 3. Maximum employees said that they get help whenever they require.
- Employees are satisfied with the training and development programs given to them.
- 5. The training programs has helped in developing skills of the employees.
- After attending the training program most of the workers find their attitude better towards the job.
- Most of the employees wants to the workplace to be redesigned where the training session are been conducted.
- Employees felt the time wastage during training session. But trainees were satisfied with activities conducted during training program because it was related to their job.

Recommendation

Recommendations and Suggestions:

- 1. Some advanced training is required in technology department.
- The company should adopt some other ways for nominating the trainees like training need identification survey, self-nomination, personal analysis, organizational analysis, etc.
- Training should be a continuous process i.e., it should be imparted at regular intervals.
- The duration of training program should be less and details should be precise and accurate.
- HR department should conduct seminars on some vital topics so that employees are always motivated and encouraged to work.

Bibliograph

Books Referred:

- Personnel and Human Resource Management by P. Subba Rao.
- Personnel Management by C. B. Memoria.
- Human Resource and Personnel Management by K. Aswathappa.
- Human Resource Management by Anjali Ghanekar.
- Human Resource Management by T. N. Chhabra.

Websites:

- * www.goggle.com
- · www.wikipedia.org
- · www.irsl.com

Annexure

	Indorama Synthetic (India) Ltd. Butibori
	Questionnaire:
	Personal Details: Name:
	Age:
	Gender: Male Female
1.	Your organization considers training as a part of organizational strategy. Do You agree with this statement? Strongly agree
	Agree
	Disagree
2.	Somewhat agree To whom is training given more in your organization? New staff
	Junior staff
	Senior staff
3.	Based on requirement
	Lack of interest
	Money
4.	Non availability of skilled trainer What mode of training is normally used in your organization? Job relation
	Conference/ Discussion
	External training
5.	Programed instruction "Training and Development session in your firm are useful." Do you agree with this statement? Strongly agree
	"Training and Development session in your firm are useful." Do you agree with this statement?

	Agree
	Disagree
6.	Somewhat agree How long does it take to implement the trained process? Less than one month
	1-2 months
	2-4 months
7	More than 4 months How well the work place of training is organized? Excellent
	Good
	Bad
8	Average What are the conditions that have to be improved during training? Re organize the job
	Remove interference
	Re organize the work- place
9	Upgrade the information of material given during training What are the general complaints about training session?
	Take away precious time of workers
	Too many gaps between the sessions
	Training session are unplanned
	Boring and not useful

Project Report of BBA Department

APROMET SEPORT







Summand in Partial Full-liming of Requestment of Requestment of Bachelors of Business Administration (BBAH) (2018 – 2021)

SUBSTITUTES: SECRETARIES

: KHUMET 6103001056

20M-10. : 1081801128007029

BIDHAN CHANDRA COLLEGE ASANSOL



Affiliated by KAZI NAZRUL UNIVERSITY ASANSOL



ACKNOWLEDGEMENT

This Report is an outstanding prospect to convey my gratefulness to those many people whose timely help and guidance went along way in finishing this project work from commencement to achievement.

I would like to express my special thanks of gratitude to my teacher **SYED**MD. FAISAL HAMMAD who gave me the golden opportunity to do this wonderful project on the topic "RECRUITMENT POLICIES FOLLOWED BY INDIAN OIL CORPORATION" which also helped me in doing a lots of Research and I came to know about so many new things I am really thankful to them. Secondly I would also like to thank my parents and friends who helped me a lot in finalizing this project within the limited time frame.

ABSTRACT

Indian Oil Corporation Ltd (IOCL) is a premier public sector company in the Oil & Gas sector and is engaged in the business of refining and retailing of petroleum products including LPG in the country. It is the leading Indian corporate in the Fortune "Global 500' listing. IOCL is having about 129 POL Depot/Terminals, 91 LPG Bottling Plants which serve every nook and corner of the country. Indane (the trade name of LPG of IOCL) is supplied to the consumers through a network of about 5,456 distributors (51.8% of the industry). The growth in demand of LPG for domestic purpose is increasing at a rapid pace. To improve safety standards in Petroleum Industry, Ministry constituted OISD which establishes standards/practices to be followed in petroleum sector from time to time. The growth in demand of LPG for domestic purpose is increasing at a rapid pace everywhere in the country. In order to overcome increasing LPG demand, a bottling plant is very much necessary to be established to cater LPG to the customers and ensure that there would not be a shortfall in supplies and customers will not suffer for LPG refills on any account. To cope-up with the increasing demand of Liquefied Petroleum Gas (LPG) in future due to increase in its domestic use, Public Sector Oil Companies are setting up new bottling plants as well as augmenting their existing capacities. Indian Oil Corporation Ltd (IOCL) currently has 89 bottling plants in the country to do such bottling

PREFACE

The primary objective of this report is to provide the insight into the core of "RECRUITMENT POLICIES FOLLOWED BY INDIAN OIL CORPORATION" and an understanding and Importance of INDIAN OIL INDUSTRY.

We hope that the report has made the text interesting and lucid. In writing this report, we have benefited immensely by referring to many publications and articles. We express my gratitude to all such authors and publishers.

Any suggestions to improve this report in contents or in style are always welcome and will be appreciated and acknowledged.

DECLARATION

I RAMEEZ RAJA hereby declare that the report titled "RECRUITMENT POLICIES FOLLOWED BY INDIAN OIL CORPORATION" is prepared and completed by me under the supervision and guidance of SYED MD.

FAISAL HAMMAD at BIDHAN CHANDRA COLLEGE, ASANSOL affiliated to KAZI NAZRUL UNIVERSITY in the partial fulfilment for the degree of Bachelor of Business Administration BBA (H).

It is my masterpiece and has not been submitted by me before the awards of any other degree. To the best of my knowledge, I didn't breach any copyright act intentionally. I would be very happy to provide you with any clarification regarding the report.

(RAMEEZ RAJA)

<u>INDEX</u>

1.	INTRODUCTION
2.	OBJECTIVE OF RECRUITMENT
3.	COMPANY PROFILE
4.	RESEARCH METHODOLOGY
5.	RECRUITING METHODS
6.	MANPOWER PLANNING
7.	CAREER GROWTH OF OPPORTUNITIES
8.	WELFARE OF EMPLOYEES
9.	SELECTION METHODOLOGY
10.	SAFETY POLICY
11.	SAFETY TOOLS & TACKELS
12.	APPLY ONLINE FOR APPRENTICE, ELIGIBILITY
C	ONCLUSION
	BIBLIOGRAPHY

1. INTRODUCTION

THEORETICAL CONCEPTS:

➤ RECRUITMENT: Before an organization can fill a job vacancy, it must find people who not only are qualified for the position but also who wants a job. Recruitment refers to organizational activities that influence the number and type of applicants who apply for a job and whether the applicants accept the jobs if offered. Thus recruitment is directly related to both human resource planning and selection.

Although it can be quite expensive organization have not always viewed recruitment as systematically as other HR functions such as selection.

During the coming years, however the importance of recruitment will increase for many organizations' for at least two reasons:

- A majority of companies think that they will face shortage of employees who possess the necessary skills for the jobs.
- The downsizing and costs saving measures undertaken by many companies in recent years have left recruitment budgets much smaller than before.

Thus recruiters will have to become acquainted with new and more cost effective ways of attracting qualified applicants. We are here to give a presentation on recruitment policies followed by Indian Oil Corporation Limited, which is an Indian state owned oil and gas company headquartered in New Delhi. It is the largest commercial enterprise in the country, with a net profit of INR 19,106 crore for the financial year 2016-17. In the year 2017, the company had 33,135 employees, out of which 2735 were women. They recruit people from the age 18years to 26years. Hence, Indian Oil Corporation Limited(IOCL) is the Energy of India.

2. OBJECTIVES OF RECRUITMENT

Various factors in the environment affects the recruitment process. The recruitment process begins with an attempt to find employee with the abilities and attitudes desired by the organization and to match them with the tasks to be performed. Whether potential employee will respond to the recruiting efforts will depend on the attitudes they have developed towards those tasks and the organization on the basis of their past social and working experiences. Their perception of the task will also be affected by the work climate in the organization. The recruitment process depends on factors like external and internal influences. Some important objectives are as follows:

- To serve the national interests in oil and related sectors in accordance and consistent with Government policies.
- To ensure maintenance of continuous and smooth supply of petroleum products by way of crude oil refining, transportation and marketing activities and to provide appropriate assistance to consumers to conserve and use petroleum products efficiently.
- To enhance the country's self-sufficiency in crude oil refining and build expertise in laying of crude oil and petroleum product pipelines.
- To minimize fuel consumption and hydrocarbon loss in refineries and stock loss in marketing operations to effect energy conservation.
- To earn a reasonable rate of return on investment.
- To optimize utilization of refining capacity and maximize distillate yield and gross refining margin.

OBJECTIVES OF THE STUDY PAPER

- To identify the various factors companies, undertake prior to the recruitment process.
- To study how the companies, establish a fit between their business strategy and recruitment strategy.



3. COMPANY PROFILE OF INDIAN OIL CORPORATION LIMITED

Indian Oil, the largest commercial enterprise of India (by sales turnover), found in the year 1964; in New Delhi, is the only Indian company to find a place in Fortune's "Global 500" of the world's largest industries (Rank 278 in 1998). Among Petroleum Refining companies, it has a global ranking of 16 by sales and profits. It is ranked 1st in Fortune India 500 list for the year 2016 and 168th in Fortune's "Global 500" list of the world's largest companies in the year 2017.

Indian Oil touches every Indian's heart by keeping the vital oil supply line operating relentlessly in every nook and corner of India. With the backing of over 32% of the country's refining capacity (as of 1st April 2000) and 6260 kms of crude/product pipelines across the length and breadth of the country, India Oil's vast distribution network ensures that essential petroleum products reach the customer at the "right place and right time and right time". Indian Oil's refineries and pipelines have been consistently achieving more than 100% capacity utilization and our marketing share is about 55% in India. India Oil's activities are backed by its "Research and Development Centre", the first such center established in India. This center has over the years grown into a major technological development center of international repute. Indian Oil also has four overseas offices in Kuwait, Malaysia, Dubai, and Mauritius.

As the premier National Oil Company, our endeavor is to serve the national economy and the people of India. They also have a "vision beyond tomorrow" - of becoming an integrated and diversified "Global Energy Corporation". They are continuously innovating and strengthening areas of core competence. At the same time, they are exploiting opportunities offered in the new liberalized scenario by globalizing and diversifying into related areas. As of 31st March, 2017 Indian Oil's employee strength is 33,135 out of which 16,545 are in the officer cadre.

BUSINESS RESPONSIBILITY REPORT

▶ General Information about the company:

Corporate Identity Number(CIN)	L23201MH1959GOI011388
Name of the company	Indian Oil Corporation Limited
Industry Type	Oil and Gas
Founded	1964; 54 years ago in New Delhi
Chairman	Sanjiv Singh
Registered Address	Indian Oil Corporation Limited, Indian Oil Bhavan, G-9, Ali Yavar Jung Marg, Bandra(East), Mumbai-400051
Corporate Office	New Delhi
Area served	India, Sri Lanka, Middle East, Mauritius

Financial Details of the company:

Paid Up Capital(INR)	4,855.90 crores(as on 31.03.2017)
Total Turnover(INR)	4,38,709.96 crores(2016-2017)
Revenue(INR)	364,081.74 crores(2017)
Operating Income(INR)	26,321.24 crores(2017)
Net Income(INR)	19,106.4 crores(2017)
Total Assets(INR)	150,113.52 crores

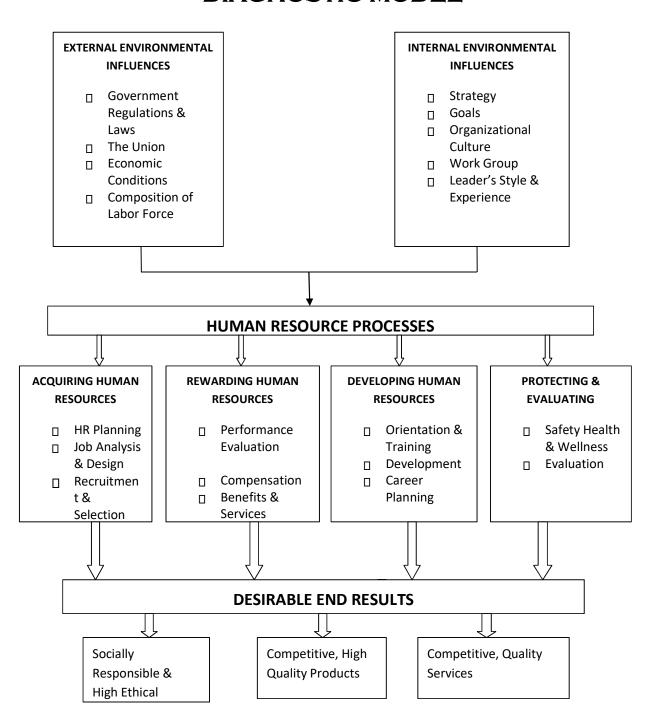
FINANCIAL REPORT OF IOCL

	AS F		AS PER INC	D-AS	AS PER PREVIOUS IGAAP		AP	
	2016-	2015-	2016-	2015-	2015-	2014-	2013-	2012-
	17	16	17	16	16	15	14	13
	(US				(₹ i	n Crore)		
	Million)						
Financial								
Turnover	65391	60969	438710	399105	399601	450756	457571	414919
Profit Before Exceptional Items, Finance Cost, Tax,	5364	3570	35989	23371	22329	14291	19023	17284
Depreciation &Amortization (EBITDA)								
Profit Before Exceptional Items, Finance	4437	2834	29766	18552	17476	9762	13263	12083
Cost &								
Tax (EBIT)								
Profit Before Exceptional Items & Tax	3923	2362	26321	15462	14476	6327	8179	5648
Profit Before Tax	3923	2570	26321	16826	15840	7995	9926	5648
Profit After Tax	2848	1717	19106	11242	10399	5273	7019	5005
Other Comprehensive Income	726	(1060)	4868	(6940)				
Total Comprehensive Income	3573	657	23974	4302				
Contribution to Central & State	26683	20175	179014	132064	132064	98326	86164	79819
Exchequer			39940	30714	30714	27315	25713	23601
Cumulative Dividend (on issued share capital)								

OPERATIONAL REPORT OF IOCL

		2016-2017	2015-2016	2014-2015	2013-2014
Operating					
Performance					
Product sales					
Domestic					
Petroleum	Million	74.110	72.603	68.467	67.617
Products	Tones				
Gas	Million	1.920	1.929	1.805	1.830
	Tones				
Datus da sustanda	N A : 11:	2.452	2 442	2 200	4 004
Petrochemicals	Million Tones	2.453	2.413	2.390	1.991
	rones				
Explosives	Million	0.158	0.144	0.100	0.085
EXPIOSIVES	Tones	0.130	0.144	0.100	0.003
	101103				
Total Domestic	Million	78.641	77.089	72.672	71.147
	Tones				
Export	Million	4.849	3.575	3.749	4.384
	Tones				
Total	Million	83.490	80.664	76.511	75.531
	Tones				
Refineries	Million	65.191	56.694	53.126	53.126
Throughput	Tones				
Pipelines	Million	82.490	79.824	75.684	73.069
Throughput	Tones				

DIAGNOSTIC MODEL



A diagnostic model is a framework for identifying, analyzing and interpreting data in a given context to identify possible needs. The recruitment process begins with an attempt to find employee with the abilities and attitudes desired by the organization and to match them with the tasks to be performed.

STATEMENT FOR PROFIT AND LOSS FOR THE YEAR ENDED ON MARCH 31, 2017:

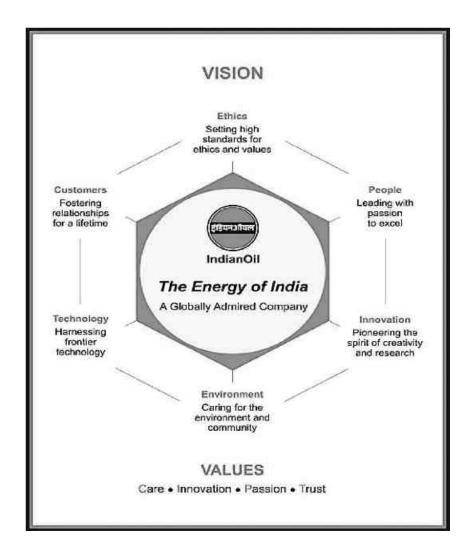
PARTICULARS	NOTE NO.	MAR-2017(in crore)	MAR-2016(in crore)
1. Revenue From	23	445,372.91	406,872.99
Operations			
2. Other Income	24	4,208.58	2,322.16
3. Total Income (1+2)		449,581.49	409,150.15
4. Expenses:	25	156,910.25	142,265.53
 Cost of the materials consumed 			
 Purchases of stock- intrade 			
 Changes in Inventories. 		141,925.49	143,628.81
Employee Benefits Expense	26	15,259.80	3,479.20
Finance CostsDepreciation	27	9,657.89	7,114.02
a) Tangible assetsb) Intangible assets• Excise Duty	28	3,445.43	3,089.89
Other Expenses Total Expenses(4)		6,161.81 _61.16	4,769.58 48.99
Total Expenses(4)		6,222.97	4,818.57
		85,499.75 34,858.27	59,651.56 29,640.28
	29	423,260.25	393,687.86
Profit Before Exceptional Items and Tax(3-4)		26,321.24	15,462.29
6. Exceptional Items		-	1,364.25
7. Profit Before Tax		26,321.24	16,826.54
8. Tax Expenses		7,460.29 245.45	3,747.89
			1,836.42
9. Profit For The Year(78)		19,106.40	11,242.23
10. Other	30	4,537.97	7,140.98
Comprehensive		181.18	224.88
Income:		247.75	36.78
		99.41	12.72

11. Total Comprehensive	31	23,973.89	4,302.07
Income For The Year(9+10)			
12. Earnings per Equity share(Rs)	32	40.31	23.72

VISION

Indian Oil's vision with values encompasses the corporation's new aspirations to broaden your Horizons to expand across new vistas and to Infuse new age dynamism among its employees. Adopted in the company's golden jubilee year (2009) as a shared vision of Indian Oil people and other stakeholders it is a matrix of 6 cornerstones that put together facilities the Corporation's endeavor's to be the energy of India and to become a globally admired company.

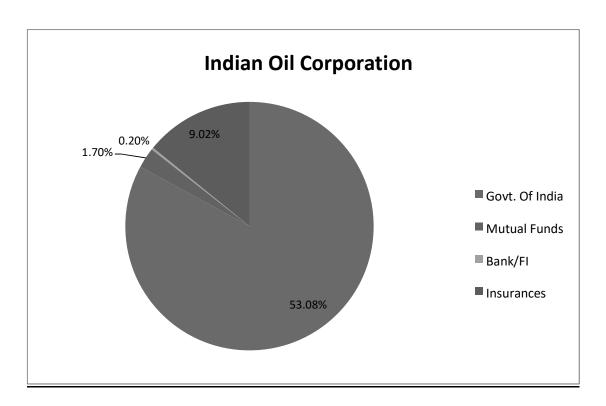
More importantly, the vision is infused with the core values of care, innovation, passion and trust, which embody the collective conscience of the company and its people and have helped it to grow and achieve new heights of success year after year.



MESSION

- To achieve international standards of excellence in all aspects of energy and diversity business with focus on customer's delight value of products and services cost reduction.
- To maximize creation of wealth value and satisfaction for the shareholders.
- To attain leadership and developing adapting and assimilating state of the art Technology for competitive advantage.
- To provide Technology and services through sustained research and development.

INDIAN OIL CORPORATION COMPANY ANALYSIS:



PRODUCT AND SERVICES:

Indian oil accounts for nearly half of India's petroleum market share, 35% national refining capacity, 11% downstream sector pipelines and through capacity. The Indian oil group owns and operates 11 of India's 23 refineries with a combined refining capacity of 80.1 MMTPA (million metric tons per annum). Indian oils cross country pipeline network, for transportation of crude oil to refineries and finished products to high demand centers, spans over 13,000 km. the company has throughput capacity of 80.9 MMTPA for crude oil and petroleum products and 9.5 MMSCMD for gas. On 19th November 2017 IOC, in

collaboration with Ola, launched India's first electric charging station at one of its petrol-diesel stations in Nagpur. Indian governments' National Electric Mobility Mission Plan launched in 2013 aims at gradually ensuring a vehicle population of 6 to 7 million electric and hybrid vehicles in India by 2020.

PRODUCTS AND SERVICES ANALYSIS:

Price regulated	Deregulated
Liquefied Petroleum Gas(LPG)	Fuel and Feedstock
Motor Spint (Gasoline)	Lubes and Greases
Aviation Turbine Fuel(Jet kero)	Petrochemicals and Specialties
Superior Kerosene Oil(Kero)	
High Speed Diesel(Gas Oil)	

PRODUCT PRICES:

PETROL:

METROS	PRICES
Delhi	74.08
Kolkata	76.78
Mumbai	81.93
Chennai	76.85

DIESEL:

METROS	PRICES
Delhi	65.31
Kolkata	68.01
Mumbai	69.54
Chennai	68.90

KEROSENE:


METROS	PRICES
Delhi	Declared as kerosene free city
Kolkata	24.51
Mumbai	26.31
Chennai	28.21

INDANE:

METROS	PRICES
Delhi	491.35
Kolkata	494.33
Mumbai	489.04
Chennai	479.44

LOCATIONS OF IOCL REFINERY AT YARIOUS CITIES









4. RESEARCH METHODOLOGY

RESEARCH OBJECTIVE UNDERTAKEN: To study the Recruitment and selection practices at IOCL.

SOURCES OF DATA COLLECTION:

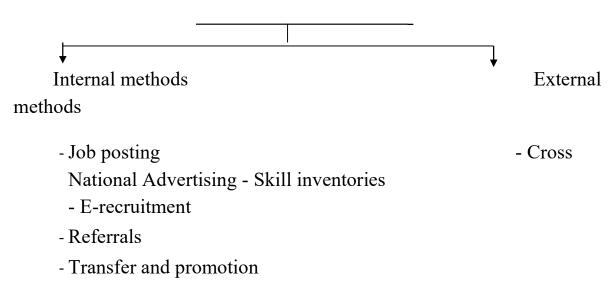
Secondary sources: Data was screened from secondary sources for further inputs. Also data was obtained from various journals in order to supplement details of recruitment trends globally and locally.

RECRUITMENT OF IOCL EMPLOYEES:

Code	Trade	Qualification	Reservation seats		n of	
			Gen	SC	ST	ОВС
101	Trade Apprentice/Attendant operator	3years full time BSc	20	09	0	11
102	Technician Apprentice	Matric with 2years	80	03	0	04
103	Trade Apprentice	3years full time BSc	05	02	0	03
104	Technician Apprentice- Chemical	3years Diploma in Chemical Engineering	20	08	0	12
105	Technician Apprentice- Mechanical	3yeras full time Diploma in Mechanical Engineering	08	03	0	04

106	Technician	3years full time	10			05
	Apprentice- Electrical	Diploma in		04	01	
		Electrical				
		Engineering				
107	Technical Apprentice-	3years full time	05		0	03
	Instrumentation	Diploma in		02		
		Instrumentation				

5.RECRUITMENT METHODS



The methods of recruitment open to a business are often categorized into: Internal recruitment is when the business looks to fill the vacancy from within its existing workforce. External recruitment is when the business looks to fill the vacancy from any suitable applicant outside the business.

EVALUATING THE RECRUITMENT METHODS:

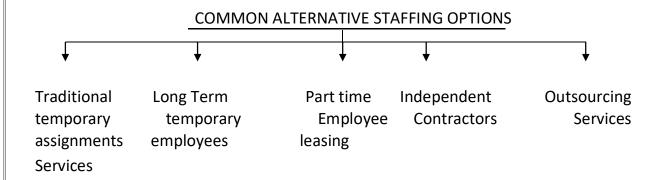
One of the most important reasons to evaluate recruiting method is to determine the cost versus benefits of various methods. When recruiting method do not attract enough applicants many organization's respond by raising the salaries. Recruiting costs include factors such as the cost of advertising, the salaries and travel expenses of recruiters, travel expenses of potential job applicants and recruiting agencies. The effectiveness of recruiting method varies among organizations and even jobs within the same organization.

UTILIZING RECRUITING RESOURCES:

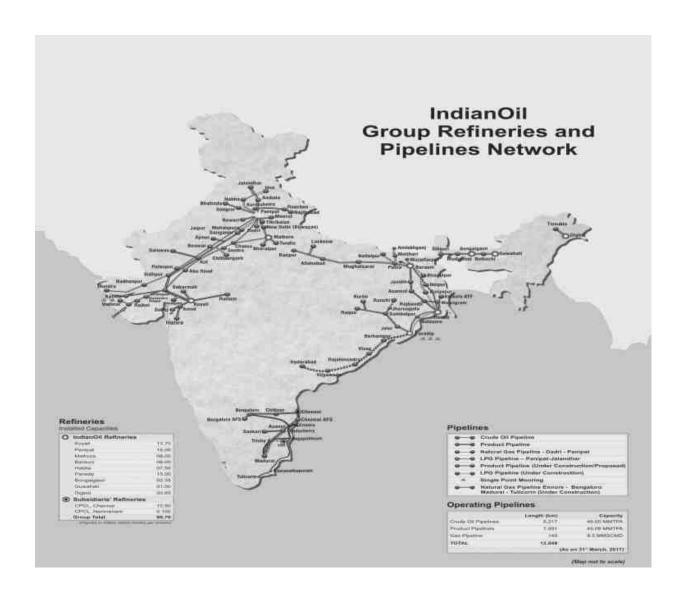
Companies frequently use a variety of internal and external recruiting strategies to locate and hire their workers. Although one technique may work well for some organizations, the same technique may prove ineffective for others. Some technique may mesh well with the organization's competitive strategy. By interpreting both internal and external recruiting techniques, a company can develop overall recruiting plan i.e. specifically tailored to support its overall strategy and result in selection of highly qualified applicants. A yield ratio can be developed for each position to be filled. A yield ratio is the number of candidates who pass a particular recruitment hurdle divided by the number who attempted the hurdle. It is important to keep in mind that the plan should support the company's overall strategic approach.

ALTERNATIVES TO RECRUITMENT:

Another strategic business decision can be made is not to recruit. Instead they can rely on alternative staffing options.




INDIAN OIL GROUP REFINERIES AND PIPELINES MAP:



RECRUITMENT PROCESS - INTERNAL AND EXTERNAL

IOCL follows both internal and external recruitment processes for managerial and nonmanagerial level procedure of recruitment.



IOCL indulges in internal hiring for the staff and the managerial levels. Import cases promotion on basis of performance is a common factor. In fact, in the managerial level the merit is the only basis of internal recruitment. In case of the non-managerial level it may be promotion or if the employee has added some qualification to his skill set. The internal hiring definitely is dependent upon the next level vacancy. As per employee moves higher up the ladder the recruitment at the senior level becomes strictly merit based. Hence the promotions are tougher. Also the success of succession planning is more relevant for the senior people.

A SUITABLE RECRUITMENT STRATEGY

An effective recruitment system like any other HR sub-system needs to be sync with the business strategy and objectives of the organization. Organization's adopt specific recruiting strategies tailored to their business needs. These business needs may change depending on the stage of growth of the organization.

RECRUITMENT STRATEGY VARIED WITH STAGE OF GROWTH OF THE ORGANIZATION (IOCL)

Business Situation	Characteristics of business situation	Characteristics of candidate
Starting a new business	Financial risk No systems Operational experience base is lacking	Vision Staffing
Turnaround	Need for rapid decision making Low morale Weak competitive position	Strong leader Business strategies Management skills
New acquisitions	Incompetent personnel Low morale	Strong leader Credibility
Liquidity of business	Low returns Low morale	Determination Wants to be respected
Redeployment	Long term risks Resistance to change	Supportive Risk Taker

VARIOUS ACTIVITIES UNDERTAKEN FOR CONDUCTING RECRUITMENT EXERCISES AT IOCL

> RELEASE OF ADVERTISEMENTS:

- Preparation of draft advertisements.
- Handling over the advertisement material to the agency.
- Publication of advertisement in selective newspapers throughout India as well as the employment news through the advertising agency.

> RECRUITMENT THROUGH GATE EXAMINATION:

After 2010, IOCL stopped conducting their own exams and started considering GATE scores.

Selection procedure through GATE as of 2018 is as follows:

- Candidates are required to appear in GATE 2018 in the respective discipline.
- Candidates are selected based on valid GATE 2018 scores for appearing in GD/GT and Interview.
- Shortlisted candidates are required to participate in Group Discussion (GD), Group Task (GT) and Personal Interview (PI) for assessment of different facets of knowledge, skill, attitude and aptitude in case and thus the recruitment will be done.
- The final merit will be prepared discipline-wise. In order to be considered for the merit list, the candidates are required to secure minimum 40% marks in GD/GT and PI.

> DESPATCH OF LETTERS FOR GD/GT AND INTERVIEW:

- Handling of craft letter for printing by the agencies.
- Dispatch of call letters to candidates for GD/GT and interviews in four Metro cities Delhi, Mumbai, Chennai, Kolkata.

> CONDUCTING OF GD/GT AND INTERVIEW:

- Simultaneous conducting of GD/GT and interview in 4 Metro cities.
- The certificate and other documents of the candidate are verified on the specified interview date at the venue itself.
- Declaration forms duly filled in by the candidates along with copies
 of relevant documents are made over to the selection committee
 members before interview.
- Candidates appearing in GD/GT and interview are reimbursed rail are limited to first class or second tier AC by the shortest route at the venue on production of documentary proof thereof.

General category candidates have to execute a bond of Rs.3,00,000, while SC/ST/OBC & PWD candidates must execute a bond of Rs.50000 to serve IOCL for a minimum period of 3 years from the date of their joining.

• **PAY SCALE**: The Cost to Company (CTC) is Rs.12 Lakh per annum, which is inclusive of performance related pay (PRP).

ORGANISATIONAL AND ENVIRONMENTAL FACTORS AFFECTING RECRUITMENT

Factors like organizational image to not affect the recruitment process a great deal because the company has a limited budget allotted for the recruitment process.

Relations with labor unions have little effect on the recruitment process. The cost associated with recruitment is a very important factor. The budgets allotted at the beginning of the recruitment process as an in-depth evaluation of the financial situation of the company. Hands in case of recruitment through advertisements the cost incurred is very high.

Government deciding on quotas for SC/ST/OBC definitely affects the manpower planning and hence the quality of people being recruited.

6.MANPOWER PLANNING AND BUSINESS PLANS FOLLOWED BY IOCL

Indian oil corporation limited follows a detailed manpower planning process. However, this planning or the recruitment for any positions has to be sanctioned by the top management. It does not follow a system of projections for the 5 years since they believe that it is too long a period considering the fast changing environment. As a result, it does not allow them to keep a focused approach eventually affecting the recruitment quality and process. The projections are drawn for 2 years. In fact, the projections actually where a detailed plan is drawn up, a budget is made and/or sanction obtained for the same. Also the requirements are identified for the next year which then in the coming here is drawn in detail. Hence the blueprint for the next year is prepared. The budget is prepared extensively, which holds an important process in the entire function. The data from all centers all over the country

and regions are taken. The data is can assessed in terms of the type of people needed, how many of each is needed, the qualifications and the number of years of experience needed. How many employees are expected to retired that year, how many are expecting to resign. What is the debt levels, the financial and market situation of the company is judged?

Following which the board sanctions the manpower plan and the recruitment process begins. This also allows IOCL to tailor its manpower plans to its corporate objectives since the profiles of each are drawn up in consultations with the line management, top management (depending whether managerial on non-managerial) and the experience of the past years. The linkage developed as a consequence of the above are strong between the main power plants and the business plans. It helps to assess the number of employees redundant. Considering the competitive scenario, it is imperative for the company to keep a tab on its requirements and invest in the making of its manpower plans. The result is evident in the success of IOCL, the fact that it leads the market proves it.

The company has a well laid out succession plan which forms an essential backbone of the company. This ensures that any person leaving the organization at a middle or senior level, the work does not come to a stop. A well-defined succession planning ensures a lot more than this. This instills a feeling of security amongst the employees at the lower level the relevance of merit and performance becomes accentuated and helps them perform better.

MANPOWER REPORT OF IOCL

Numbers	2016-2017	2015-2016	2014=2015	2013-2014
	33,135	32,803	32,962	33,793

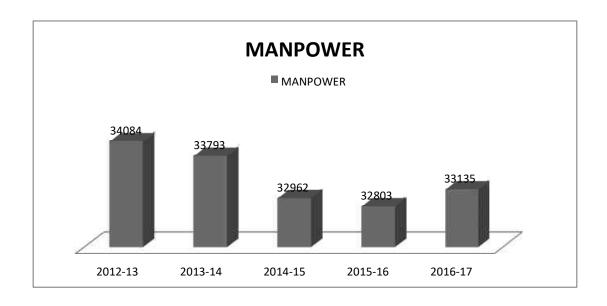


FIG. SHOWING MANPOWER STRENGTH OF IOCL IN THE LAST 5 YEARS

7.CE COME CHORUS OF DOL

Indian oil in tax officers at the junior most level of the management hierarchy. First division professional degree holders and post graduate from relevant disciplines are recruited as management engineer trainees, accounts officers, medical officers, lab officers, system officers, communication officers, scientist etc.

Job rotation and inter location transfers throughout the country facilitates planned development of careers and broaden outlook. Career growth opportunities are based on the individual's performance and contribution to the common goal of sustained growth Indian Oil's top executives have grown from within, a testimony to the unlimited opportunities of growth available to the meritorious.







Apart from attractive skills and perks Indian Oil provides its employees many facilities and welfare measures which are continuously upgraded.

The medical facilities extended to the employees are rated amongst the best in the country. This includes: Entrepreneurial Culture which means engine oil that encourages employee participation in management and suitably rewards innovative suggestions. Participative forums in the form of joint management Council, quality circles, suggestion scheme etc. And Training and Development, in which Indian Oil conducts structures training programs for its employees both in general management and functional management disciplines.

It also provides them opportunities to avail membership of professional bodies.

Monetary incentives are also available for those acquiring additional qualification.

9. SELECTION METHODOLOGY

- 1. Selection shall be on the basis of performance of the candidates on the basis of marks obtained by them in the Written Test (Duration 90 Minutes) and meeting notified eligibility criteria.
- 2. The Written Test will comprise of 100 questions with Objective Type Multiple Choice Questions (MCQs) consisting of four option with one correct option. The questions would be in bilingual i.e. English & Hindi.
- 3. The written test will assess the candidates on the following parameters: -

TRADE APPRENTICE - ACCOUNTANT

- Generic Aptitude including Quantitative Aptitude 30 Marks
- Reasoning Abilities 30 Marks
- Basic English language Skills 40 Marks

Trade Apprentice (Fitter / Electrician / Electronics Mechanic / Instrument Mechanic / Machinist) & Technician Apprentice (Mechanical / Electrical / Instrumentation / Civil / Electrical & Electronics / Electronics)

- Technical Acumen in relevant discipline 40 Marks
- Generic Aptitude including Quantitative Aptitude 20 Marks
- Reasoning Abilities 20 Marks
- Basic English Language Skills 20 Marks

Trade Apprentice (Data Entry Operator / Retail Sales Associate):

- Generic Aptitude 30 Marks
- Reasoning Abilities 30 Marks
- Basic English 40 Marks
- 4. The candidates will have to secure a minimum of 40% marks in written test to qualify for selection process. The minimum qualifying marks shall be 35% ³⁶

for candidates belonging to SC/ST/PwBD categories against reserved positions.

5. Candidates selected as apprentices will have to fulfill the minimum physical fitness standard/parameters as specified in the Apprentice Act and amendments/modification issued from time to time. Only those candidates declared fit in pre-engagement medical and physical fitness shall be considered for engaging as apprentice.

DOCUMENT VERIFICATION:

Candidates shortlisted on the basis of their position in the merit list and subject to number of seats in respective Trades/Disciplines, shall be called for document verification. The following original documents along with a self-attested copy should be furnished at the time of Document Verification:

- 1. 10th Pass/Matriculation certificate issued by the concerned education board as proof of date of birth. No other document will be accepted for verification of date of birth.
- 2. SC/ST/OBC(NCL)/Disability/EWS-Income & Asset Certificate by reserved category candidates in the prescribed format issued by Competent Authority.
- 3. Class XII marksheet issued by the concerned education board/ Semester-wise/ year-wise mark sheets of ITI issued by NCVT or SCVT/Graduation/Diploma in Engineering
- 4. Class XII/Final ITI issued by NCVT or SCVT/Graduation/Diploma Certificate issued by respective Board/ Authority.
- 5. Conversion certificate from CGPA/OGPA/Letter Grade to percentage of marks, if applicable, from concerned University/Institute.
- 6. Certificate mentioning the date of publication of result from the Principal of the Polytechnic/ School/College/ Institute from where the candidate pursued his/her Class XII/ITI/Graduation/Diploma course, if applicable.
- 7. For Candidates applying against Discipline Code 13/26/39/52/65 or 131/261/391/521/651 -Skill certificate issued by an awarding body recognized under National Skill Qualifications Framework or any other authority

recognized by the Central Govt.

8. Any other Certificate, as specified.

PRE-ENGAGEMENT MEDICAL FITNESS:

- 1. Candidates selected as apprentices will have to fulfil the minimum physical fitness standard/parameters as specified in the Apprentices Act and amendments/modifications issued from time to time.
 - 2. Medical examination of PwBD candidates shall be with due consideration to the provisions of Rights of Persons with Disabilities Act, 2016.

10. SAFETY POLICY

Oil India Limited is guided by its Core purpose of "being a fastest growing energy company with global presence and providing value to all stake holders". Currently as an E&P company, OIL has a pan India presence with overseas foot prints. In alignment with the core purpose, OIL is fully committed to the safety of its Employees, Contractors and Recourses of the company. OIL strongly believes that the Safety Management System and its effective implementation are the integral part of its business & operation. In pursuance of the above, the objectives of OIL are:

- 01. Ensure Safe Work Place in all our operational areas.
- 02. Strive for "Zero Tolerance to Accidents and no harm to Man & Machine" with Pro-active Safety measures in place.
- 03. Demonstrate commitment to achieve Safety Excellence at workplace by adoption and promotion of best practices and technology.
- 04. Establish a strong Safety Culture by Consulting, Listening, Responding and Decisionmaking.
- 05. Comply with all Acts, Rules, Regulations and Applicable Standards / Codes, issued from time to time by statutory authorities besides our own policies & manuals relating to Safety.
- 06. Prevent Mishaps, Minimize Risk & Hazards and remain trained, equipped and ready for effective & prompt response to emergencies including disasters & accidents.

- 07. Continually improve Safety Performance by establishing clear and measurable objectives through systematic implementation plan and Reorganization / Reward system.
- 08. Promote Safety Awareness & Encourage knowledge up gradation amongst all the employee & contract personnel.

STEPS TAKEN BY MANAGEMENT:

- 01.Declare Company's 'SAFETY POLICY' in trilingual and distributed to all Installations.
- 02. Vocal, visible and continuous support of Safety Activities.
- 03. Appointment of Safety officer and Fire officer to carry out functions of "Safety & Fire Protection" in Pipeline Sphere.
- 04. Adoption of standard codes and practices, strict compliance & implementation of statutory regulations and Acts.
- 05. Safety matters are communicated effectively in Safety Meetings.
- 06. Fire and Safety training to employees.
- 07. Issue of personal Protective Equipments to all employees working in hazardous areas.
- 08. Annual Safety Audit conducted by Multidisciplinary team.
- 09. Continuous efforts to improve upon the "Safety Index".
- 10. Suggestions from employees are welcomed and implemented on the basis of merit.
- 11. Continuous efforts to make work conditions and environment safe and healthy.
- 12. Annual Safety Week is organised to motivate all employees.

SAFETY INSPECTION AND TRAINING:

- 01. All critical items of operating equipments such a Safety relief valve, overspeed trip, emergency alarms, automatic shutdown devices, fire/gas detector and alarms are periodically inspected and tested.
- 02. All Fire extinguishing system and Fire extinguishers, Fire Hydrants, Monitors, Hoses, Hose boxes etc. are periodically inspected and tested.
- 03. All personal Protective Equipments are maintained in good order.
- 04. Time to time workshops are conducted to ensure adequency of trained personnel for safe performance of a job.
- 05. Departmental employees are familiarised with fire/explosion hazards and are trained for fire / explosion emergencies.

- 06. Weekly fire drills are carried out.
- 07. First Aid training is imparted to employees.

CODE, STANDARDS, STATUTORY RULES, REGULATIONS AND OPERATIONAL MANUALS:

All applicable codes, standards and operational mannuals have been made available in Library and concerned departments for strict compliance.

TRAINING: Employees are regularly nominated for professional and safety training.

FIRST AID MEDICAL FACILITIES:

- Medical facilities are available at all the locations.
- First Aid Boxes are provided at all the Installations.

MEDICAL EXAMINATION: Inital / Periodical Medical Examination of all worker working in the Pipeline Department are carried out as per Factories Act.

HOUSE KEEPING AND CLEANLINESS: Good housekeeping is practised and encouraged. Provision of Dust bins and regular disposal of waste is must for cleanliness in the plant and offices.

MATERIAL SAFETY DATA SHEET (MSDS) MSDS are displayed at appropriate location in the Installation.

11. SAFETY TOOLS & TACKLES

TOOLS:

A Hand Tools:

Safety in the use of Hand Tools:

Common causes of accidents due to Hand Tools are:

- * Wrong tool for job.
- * Tool not stored properly.

- * Wrong size of tool.
- * Wrong method of handling/carrying.
- * Poorly maintained tool.
- * Unauthorised modification of tools.
- * Defect in tool.

Important Preventive Measures:

- 1. Use the right tool
- 2. Use a tool in good condition
- 3. Use the tool in right way
- 4. Keep tools in safe place
- 5. Use appropiate PPE
- 6. Carry tools in tool box / bag
- 7. Check the tool against wear and tear.

SAFE PRACTICES FOR COMMONLY USED HAND TOOLS:

Screw Driver:

- * Never use a screw driver as a chisel, punch or wedge.
- * Never play with a screw driver.
- * Do not carry the screw driver in your pocket.
- * Never hold a job in your hand during using screw driver.
- * Screw driver tip should match with the design and size of slot
- * A damaged tip should be dressed
- * For electrical work, use screw drivers with insulated handles.

Hammer:

- * Use a soft-faced hammer to strike hardened steel surface.
- * Use a heavy hammer for heavy jobs.
- * Replace the loose wedge with a good steel or wooden one- never use a nail
- * Replace the hammer if the face is damaged or has grown brittle.
- * If the handle is greasy, clean it before using the hammer.
- * Always replace cracked, splintered or broken handle, never repair them.
- * Keep your eyes on the spot you are hitting.

*Use pliers to hold the job. Keep your hand out of of the way.

Chisel (Steel wedges, Punches and similar tools)

- * Do not use mushroomed chisel.
- * Dress the head whenever signs of cracking or spreading appear.
- * A chisel only large enough for one job should be selected so that the blade is used rather than only one point or corner.
- * Keep the cutting edge sharp and ground at the right angle. A sharp edge takes a good bite and does not slip easily. With a dull-edged chisel you have to strike harder and there is more chance that the hammer may miss and hit your hand

Spanner / Wrench:

- * Use wrench of right size.
- * Do not use worn wrench.
- * Always get the jaws squarely on the nut.
- * To prevent adjustable wrench from slipping, set the jaw up tight. Pull towards the movable jaw.
- * Use a pipe wrench to remove worn nut.
- * Always hold something solid with one hand and keep the wrench under control. * Never slip a pipe over a wrench to get more leverage. Get a bigger wrench.
- * Never use a wrench around moving machinery.

Knife:

- * Use sharp knife occasionally, touch it up on a whetstone.
- * Cut away from yourself never point towards any part of your body.
- * When a job is over put the knife in sheath.
- * If you are setting the knife down for only a moment, put it where it won't be in the way and don't leave it where it might fall.

File:

- * Do not use a file without a handle.
- * Do not use files as punches or drifts.

- * It is dangerous to play with a file. Files are brittle and break easily. When they do, pieces fly around.
- * When a file gets clogged with metal it may slip. Keep it sharp- tap it on edge once in a while to knock off the filings. When that does not help, clean it with a file card.
- * Files must not be twisted in slotted work.

Pliers:

- * Do not use pliers as a substitute for wrenches.
- * Be certain that pliers used for electrical works are insulated.

B Machine Tools:

- 01. Always maintain the tools in good condition.
- 02. For electrical tools ensure power cable is in good condition with sound insulation.
- 03. Ensure an adequate length of hose or cable for the job. Never try to strength it.
- 04. Keep electrical cables away from water. oil, heat and sharp edges.
- 05. Never lift or drag power tools by the air hose or cable.
- 06. Never drop portable grinding tools.
- 07. Never force grinding machine against the work.
- 08. Always wear eye protection equipment while using power tools.

C. Use of Non Sparking tools:

01. Always use non sparking spanners or hammers where flammable atmosphere is likely to exist.

- 02. Apply a stream of water when using pneumatic hammer for concrete breaking.
- 03. Wet the surface while chipping.

D. Hoisting Tackles:

- 01. All hoisting tackles should conform to IS specifications.
- 02. Clearly mark the maximum safe working load. Ensure that factor of safety is not less than 6 under full rated load.
- 03. Hoisting chains must be withdrawn from use, whenever
- a) The chain has become unsafe due to overloading or through faulty annealing.
- b) It has been stretched more than 5% of original length.
- c) Wear exceeds 8% of the nominal diameter of the link.
- d) Cracks are noticed.
- 04 When not in use chains are to be stored properly to avoid rusting or corrosion.
- 05 Hoist shall be tested once in 6 months by 'Competent Person' and get certified. All data shall be inscribed in the Hoist.
- **B. Wire Ropes:** A wire rope is unsafe due to,-
- 01. Excessive broken wire: If the number of visible broken wire in any length of 8 x diameter exceeds 10% of the total number of wires in the rope.
- 02. Failure of Core : This is indicated by reduction in rope diameter where lay length remains unaffected.
- 03. Elongation: This is indicated by reduction in rope diameter and increase in lay length. A stretch of over 5% in the lay length is considered to be excessive.

- 04. Kinking: A rope with any kink on it exceeding 1.5 times the diameter of the rop is unsafe.
- 05. Wire ropes for hoisting/hauling load should conform to the IS specifications. Factor of safety should not be less than 6.
- 06. Clearly mark size, material and the maximum safe working load on all wire ropes.
- 07. End of wire ropes should be seized to prevent strands from becoming loose.
- 08. Wire ropes should be removed from service when their strength is affected by broken wires corrosion or kinds.
- 09. Wire ropes when not in use should be stored in cool and dry place free from corrosive fumes. They should be treated with lubricants periodically.

Testing:

Safe working load shall be tested once in a year by 'Competent Person' and certified. Data shall be inscribed.

- C. Hooks and rings: The following defects render the use of a hook unsafe
- 01. Throat Opening: Throat opening exceeding 18% of original opening.
- 02. Twist: Twist exceeding 10 degree along the vertical axis.
- 03. Hooks and ring should have at least material as that of chain. Forged steel is preferable.
- 04. A ring must be strong enough to carry a load equal with the sum of safe loads of the attached chains.
- 05. Replace the hook from the service whenever it is bent by overloading etc.
- D. Shackles: Wear on body or Pin: Wear exceeding 8% diameter is unsafe.

Safe Slinging Method For 2 leg slinging Slinging angle from 60 degree upto 90 degree is very safe. Slinging angle from 90 degree upto 120 degree is safe.

Beyond 120 degree unsafe. Nylon ropes on account of their high stretching property are not suitable for slinging where the available head room for lifting operation is limited.

E. Fibre Ropes:

- 01. Fibre ropes for hoisting load should be made of high grade manila hemp. Factor of safety should not be less than 10. When ropes fibre other than high grade manila are used, proper allowance should be made for proportionate tensile strength.
- 02. All ropes must bear a metal tag indicating the maximum permissible load. Date of placing in service, name of supplier etc.
- 03. When two ropes are to be joined they should be spliced instead of knotting.
- 04. Do not use fibre ropes where they are likely to get contacted with acids/alkalis or other toxic fumes.
- 05. Always dry the wet ropes and store in ventilated place. Ropes should be placed in loose coils off the floor or wooden pegs. Manila ropes deteriorate quickly when it is kept wet.

F. Sheaves:

- 1. Grooves of sheave used in connection with chain should be provided with pockets to fit the links of the chain.
- 2. Grooves of sheaves should have rounded edge to avoid damage to ropes.
- 3. Sheaves that have become worn, chipped or the grooves corroded, should be taken out of service.

G. Slings:

The maximum safe working load should be marked and slings should conform to rules applicable to chains/ropes. All tackles use for hoisting shall be tested once in a year and get it certified by 'Competent Person'. Driving of Vehicles (General Safety Precautions):

- 01. Mobile if any shall be switched off before entering Petrol Pump.
- 02. Always hang a red flag on the end of any material which extends from the front, sides, or the rear of the truck bed.
- 03. Keep the truck bed of trucks free of unnecessary material such as pipe nipples, bolts, nuts, etc.
- 04. Give predestrians the right of way.
- 05. Speed limit in the plant should be generally restricted to 30 & 40 Km/hr. for HMV & LMV resprectively.
- 06. While changing tyres, check the wheels to prevent the vehicle rolling off the jack.
- 07. Watch closely for protruding pipe line valves in the work area.
- 08. Engine must be stopped while filling the fuel tanks.
- 09. Truck drivers should look around before starting after a stop for any length of time. Check that your vehicle is in a roadworthy conditions before driving, that there is sufficient fuel, oil and water and that tyres, lights and steering gears are in good working order. A personal inspection may reveal defects which are likely to cause an accident. 10. When driving downhill do not put gears into neutral or drive with clutch disengaged. These practices are dangerous because at times the vehicle cannot be brought under control in an emergency. When descending steep hills it is safe practice to engage gear in low gear especially when roads are wet.
- 11. When the siren sounds, all drivers, not required to attend fires, immediately pull off the road and park to the left hand side until siren stops blowing and fire vehicles have passed.
- 12. Double parking is prohibited on any road at any time.
- 13. Do not exceed the maximum load limit of any vehicle.
- 14. Drive on the left of the road.

- 15. When turning to the right do not cut corners.
- 16. Always give ways to an ambulance.
- 17. Always give way to vehicles on your right except when the truck is on a designated 'Main Road'.
- 18. Slow down when approaching an irtersection.
- 19. Bring your vehicle to a stop at all STOP signs. Make certain the road is clear before proceeding.
- 20. The internal combustion engines of all mobile and stationery equipment such as welding machines, air compressors, cranes, tractors, bulldozers, winch trucks, etc. must be stopped before being filled with petrol or other fuels.
- 21. Exhaust system of all units must be in good condition. The exhaust pipe from the engine up to and including the muffler or silencer must not be perforated. Any unit with defects of this nature is prohibited from operating in plant areas.
- 22. When transporting heavy materials such as pipe fitting, valves, motors, etc. the loads must be properly tied to prevent shifting. Load binders should be used if necessary.
- 23. When transporting gas cylinders, the drivers shall see that the cylinders are blocked or tied in place. The protective caps must be in place on the valves of cylinders. Cylinders may not be dropped or rough handled.
- 24. Dim your lights to oncoming vehicles and moderate your speed.
- 25. Vehicle without the caps on fuel tanks shall not be driven in the plant areas.
- 26. Do not leave the engine running when a vehicle is unattended. Driving of Winch

Truck:

- 01. Never brake suddenly with a load in an emergency.
- 02. Always watch that overhead clearances are sufficient.
- 03. Never lift a load greater than the maximum rated capacity shown on the truck. A safe load at ground level may be dangerous at higher levels.
- 04. Never turn suddenly when travelling with a load at speed.
- 05. Always stop and sound horn when approching intersections.
- 06. Never operate the truck with soft tyres.
- 07. Never engage reverse gear unless the truck has been first brought to a stand still.
- 08. Report any evidence of faults in the truck snd the lifting system. Do not continue to drive/ operate a faulty machine.
- 09. Operate always at safe travelling speed.
- 10. Keep a watchful eye for unstable stacks of load and report them. Never handle something you consider unsafe.
- 11. Stop engine before filling the fuel tank. Sponge away split fuel and replace the cap before starting the engine.
- 12. Lower loads slowly and stop them gradually.
- 13. Do not lift or lower loads while the truck is in motion. Keep them about six inches off the floor.
- 14. Never allow anyone to stand under elevated loads.
- 15. Never drive with wet or greasy hands.

Cranes:

- 01. Capacities of cranes shall not be exceeded.
- 02. When in doubt as to bearing capacity of the soil when lifting, use planking or mats.
- 03. When necessary to swing loads over areas where other employees are working, warning shall be given so that they can either move out of the way or be ready to move if necessarry. If practicable, the area should be cordoned off.
- 04. Crane booms shall be lowered to the ground when there is danger of high wind. Cranes with raised booms left overnight at operating units shall have load line tied off to a permanent structure to prevent pivoting.
- 05. Do not leave suspended loads unattended.
- 06. Operators shall lock the load and boom hoists and set the cabin locked before leaving the cab.
- 07. Extreme caution shall be exercised while working near high voltage electrical wires or equipment as contact with these can be extremely dangerous. Rocking motion of the boom under varying loads must be considered in order to maintain a safe distance from any electrical conductor.
- 08. If crane should contact high voltage line and cannot be disengaged by crane movement, do not step from crane to ground in such a way that you will touch the ground and crane simultaneously and be electrocuted. Either get power cut off or jump from the crane to the ground.
- 09. When necessary use a tag to control the load.
- 10. Truck cranes must be properly blocked and be on firm footing before lifting a heavy load with a low boom. Employees must stand clear of the swing of the crane and keep out from under suspended loads.

11. Riding on crane blocks or crane loads is prohibited.

Flatbeds and pick ups:

- 01. See that the truck is loaded in such a way that material will not shift or fall off in transit. Use chain and load binders when required.
- 02. Do not haul portable (wheel type) tool boxes on the bed of the truck.
- 03. Preparatory to towing trailers, be sure the hitch is well secured.

Bulldozers and Fronted Loaders:

- 01. Allow no one on crawler tracks of the machine while it is in motion.
- 02. Watch carefully for personnel or obstructions while reversing.
- 03. Watch for possibility of cave off while working near edge of excavations.

12. APPLY ONLINE FOR APPRENTICE, ELIGIBILITY, VACANCY, & SELECTION PROCESS

SELECTION PROCESS FOR APPRENTICE

The selection process of IOCL Apprentice 2021 has three stages such as written test, document verification, and Physical fitness. Here are the details.

Written Test

- The eligible candidates who have successfully applied will get the Hall Ticket for the exam.
- The candidates will have to secure a minimum of 40% marks in the written test to qualify for the selection process.
- The minimum qualifying marks shall be 35% for candidates belonging to SC/ST/PwBD categories against reserved positions.
- Qualified candidates will be called for the next stage of the exam.

DOCUMENT VERIFICATION

Depending on the Merit lists, candidates will be called for document verification. Here is a list of documents that will be required:

- 10th Pass/Matriculation certificate issued by the concerned education board
- SC/ST/OBC(NCL)/Disability/EWS-Income & Asset Certificate Competent Authority (if applicable)
- Class XII or SCVT/Graduation/Diploma in Engineering
- Class XII/Final ITI Marksheet and certificate.
- Conversion certificate from CGPA/OGPA/Letter Grade to the percentage of marks, if applicable.
- Skill certificate issued by an awarding body if applicable
- Any other Certificate, as specified.

PRE-ENGAGEMENT PHYSICAL FITNESS

- Selected candidates have to fulfill the minimum physical fitness standard/parameters.
- Medical examination of PwBD candidates shall be with due consideration to the provisions of Rights of Persons.
- Those candidates who will be declared fit by the authority will join as an apprentice.

VACANCY FOR APPRENTICE

The conducting body has specified the number of vacancies as per the region and posts. There are a total of 505 vacancies across India. In the below tabular, the region-wise vacancies have been mentioned:

Region	vacancy
West Bengal	221
Bihar	76
Odisha	66
Jharkhand	41
Assam	80
West Bengal/ Bihar/ Odisha/ Jharkhand/ Assam	21
Total	505

Salary Component	O4(INID)
	Structure (INR)
Basic pay	24,900
DA (126.9% of Basic pay)	31,598
Perks (50% of Basic pay)	12,450
HRA (For metro cities)	7,470
EPF (12% of Basic pay plus DA)	6,780
Total Gross Salary in Rs	8,3198

IOCL Pay Scale

ALLOWANCES

The salary structure and allowances will vary depending on the region and the posts. The PayScale hike of IOCL will be between 30% to 40% that will be merged in the basic pay. Here is the expected salary as per the designation:

The candidates will undergo a 1-year training program as per the disciplines. However, the training period for – Data Entry Operator (Fresher Apprentices) will be 15 months long, and Retail Sales Associate (Fresher) will have a training of 14 months.

CONCLUSION

With liberalization bringing in new talent and increased competition recruitment has taken new strategic dimensions. The overall aim of the recruitment and selection process should be to obtain at minimum cost the number and quality of employees required to satisfy the human resource needs of the company.

It is evident from the study that organizations which have responded to the change in the environment by reviewing its functions have attained success. IOCL through their manpower extensively. This man power plant has closed linkages with the corporate objectives and business plans. These are drawn after a detailed analysis following a sanction.

Departure tender sanction heavily determine the recruitment pattern in the PSU.

Being a PSU also limit it strategies undertaken to market the image of the company. Also it has to meet the quotas set for SC/ST by government. Till I hear back campus recruitment was very much there but it has been discontinued as it was felt that there was some biasedness attached to it as IOCL physics only premier institutes.

In case of recruitment for advertisement the candidates are screened via GATE and other outsourced agencies. The final interview is held by the organization.

Internal hiring is there for managerial level which may or may not involve a written test.

The top management is involved in the recruitment process. The evaluation process involves the assessment of all factors from education to experience, mobility etc., differs depending upon the nature of the job.

IOCL also has taken lead to make its recruitment and selection policy more efficient. It is has started online registration and also result of examination can be seen by candidates on internet which is a great step in today's digital market.

BIBLIOGRAPHY

- ➤ Annual Report of IOCL 2016-17
- ➤ Sustainability Report of IOCL
- www.iocl.com
- www.indianoil.co.in
- www.wikipedia.org

Project Report of BCA Department

Kazi Nazrul University

A Project Submitted in partial fulfillment of

The requirement for the Honors Degree of

Bachelor of Computer Applications

PAYROLL MANAGMENT SYSTEM

Year of Examination: - 2021

Submitted by

Name: Akash Kumar Singh Name: Golu Rajak

Reg No: KNUREG18103000960 Reg No: KNUREG18103001198

Name: Avishek Deep

Reg No: KNUREG18103001168

Name: Abhinash Kumar Singh

Reg No: KNUREG18103001213

Of

Bidhan Chandra College

CERTIFICATE FROM PROJECT GUIDE

This is to certify that this project entitled "EMPLOYEE PAYROLL MANAGEMENT SYSTEM" submitted in partial fulfillment of the degree of BCA, Kazi Nazrul University, done by Mr. _______ Akash Kumar Singh ______ Registration No. ______ Registration No. ______ Golu Rajak ______ Registration No. ______ KNUREG18103000960 ______ , Mr. ______ Avishek Deep ______ Registration No. ______ Registration No. _______ Registration No. _______ Abhinash Kumar ______ Singh ______ Registration No. _______ Singh ______ Registration No. _______ Is an authentic work carried out by him/her at ______ Rajdip Chatterjee ______ under my guidance. The matter embodied in this project work has not been submitted earlier for award of degree or diploma to the best of my knowledge. And belief and project report is developed according to the "BCA PROJECT REPORT STANDARD 2021, KAZI NAZRUL UNIVERSITY".

CONTENTS

- 1. PROJECT INTRODUCTION
- 2. SYSTEM PLANNING
- 3. FEASIBILITY ANALYSIS
- 4. HARDWARE CONFIGURATION
- 5. SOFTWARE CONFIGURATION
- 6. SYSTEM REQUIREMENTS
- 7. SYSTEM IMPLEMENTATION
- 8. PROJECT DESIGNING
- 9. TEST REPORT
- 10. CONCLUSION
- 11.SCREENSHOTS AND SOURCE CODE

Project Introduction

The purpose of this document is to present an overall description and listing of the functionality of The Testing Assistant for Regression Testing. It will explain the scope of the project as well as describe the system environment. This document will also include an easily traceable means by which the user can trace each functionality's brief description. Also included is a user interface specification whereby the user can demonstrate interface standards to be used in designing the system. Furthermore, considerations regarding non-functional requirements and system evolution are addressed.

This document is intended for users of the system including Unit Testers, unit test supervisors, and any individuals involved in testing a new system in development. This document will also be used as a reference for the developers of The Testing Assistant for Regression Testing.

SYSTEM PLANNING

EXISTING SYSTEM:

System Analysis is a detailed study of the various operations performed by a system and their relationships within and outside of the system. Here the key question is- what all problems exist in the present system? What must be done to solve the problem? Analysis begins when a user or manager begins a study of the program using existing system.

During analysis, data collected on the various files, decision points and transactions handled by the present system. The commonly used tools in the system are Data Flow Diagram, interviews, etc. Training, experience and common sense are required for collection of relevant information needed to develop the system. The success of the system depends largely on how clearly the problem is defined, thoroughly investigated and properly carried out through the choice of solution. A good analysis model should provide not only the mechanisms of problem understanding but also the frame work of the solution. Thus it should be studied thoroughly by collecting data about the system. Then the proposed system should be analyzed thoroughly in accordance with the needs.

• System analysis can be categorized into four parts.

- System planning and initial investigation
- Information Gathering
- Applying analysis tools for structured analysis
- Feasibility study
- Cost/ Benefit analysis.

In our existing system all the transaction of books are done manually, So taking more time for a transaction like borrowing a book or returning a book and also for searching of members and books. Another major disadvantage is that to preparing the list of books borrowed and the available books in the library will take more time, currently it is doing as a one day process for verifying all records. So after conducting the feasibility study we decided to make the manual Library management system to be computerized.

FEASIBILITY ANALYSIS

Whatever we think need not be feasible. It is wise to think about the feasibility of any problem we undertake. Feasibility is the study of impact, which happens in the organization by the development of a system. The impact can be either positive or negative. When the positives nominate the negatives, then the system is considered feasible. Here the feasibility study can be performed in two ways such as technical feasibility and Economical Feasibility.

Technical Feasibility:

We can strongly says that it is technically feasible, since there will not be much difficulty in getting required resources for the development and maintaining the system as well. All the resources needed for the development of the software as well as the maintenance of the same is available in the organization here we are utilizing the resources which are available already.

Economic Feasibility

Development of this application is highly economically feasible. The organization needs not spend much for the development of the system already available. The only thing is to be done is making an environment for the development with an effective supervision. If we are doing so; we can attain the maximum usability of the corresponding resources. Even after the development, the organization will not be in a condition to invest more in the organization. Therefore, the system is economically feasible.

HARDWARE CONFIGURATION

• Processor: Pentium III 630MHz

• RAM: 128 MB

• Hard Disk: 20GB

• Monitor: 15" Color monitor

• Key Board: 122 Keys

SOFTWARE CONFIGURATION

- Windows 10
- MySQL Database
- PyCharm
- Chrome Browser

SYSTEM REQUIREMENTS

This management system can be used in Windows 7, Windows 10, Windows 8.1, Ubantu, Kali Linux.

The system must be running Windows 7, Windows 8.1, Windows 10 or Windows 11 operating system and must meet the following hardware requirements.

- For Windows 7 based computers, a 1.60 GHz or higher processor with minimum 2 GB of Ram.
- For Windows 8.1 based computers, a 1.60 GHz or higher processor with minimum 2 GB of Ram.
- For Windows 10 based computers, a 1.60 GHz or higher processor with minimum 2 GB of Ram.
- For Windows 11 based computers, a 1.60 GHz or higher processor with minimum 2 GB of Ram.

SYSTEM IMPLEMENTATION

Implementation is the stage in the project where the theoretical design is turned into a working system. The implementation phase constructs, installs and operates the new system. The most crucial stage in achieving a new successful system is that it will work efficiently and effectively.

There are several activities involved while implementing a new project they are

- End user training
- End user Education
- Training on the application software
- System Design
- Parallel Run and To New System
- Post implementation Review

End user Training:

The successful implementation of the new system will purely upon the involvement of the officers working in that department. The officers will be imparted the necessary training on the new technology.

End User Education:

The education of the end user start after the implementation and testing is over.

When the system is found to be more difficult to understand and complex, more effort is put to educate the end used to make them aware of the system, giving them lectures about the new system and providing them necessary documents and materials about how the system can do this.

Training of application software:

After providing the necessary basic training on the computer awareness, the users will have to be trained upon the new system such as the screen flows and screen design type of help on the screen , type of errors while entering the data , the corresponding validation check at each entry and the way to correct the data entered. It should then cover information needed by the specific user or group to use the system.

Post Implementation View:

The department is planning a method to know the states of the past implementation process. For that regular meeting will be arranged by the concerned officers about the implementation problem and success

PROJECT DESIGNING

Design Document

- The entire system is projected with a physical diagram which specifics the actual storage parameters that are physically necessary for any database to be stored on to the disk. The overall systems existential idea is derived from this diagram.
- The relation upon the system is structure through a conceptual ER-Diagram, which not only specifics the existential entities but also the standard relations through which the system exists and the cardinalities that are necessary for the system state to continue.

Test report

Is the menu bar displayed in the appropriate contested some system related features included either in menus or tools? Do pull —Down menu operation and Tool-bars work properly? Are all menu function and pull down sub function properly listed?; Is it possible to invoke each menu function using a logical assumptions that if all parts of the system are correct, the goal will be successfully achieved.? In adequate testing or non-testing will leads to errors that may appear few months later.

This create two problem

- 1. Time delay between the cause and appearance of the problem.
- 2. The effect of the system errors on files and records within the system

The purpose of the system testing is to consider all the likely variations to which it will be suggested and push the systems to limits. The testing process focuses on the logical intervals of the software ensuring that all statements have been tested and on functional interval is conducting tests to uncover errors and ensure that defined input will produce actual results that agree with the required results.

Program level testing, modules level testing integrated and carried out.

CONCLUSION Our project is only a humble venture to satisfy the needs in a normal employee management system. This package shall prove to be a powerful package in satisfying all the requirements of the organization. The objective of software planning is to provide a frame work that enables the manger to make reasonable estimates made within a limited time frame at the beginning of the software project and should be updated regularly as the project progresses. Last but not least it is no the work that played the ways to success but **ALMIGHTY**

Home Page



Home

Payroll Management System



index.html

```
<!DOCTYPE html>
<html lang="en">

<head>
    <title>Python Flask Bucket List App</title>
    link rel="stylesheet" href="../static/CSS/index.css">

    link rel="stylesheet" href="https://stackpath.bootstrapcdn.com/bootstrap/4.3.1/css/bootstrap.min.css"
        integrity="sha384-
ggOyR0iXCbMQv3Xipma34MD+dH/1fQ784/j6cY/iJTQUOhcWr7x9JvoRxT2MZw1T" crossorigin="an onymous">

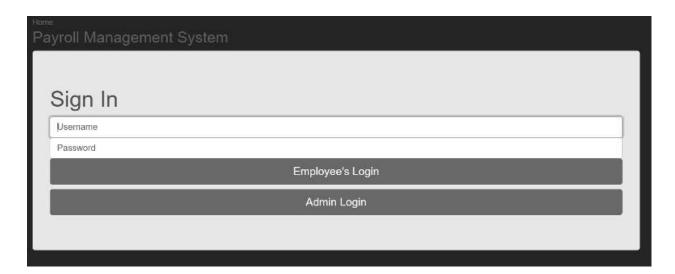
</head>
```

```
<body>
 <div class="padding">
   <img src="../static/home.png" alt="">
 </div>
 <div class="container">
   <div class="header">
     <nav>
       </nav>
     <h3 class="text-muted">Home</h3>
   </div>
   <div class="jumbotron">
     <h1>Payroll Management System</h1>
     <a class="btn btn-lg btn-
success" href="showLogin" role="button">Login</a>
   </div>
   <div class="row marketing">
     <div class="col-lg-6">
     </div>
   </div>
   <footer class="footer">
     © Company 2017
   </footer>
 </div>
</body>
</html>
```

External Css:--

```
.padding{
    display: flex;
    justify-content: center;
    align-items: center;
}
```

Login Page



Login.html

```
<!DOCTYPE html>
<html lang="en">
  <head>
    <title>Sign Up</title>
<link rel="stylesheet" href="https://stackpath.bootstrapcdn.com/bootstrap/4.3.1/c</pre>
ss/bootstrap.min.css" integrity="sha384-
ggOyR0iXCbMQv3Xipma34MD+dH/1fQ784/j6cY/iJTQUOhcWr7x9JvoRxT2MZw1T" crossorigin="an
onymous">
   <link href="../static/css/login.css" rel="stylesheet">
   <script src="../static/js/jquery-1.11.2.js"></script>
   <script src="../static/js/login.js"></script>
   <script src="../static/js/admin.js"></script>
  </head>
  <body>
   {% with messages = get_flashed_messages() %}
  {% if messages %}
   {% for message in messages %}
     {{ message }}
   {% endfor %}
   {% endif %}
{% endwith %}
```

```
<div class="container">
     <div class="header">
       <nav>
         <a href="index">Home</a>
         </nav>
       <h3 class="text-muted">Payroll Management System</h3>
     </div>
     <div class="jumbotron">
       <h1>Sign In</h1>
       <form class="form-signin">
       <label for="inputEmail" class="sr-only">Username</label>
       <input type="username" name="inputusername" id="inputusername" class="for</pre>
m-control" placeholder="Username" required autofocus>
       <label for="inputPassword" class="sr-only">Password</label>
       <input type="password" name="inputPassword" id="inputPassword" class="for</pre>
m-control" placeholder="Password" required>
       <button id="btnlogin" class="btn btn-lg btn-primary btn-</pre>
block" type="button">Employee's Login</button>
       <button id="adminlogin" class="btn btn-lg btn-primary btn-</pre>
block" type="button">Admin Login</button>
     </form>
     </div>
     <footer class="footer">
       © Company 2017
     </footer>
   </div>
 </body>
</html>
```

External Css:--

```
@charset "utf-8";
@import url(http://weloveiconfonts.com/api/?family=fontawesome);
[class*="fontawesome-"]:before {
  font-family: 'FontAwesome', sans-serif;
```

```
}
body {
  background: #2c3338;
  color: #606468;
 font: 87.5%/1.5em 'Open Sans', sans-serif;
 margin: 0;
}
input {
  border: none;
  font-family: 'Open Sans', Arial, sans-serif;
  font-size: 16px;
 line-height: 1.5em;
 padding: 0;
  -webkit-appearance: none;
}
p {
 line-height: 1.5em;
}
after { clear: both; }
#login {
 margin: 50px auto;
 width: 320px;
}
#login form {
  margin: auto;
  padding: 22px 22px 22px;
 width: 100%;
 border-radius: 5px;
  background: #282e33;
 border-top: 3px solid #434a52;
 border-bottom: 3px solid #434a52;
}
#login form span {
  background-color: #363b41;
  border-radius: 3px 0px 0px 3px;
  border-right: 3px solid #434a52;
  color: #606468;
  display: block;
  float: left;
 line-height: 50px;
 text-align: center;
 width: 50px;
```

```
height: 50px;
}
#login form input[type="text"] {
  background-color: #3b4148;
  border-radius: 0px 3px 3px 0px;
  color: #a9a9a9;
  margin-bottom: 1em;
  padding: 0 16px;
  width: 235px;
  height: 50px;
}
#login form input[type="password"] {
  background-color: #3b4148;
  border-radius: 0px 3px 3px 0px;
  color: #a9a9a9;
  margin-bottom: 1em;
  padding: 0 16px;
  width: 235px;
  height: 50px;
}
#login form input[type="submit"] {
  background: #b5cd60;
  border: 0;
  width: 100%;
  height: 40px;
  border-radius: 3px;
  color: white;
  cursor: pointer;
  transition: background 0.3s ease-in-out;
}
#login form input[type="submit"]:hover {
  background: #16aa56;
}
```

External JS:--

login.js

```
$(document ).ready(function()
        $('#btnlogin').click(function(){
            $.ajax({
                url: '/login',
                data: $('form').serialize(),
                type: 'POST',
                success: function(response){
                   window.location = "../showProfile";
                },
                error: function(error){
                    console.log(error);
                }
            });
        return false;
        });
    });
```

admin.js

```
$(document ).ready(function()
{
    $('#adminlogin').click(function(){

    $.ajax({
        url: '/adminlogin',
        data: $('form').serialize(),
        type: 'POST',
        success: function(response){
            window.location = "../showAdminhome";
        },
        error: function(error){
            console.log(error);
      }
}
```

```
});
return false;
});
}
```

Admin Dashboard Page



AdminHome.html

```
</head>
 <body>
   <div class="container">
     <div class="header">
       <nav>
        <a href="index">Home</a>
        </nav>
       <h3 class="text-muted">Admin Dashboard</h3>
     </div>
     <div class="jumbotron">
       <button id="btnaddemployee" class="btn btn-lg btn-primary btn-</pre>
block" type="button">Add an Employee</button>
       <button id="btnreport" class="btn btn-lg btn-primary btn-</pre>
block" type="button">Show Report</button>
     </div>
     <footer class="footer">
       © Company 2017
     </footer>
   </div>
 </body>
</html>
```

External Css:--

```
@charset "utf-8";
@import url(http://weloveiconfonts.com/api/?family=fontawesome);
[class*="fontawesome-"]:before {
  font-family: 'FontAwesome', sans-serif;
}
body {
```

```
background: #2c3338;
  color: #606468;
 font: 87.5%/1.5em 'Open Sans', sans-serif;
 margin: 0;
}
input {
  border: none;
  font-family: 'Open Sans', Arial, sans-serif;
  font-size: 16px;
 line-height: 1.5em;
 padding: 0;
  -webkit-appearance: none;
}
p {
 line-height: 1.5em;
}
after { clear: both; }
#login {
 margin: 50px auto;
 width: 320px;
}
#login form {
  margin: auto;
  padding: 22px 22px 22px;
 width: 100%;
 border-radius: 5px;
 background: #282e33;
 border-top: 3px solid #434a52;
 border-bottom: 3px solid #434a52;
}
#login form span {
  background-color: #363b41;
  border-radius: 3px 0px 0px 3px;
  border-right: 3px solid #434a52;
  color: #606468;
  display: block;
 float: left;
 line-height: 50px;
 text-align: center;
 width: 50px;
 height: 50px;
}
```

```
#login form input[type="text"] {
  background-color: #3b4148;
  border-radius: 0px 3px 3px 0px;
  color: #a9a9a9;
  margin-bottom: 1em;
  padding: 0 16px;
 width: 235px;
 height: 50px;
}
#login form input[type="password"] {
  background-color: #3b4148;
  border-radius: 0px 3px 3px 0px;
  color: #a9a9a9;
  margin-bottom: 1em;
  padding: 0 16px;
 width: 235px;
 height: 50px;
}
#login form input[type="submit"] {
  background: #b5cd60;
  border: 0;
 width: 100%;
 height: 40px;
  border-radius: 3px;
  color: white;
  cursor: pointer;
  transition: background 0.3s ease-in-out;
#login form input[type="submit"]:hover {
  background: #16aa56;
}
```

External JS:--

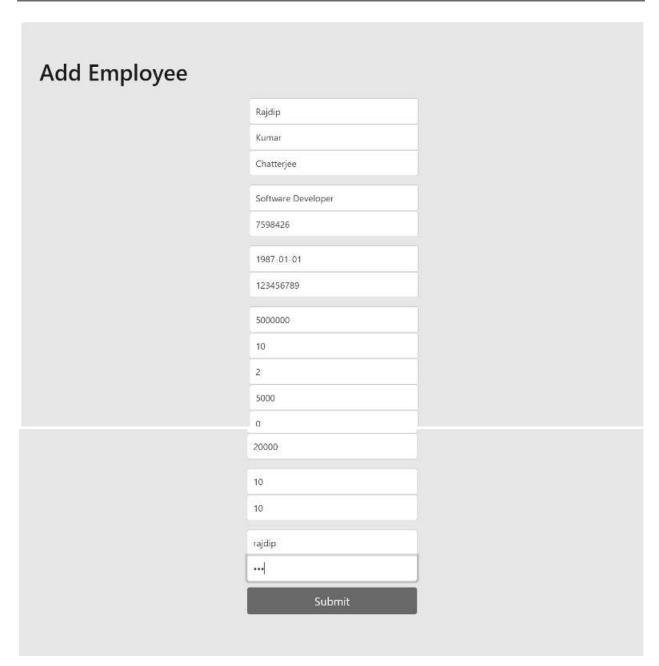
report.js

```
$.ajax({
    url: '/adminlogin',
    data: $('form').serialize(),
    type: 'POST',
    success: function(response){
        window.location = "../showReport";
    },
    error: function(error){
        console.log(error);
    }
    });
    return false;
});
```

addemp.js

```
$(document ).ready(function()
    {
        $('#btnaddemployee').click(function(){
            $.ajax({
                url: '/adminlogin',
                data: $('form').serialize(),
                type: 'POST',
                success: function(response){
                    window.location = "../showSignUp";
                },
                error: function(error){
                    console.log(error);
                }
            });
        return false;
        });
    });
```

Add Employee Page



AddEmployee.html

<link rel="stylesheet" href="https://stackpath.bootstrapcdn.com/bootstrap/4.3.1/c
ss/bootstrap.min.css" integrity="sha384-</pre>

```
ggOyR0iXCbMQv3Xipma34MD+dH/1fQ784/j6cY/iJTQUOhcWr7x9JvoRxT2MZw1T" crossorigin="an
onymous">
   <link href="../static/css/signup.css" rel="stylesheet">
   <script src="../static/js/jquery-1.11.2.js"></script>
   <script src="../static/js/signUp.js"></script>
  </head>
  <body>
   <div class="container">
      <div class="header">
       <nav>
          <a href="showAdminhome">Back</a>
         </nav>
        <h3 class="text-muted">Admin Home</h3>
     </div>
     <div class="jumbotron">
        <h1>Add Employee</h1>
        <form class="form-signin">
        <div class="form-group" >
        <label for="inputFName" class="sr-only">First Name</label>
       <input type="Fname" name="inputFName" id="inputFName" class="form-</pre>
control" placeholder="First Name" required autofocus>
       <label for="inputMName" class="sr-only">Middle Name</label>
       <input type="Mname" name="inputMName" id="inputMName" class="form-</pre>
control" placeholder="Middle Name" required autofocus>
       <label for="inputLName" class="sr-only">Last Name</label>
       <input type="Lname" name="inputLName" id="inputLName" class="form-</pre>
control" placeholder="Last Name" required autofocus>
        </div>
        <div class="form-group" >
        <label for="inputDesignation" class="sr-only">Designation</label>
        <input type="Designation" name="inputDesignation" id="inputDesignation" c</pre>
lass="form-control" placeholder="Designation" required autofocus>
        <label for="inputID" class="sr-only">Employee ID</label>
       <input type="ID" name="inputID" id="inputID" class="form-</pre>
control" placeholder="Employee ID" required autofocus>
        </div>
```

```
<div class="form-group" >
        <label for="inputDOB" class="sr-only">Date of Birth</label>
        <input type="DOB" name="inputDOB" id="inputDOB" class="form-</pre>
control" placeholder="YYYY-MM-DD" required autofocus>
        <label for="inputContact" class="sr-only">Contact Number</label>
        <input type="Contact" name="inputContact" id="inputContact " class="form-</pre>
control" placeholder="Ph. Number" required autofocus>
        </div>
        <div class="form-group" >
        <label for="inputBasic" class="sr-only">Basic Salary</label>
        <input type="basic" name="inputBasic" id="inputBasic " class="form-</pre>
control" placeholder="Basic Salary" required autofocus>
        <label for="inputOvertime" class="sr-only">Overtime</label>
        <input type="Overtime" name="inputOvertime" id="inputOvertime" class="for</pre>
m-control" placeholder="Overtime(hours)" required autofocus>
        <label for="inputVPF" class="sr-only">Voluntary Provisional Fund</label>
        <input type="VPF" name="inputVPF" id="inputVPF" class="form-</pre>
control" placeholder="VPF(%)" required autofocus>
        <label for="inputMedico" class="sr-only">Medical Compensation</label>
        <input type="Medico" name="inputMedico" id="inputMedico" class="form-</pre>
control" placeholder="Medical Compensation" required autofocus>
        <label for="inputLeavepen" class="sr-only">Leave Penalty</label>
        <input type="Leavepen" name="inputLeavepen" id="inputLeavepen" class="for</pre>
m-control" placeholder="Number of Leave Days" required autofocus>
        <label for="inputInsurance" class="sr-only">Insurance</label>
        <input type="Insurance" name="inputInsurance" id="inputInsurance" class="</pre>
form-control" placeholder="Insurance(INR)" required autofocus>
        </div>
        <div class="form-group" >
        <label for="inputPeer" class="sr-only">Peer Rating</label>
        <input type="Peer" name="inputPeer" id="inputPeer" class="form-</pre>
control" placeholder="Rating by Peers (max 10)" required autofocus>
        <label for="inputManager" class="sr-only">Manager Rating</label>
        <input type="Manager" name="inputManager" id="inputManager" class="form-</pre>
control" placeholder="Rating by Manager (max 10)" required autofocus>
        </div>
        <label for="inputEmail" class="sr-only">username</label>
        <input type="email" name="inputEmail" id="inputEmail" class="form-</pre>
control" placeholder="Pick a Username" required autofocus>
        <label for="inputPassword" class="sr-only">Password</label>
```

External Css:--

```
body {
  padding-top: 40px;
 padding-bottom: 40px;
}
.form-signin {
  max-width: 330px;
 padding: 15px;
 margin: 0 auto;
.form-signin .form-signin-heading,
.form-signin .checkbox {
  margin-bottom: 10px;
}
.form-signin .checkbox {
  font-weight: normal;
.form-signin .form-control {
  position: relative;
  height: auto;
  -webkit-box-sizing: border-box;
     -moz-box-sizing: border-box;
          box-sizing: border-box;
  padding: 10px;
```

```
font-size: 16px;
}
.form-signin .form-control:focus {
  z-index: 2;
}
.form-signin input[type="email"] {
  margin-bottom: -1px;
  border-bottom-right-radius: 0;
  border-bottom-left-radius: 0;
}
.form-signin input[type="password"] {
  margin-bottom: 10px;
  border-top-left-radius: 0;
  border-top-right-radius: 0;
}
```

External JS:--

```
$(function(){
    $('#btnSignUp').click(function(){
        $.ajax({
            url: '/signUp',
            data: $('form').serialize(),
            type: 'POST',
            success: function(response){
                console.log(response)
            },
            error: function(error){
                console.log(error);
            }
        });
        return false;
   });
});
```

Company Report



ShowReport.html

```
<!DOCTYPE html>
<html xmlns="http://www.w3.org/1999/xhtml">
<head>
    <meta charset="utf-8" />
    <meta name="viewport" content="width=device-width, initial-scale=1, maximum-</pre>
scale=1" />
    <meta name="description" content="" />
    <meta name="author" content="" />
    <title>REPORT</title>
    <!-- BOOTSTRAP CORE STYLE -->
    <link href="../static/css/profile.css" rel="stylesheet">
    <!-- CUSTOM STYLE -->
    <link href="../static/css/custom-style.css" rel="stylesheet" />
    <!-- GOOGLE FONTS -->
    <link href='http://fonts.googleapis.com/css?family=Open+Sans:400,700,300' rel</pre>
='stylesheet' type='text/css' />
</head>
<body>
   <div class="container">
```

```
<div class="header">
      <nav>
        role="presentation" ><a href="showAdminhome">Back</a>
        </nav>
      <h3 class="text-muted">Company Report</h3>
<div class="container">
    <div class="row pad-top-botm">
       <div class="col-lg-6 col-md-6 col-sm-6">
          <img src="../static/logo.jpg" style="padding-bottom:20px;" />
       </div>
        <div class="col-lg-6 col-md-6 col-sm-6">
             <strong> OxyRed Technologies LLC.</strong>
            <br />
                <i>Address :</i> 245/908 , New York Lane,
            <br />
                Forth Street , Deumark,
            <br />
                United States.
       </div>
   </div>
   <div class="row text-center contact-info">
       <div class="col-lg-12 col-md-12 col-sm-12">
           <hr />
           <span>
               <strong>Email : </strong> info@yourdomain.com
           </span>
           <span>
               <strong>Call : </strong> +95 - 890- 789- 9087
           </span>
            <span>
               <strong>Fax : </strong> +012340-908- 890
           </span>
           <hr />
       </div>
   </div>
   <div class="row pad-top-botm client-info">
       <div class="col-lg-6 col-md-6 col-sm-6">
       <h4> <strong>CEO</strong></h4>
         <strong>Rajdeep Chatterjee</strong>
           <br />
                <br/><b>Address :</b> 145/908 , New York Lane,
            <br />
```

```
United States.
          <br />
          <b>Call :</b> +90-908-567-0987
          <b>E-mail :</b> rajdeep@bidhanchandra.com
       </div>
       <div class="col-lg-6 col-md-6 col-sm-6">
           <h3> <strong>Account Details </strong></h3>
         <b>Total Funds : {{bale}} INR </b>
           <br />
           Report Date : 01st November 2021
       </div>
   </div>
    <div class="row">
       <div class="col-lg-12 col-md-12 col-sm-12">
        <div class="table-responsive">
                         <table class="table table-striped table-
bordered table-hover">
                      <thead>
                         S. No.
                            Particulars
                            Total Amount
                         </thead>
                      1
                            Total Insurance
                            {{sumIns}} INR
                         2
                            Total Provisional Fund
                            {{sumPf}} INR
                         3
                            Total Professional Tax
                            {{sumPt}} INR
                         4
                            Total Income Tax
```

External Css:--

Custom.css:-

```
/* -----
 GENERAL STYLES
*/
body {
  font-family: 'Open Sans', sans-serif;
  font-size:16px;
  line-height:30px;
.pad-top-botm {
  padding-bottom:40px;
  padding-top:60px;
}
h4 {
  text-transform:uppercase;
PAGE STYLES
*/
.contact-info span {
  font-size:14px;
  padding:0px 50px 0px 50px;
```

```
.contact-info hr {
    margin-top: 0px;
margin-bottom: 0px;
}

.client-info {
    font-size:15px;
}

.ttl-amts {
    text-align:right;
    padding-right:50px;
}
```

User Profile



UserProfile.html

```
<link href="../static/css/profile.css" rel="stylesheet">
   <!-- CUSTOM STYLE -->
   <link href="../static/css/custom-style.css" rel="stylesheet" />
   <!-- GOOGLE FONTS -->
   <link href='http://fonts.googleapis.com/css?family=Open+Sans:400,700,300' rel</pre>
='stylesheet' type='text/css' />
</head>
<body>
 {% with messages = get_flashed_messages() %}
 {% if messages %}
   class=flashes>
   {% for message in messages %}
     {{ message }}
   {% endfor %}
   {% endif %}
{% endwith %}
  <div class="container">
     <div class="header">
       <nav>
         <a href="index">Logout</a>
         </nav>
       <h3 class="text-muted">Profile {{key}}</h3>
     </div>
<div class="container">
     <div class="row pad-top-botm">
        <div class="col-lg-6 col-md-6 col-sm-6">
           <img src="../static/logo.jpg" style="padding-bottom:20px;" />
        </div>
         <div class="col-lg-6 col-md-6 col-sm-6">
                        OxyRed Technologies LLC.</strong>
              <strong>
             <br />
                <i>Address :</i> 245/908 , New York Lane,
             <br />
                Forth Street , Deumark,
             <br />
                United States.
        </div>
    </div>
    <div class="row text-center contact-info">
        <div class="col-lg-12 col-md-12 col-sm-12">
```

```
<hr />
            <span>
                <strong>Email : </strong> info@yourdomain.com
            </span>
            <span>
                <strong>Call : </strong> +95 - 890- 789- 9087
            </span>
             <span>
                <strong>Fax : </strong> +012340-908- 890
            </span>
            <hr />
        </div>
    </div>
    <div class="row pad-top-botm client-info">
        <div class="col-lg-6 col-md-6 col-sm-6">
        <h4> <strong>Employee Information</strong></h4>
          <strong> {{fn}} {{mn}} {{ln}}</strong>
            <br />
                 <b>ID :</b> {{key}}<br/>>
                <b>Contact :</b> {{con}}<br/>>
            <b>Date of Birth :</b> {{birthdate}}
        </div>
         <div class="col-lg-6 col-md-6 col-sm-6">
              <h4> <strong>Payslip </strong></h4>
           <br/><b>Bill Amount : {{net}} INR </b>
             <br />
             Bill Date: 01st November 2017
        </div>
    </div>
    <div class="row">
        <div class="col-lg-12 col-md-12 col-sm-12">
          <div class="table-responsive">
                              <table class="table table-striped table-
bordered table-hover">
                          <thead>
                              S. No.
                                  Payment
                                  Amount
                              </thead>
                          1
                                  Basic Salary
                                  {{basicsal}} INR
```

```
2
            Food Allowance
            {{foodall}} INR
          3
            Medical Allowance
            {{medicall}} INR
          4
            Overtime Compensation
            {{otcomp}} INR
          5
            House Rent Allowance
            {{hrall}} INR
          6
            Dearness Allowance
            {{dall}} INR
          7
            Conveyance Allowance
            {{call}} INR
          8
            Performance Bonus
            {{perf}} INR
          </div>
<hr />
<div class="ttl-amts">
 <h4> Total Amount : {{gro}} INR </h4>
</div>
```

```
<br/>
       <div class="table-responsive">
                  <table class="table table-striped table-
bordered table-hover">
               <thead>
                  S. No.
                    Deductions
                    Amount
                  </thead>
               1
                    Insurance
                    {{ins}} INR
                  2
                    Professional Tax
                    {{prot}} INR
                  3
                    Income Tax
                    {{inct}} INR
                  4
                    Provisional Fund
                    {{provf}} INR
                  5
                    Voluntary Provisional Fund
                    {{vprovf}} INR
                  6
                    Leave Penalty
                    {{leapen}} INR
```

Python Backend Code:-

```
from flask import Flask, render_template, json, request
from flaskext.mysql import MySQL
import werkzeug
import werkzeug.security
mysql = MySQL()
app = Flask(__name__)
app.secret_key = 'some_secret'
# MySQL configurations
app.config['MYSQL_DATABASE_USER'] = 'root'
app.config['MYSQL_DATABASE_PASSWORD'] = 'password'
app.config['MYSQL_DATABASE_DB'] = 'payroll'
app.config['MYSQL_DATABASE_HOST'] = 'localhost'
mysql.init_app(app)
@app.route('/')
def home():
    return render_template('index.html')
@app.route('/index')
def main():
    return render_template('index.html')
@app.route('/showLogin')
def showLogin():
    return render_template('login.html')
@app.route('/showSignUp')
def showSignUp():
    return render_template('signup.html')
@app.route('/showAdminhome')
def showAdminhome():
    return render_template('adminhome.html')
@app.route('/login', methods=['POST', 'GET'])
def login():
   _username = request.form['inputusername']
   _password = request.form['inputPassword']
```

```
global usn
    usn = request.form['inputusername']
    print("balle balle " +usn)
    conn = mysql.connect()
    cursor = conn.cursor()
    cursor.execute("SELECT * from Usernames where user_name='" + _username + "' a
nd user pass='" + password + "'")
    data = cursor.fetchone()
    if data is not None:
        print('Logged in successfully')
        return json.dumps({'success': True}), 200, {'message': 'Logged in success
fully'}
   else:
        print('Username or password is wrong')
        return json.dumps({'success': False}), 400, {'error': 'not Logged in succ
essfully'}
@app.route('/showProfile')
def showProfile():
   print("Show profile ")
   global usn
   print(usn)
    conn = mysql.connect()
    cursor = conn.cursor()
    cursor.execute("SELECT Employee_ID from Usernames where user_name='" + (usn)
+ "'")
   data = cursor.fetchone()
    key = str(data[0])
   print(key)
    cursor.execute("SELECT * from Employee where Employee ID='" + str(key) + "'")
    data = cursor.fetchall()
    a, birthdate, fn, mn, ln, des, con = data[∅]
    cursor.execute("SELECT * from Salary where Employee ID='" + str(key) + "'")
   data = cursor.fetchall()
    b, foodall, medicall, basicsal, otcomp, hrall, dall, call, perf = data[0]
   cursor.execute("SELECT * from Deductions where Employee ID='" + str(key) + "'
")
   data = cursor.fetchall()
    c, ins, prot, inct, provf, vprovf, leapen = data[0]
    cursor.execute("SELECT * from Net_Salary where Employee_ID='" + str(key) + "'
")
```

```
data = cursor.fetchall()
   d, gro, ded = data[0]
    print(type(gro) , gro)
   print(type(ded) ,ded)
   net = float(gro) - float(ded)
    return render_template('profile.html', fn=fn, mn=mn, ln=ln, key=key, con=con,
 birthdate=birthdate,
                           basicsal=basicsal, foodall=foodall, medicall=medicall,
otcomp=otcomp, hrall=hrall, dall=dall,
                           call=call, perf=perf, ins=ins, prot=prot, inct=inct, p
rovf=provf, vprovf=vprovf,
                           leapen=leapen, gro=gro, ded=ded, net=net)
@app.route('/showReport')
def showReport():
    conn = mysql.connect()
    cursor = conn.cursor()
    cursor.execute("SELECT SUM(Insurance) from DEDUCTIONS");
    data = cursor.fetchone()
    sumIns = (int(data[0]))
    cursor.execute("SELECT SUM(Professional Tax) from DEDUCTIONS");
   data = cursor.fetchone()
    sumPt = (int(data[0]))
    cursor.execute("SELECT SUM(Income Tax) from DEDUCTIONS");
   data = cursor.fetchone()
    sumIt = (int(data[0]))
    cursor.execute("SELECT SUM(Provisional Fund) from DEDUCTIONS");
   data = cursor.fetchone()
    sumPf = (int(data[0]))
   bale = 1000000 + sumIns + sumPt + sumIt + sumPf
    return render template('Report.html', sumIns=sumIns, sumPf=sumPf, sumPt=sumPt
, sumIt=sumIt, fund=1000000, bale=bale)
@app.route('/adminlogin', methods=['POST', 'GET'])
def adminlogin():
   try:
        username = request.form['inputusername']
        _password = request.form['inputPassword']
        if _username == 'admin' and _password == 'password':
            return json.dumps({'success': True}), 200, {'message': 'Logged in suc
cessfully'}
            return json.dumps({'success': False}), 400, {'error': 'not Logged in
successfully'}
```

```
except Exception as e:
        return json.dumps({'error': str(e)})
@app.route('/signUp', methods=['POST', 'GET'])
def signUp():
   try:
        _fname = request.form['inputFName']
        _mname = request.form['inputMName']
        _lname = request.form['inputLName']
        design = request.form['inputDesignation']
        id = request.form['inputID']
        dob = request.form['inputDOB']
        _contact = request.form['inputContact']
        basic = request.form['inputBasic']
        overtime = request.form['inputOvertime']
       _vpf = request.form['inputVPF']
        medico = request.form['inputMedico']
        _leavepen = request.form['inputLeavepen']
        _insurance = request.form['inputInsurance']
        _peer = request.form['inputPeer']
        manager = request.form['inputManager']
        email = request.form['inputEmail']
        password = request.form['inputPassword']
        basic = float( basic)
        medico = float( medico)
        overtime = float(_overtime)
        leavepen = float( leavepen)
        vpf = float(_vpf)
        insurance = float( insurance)
        peer = float( peer)
        manager = float(_manager)
        if medico > (0.5 * basic):
            medico = 0.5 * basic
        food = 0.05 * basic
        _food = str(_food)
        _{hra} = 0.4 * basic
        hra = str( hra)
        _da = 0.2 * basic
        da = str( da)
        ca = 0.05 * basic
        _{ca} = str(_{ca})
       _mc = medico
        _mc = str(_mc)
```

```
_ot = overtime * 0.05 * basic
        _{ot} = str(_{ot})
        _pf = 0.12 * basic
        _pf = str(_pf)
        _pt = 100.0
        _pt = str(_pt)
        it = 0.1 * basic
        _it = str(_it)
        if leavepen >= 4:
            _{lp} = leavepen * 0.05 * basic
        else:
            _{1p} = 0.0
        _{lp} = str(_{lp})
        _vpf = vpf / 100 * basic
        _vpf = str(_vpf)
        _insurance = str(_insurance)
        _{pb} = 10.0
        rating = (peer + manager) / 2
        if rating >= 5:
            _{pb} = 0.05 * basic
        if rating >= 7:
            _{pb} = 0.07 * basic
        if rating >= 8:
            _{pb} = 0.1 * basic
        _{pb} = str(_{pb})
        _gross = float(_food) + float(_hra) + float(_da) + float(_ca) + float(_mc
) + float(_ot) + float(_pb) + float(
            _basic)
        _gross = str(_gross)
        _deductions = float(_pf) + float(_pt) + float(_it) + float(_lp) + float(_
vpf) + float(_insurance)
        _deductions = str(_deductions)
        # validate the received values
        if _fname and _email and _password:
            # All Good, let's call MySQL
            conn = mysql.connect()
            cursor = conn.cursor()
            # _hashed_password = generate_password_hash(_password)
```

```
_hashed_password = werkzeug.security.generate_password_hash(_password
)
            cursor.execute(
                "INSERT into EMPLOYEE(First_Name, Middle_Name, Last_Name, Designatio
n, Employee_ID,Date_of_Birth, Contact_Number)values('" + _fname + "','" + _mname
+ "','" + _lname + "','" + _design + "'," + _id + ",'" + _dob + "'," + _contact +
 ")")
            # cursor.callproc('sp_createUser',(_name,_email,_password))
            data = cursor.fetchall()
            if len(data) is 0:
                conn.commit()
                return json.dumps({'error': str(data[0])})
            cursor.execute(
                "INSERT into SALARY(Employee ID, Food Allowance, Medical Compensat
ion, Overtime_Compensation, HRA,Dearness_Allowance,Conveyance_Allowance, Basic_Sa
lary, Performance_Bonus)values(" + _id + "," + _food + "," + _mc + "," + _ot + ",
" + _hra + "," + _da + "," + _ca + "," + _basic + "," + _pb + ")")
            data = cursor.fetchall()
            if len(data) is 0:
                conn.commit()
            else:
                return json.dumps({'html': '<span>Enter the required fields</span
>'})
            cursor.execute(
                "INSERT into DEDUCTIONS(Employee ID, Insurance, Professional Tax,
Income_Tax, Provisional_Fund, VPF, Leave_Penalty)values(" + _id + "," + _insuranc
e + "," + _pt + "," + _it + "," + _pf + "," + _vpf + "," + _lp + ")")
            data = cursor.fetchall()
            if len(data) is 0:
                conn.commit()
            else:
                return json.dumps({'html': '<span>Enter the required fields</span
>'})
            cursor.execute(
                "INSERT into Net_Salary(Employee_ID,Gross_Salary, Total_Deduction
s)values(" + _id + "," + _gross + "," + _deductions + ")")
            data = cursor.fetchall()
            if len(data) is 0:
                conn.commit()
            else:
                return json.dumps({'html': '<span>Enter the required fields</span
>'})
```

```
cursor.execute(
                "INSERT into Usernames(Employee_ID,user_name,user_pass)values(" +
_id + ",'" + _email + "','" + _password + "')")
            data = cursor.fetchall()
            if len(data) is 0:
                conn.commit()
            else:
                return json.dumps({'html': '<span>Enter the required fields</span
>'})
            cursor.execute("SELECT SUM(Insurance) from DEDUCTIONS");
            data = cursor.fetchone()
            sumIns = (int(data[0]))
            cursor.execute("SELECT SUM(Professional Tax) from DEDUCTIONS");
            data = cursor.fetchone()
            sumPt = (int(data[0]))
            cursor.execute("SELECT SUM(Income Tax) from DEDUCTIONS");
            data = cursor.fetchone()
            sumIt = (int(data[0]))
            cursor.execute("SELECT SUM(Provisional Fund) from DEDUCTIONS");
            data = cursor.fetchone()
            sumPf = (int(data[0]))
            fund = 1000000
            cursor.execute(
                "INSERT INTO Employer(Total_Insurance,Total_Professional_Tax, Tot
al Provisional Fund, Total Income Tax, Account Balance) values ('" + str(
                    sumIns) + "','" + str(sumPt) + "','" + str(sumPf) + "','" + s
tr(sumIt) + "'," + str(fund) + ")")
            if len(data) is not 0:
                conn.commit()
                return json.dumps({'message': 'User Added!'})
            else:
                return json.dumps({'html': '<span>Enter the required fields</span
>'})
    except Exception as e:
        return json.dumps({'error': str(e)})
   # finally:
   # cursor.close()
   # conn.close()
if __name__ == "__main__":
    app.run(debug=True, port=5002)
```

Project Report of BCA Department

Automated Teller Machine

A PROJET REPORT SUBMITTED TO



BIDHAN CHANDRA COLLEGE, ASANSOL AFFILATED TO



KAZI NAZRUL UNIVERSITY

FOR THE PARTIAL FULLFILLMENT FOR QUALIFYING DEGREE OF BACHELOR OF COMPUTER APPLICATIONS

SESSION 2018-2021

SUBMITTED TO: SUBMITTED BY:

Mr. Rajdip Chatterjee Rhythm Kedia

Mr. Apurba Das Roll: 1031801125010012

Ms. Gitanjali Roy Registration no: KNUREG18103000944

Mr. Subhrajyoti Chakraborty

ACKNOWLEDGMENT

A formal statement of acknowledgement is hardly sufficient to express our gratitude towards the personalities who have helped us to undertake and carry out this project. We hereby convey our thankfulness and obligation to all those who are providing ME valuable help, support and guidance to carry on this project.

First and foremost, we express our gratitude towards Rajdip Sir and Apurba Sir. Their keen interest and encouragement has been of immense help to me. They gave me unending support and helped me in numerous ways from the stage when the idea of the project was conceived. They were always there to hear me and to give advice. They showed me different ways to approach a problem and the need to be persistent to accomplish any goal.

We sincerely feel obliged to them for their unending efforts in guiding me for this project that will be great assistance to me in my future of the subject matter.

Rhythm kedia.

CERTIFICATE

TO WHOM IT MAY CONCERN

This is to certify that the project has been submitted by Rhythm kedia pursuing BCA 6th semester at Bidhan Chandra college, Asansol, under took a project entitled "Automated Teller Machine" which is a record of bonafide work carried out by him under my supervision. In my knowledge, this work has not been submitted, either in part or in full, to any other university or institute for the award of degree. He had submitted the report in time. They had done good work and have fulfilled all the requirements.

Project Guide:

Mr. Rajdip Chatterjee

Mr. Apurba Das

Bidhan chandra College

Asansol.

Table of Content

Sr.no.	Content	<u>Page</u>	Remarks
		<u>no.</u>	
I	REPORT (Automated Teller Machine)	1	
II	CERTIFICATE	2	
III	ACKNOWLDGEMENT	3	
IV	INTRODUCTION	5	
V	ENVIRONMENTVB.NET(Front End)MS Access(Back End)	6-10	
VI	CODING	11-12	
VII	REQUIREMENTSoftware RequirementHardware Requirement	13	
VIII	DATA FLOW DIAGRAM	14	
IX	SCREENSHOTS	15-24	
X	SCOPE OF PROJECT	25	
XI	CONCLUSION	26	
XII	BIBLIOGRAPHY	27	

Automated Teller Machine

INTRODUCTION

An automated teller machine (ATM) is an electronic banking outlet that allows customers to complete basic transactions without the aid of a branch representative or teller. Anyone with a credit card or debit card can access most ATMs.

The first ATM appeared in London in 1967, and in less than 50 years, ATMs spread around the globe, securing a presence in every major country and even tiny little island nations such as Kiribati and the Federated States of Micronesia.

The user insert the card into ATM to access the account and process their account transactions. The ATM card has different number of applications and is well worth the small effort required to apply for one. You can reduce the credit card fees. Today consumers use ATM in stores, petrol stations or even at local shops.

This project entitled Automated Teller Machine aims at providing an insight into how to uses ATM. The information provided in this project is just a glimpse of large ocean of information.

ENVIRONMENT

• VB.NET

- Visual Basic .NET (VB.NET) is an object-oriented computer programming language implemented on the .NET Framework. Although it is an evolution of classic Visual Basic language, it is not backwards-compatible with VB6, and any code written in the old version does not compile under VB.NET.
- Like all other .NET languages, VB.NET has complete support for object-oriented concepts. Everything in VB.NET is an object, including all of the primitive types (Short, Integer, Long, String, Boolean, etc.) and user-defined types, events, and even assemblies. All objects inherits from the base class Object.
- VB.NET is implemented by Microsoft's .NET framework. Therefore, it
 has full access to all the libraries in the .Net Framework. It's also
 possible to run VB.NET programs on Mono, the open-source
 alternative to .NET, not only under Windows, but even Linux or Mac
 OSX.

The following reasons make VB.Net a widely used professional language -

- Modern, general purpose.
- Object oriented.
- Component oriented.
- Easy to learn.
- Structured language.
- It produces efficient programs.
- It can be compiled on a variety of computer platforms.
- Part of .Net Framework.

The .Net Framework

The .Net framework is a revolutionary platform that helps you to write the following types of applications —

- Windows applications
- · Web applications
- · Web services

The .Net framework applications are multi-platform applications. The framework has been designed in such a way that it can be used from any of the following languages: Visual Basic, C#, C++, Jscript, and COBOL, etc.

All these languages can access the framework as well as communicate with each other.

The .Net framework consists of an enormous library of codes used by the client languages like VB.Net. These languages use object-oriented methodology.

Following are some of the components of the .Net framework -

- Common Language Runtime (CLR)
- The .Net Framework Class Library
- Common Language Specification
- Common Type System
- Metadata and Assemblies
- Windows Forms
- ASP.Net and ASP.Net AJAX
- ADO.Net
- Windows Workflow Foundation (WF)
- Windows Presentation Foundation
- Windows Communication Foundation (WCF)
- LINQ

Ms Access (Database)

Microsoft Access is a Database Management System (DBMS) from Microsoft that combines the relational Microsoft Jet Database Engine with a graphical user interface and software development tools. It is a member of the Microsoft Office suite of applications, included in the professional and higher editions.

- Microsoft Access is just one part of Microsoft's overall data management product strategy.
- It stores data in its own format based on the Access Jet Database Engine.
- Like relational databases, Microsoft Access also allows you to link related information easily. For example, customer and order data. However, Access 2016 also complements other database products because it has several powerful connectivity features.
- It can also import or link directly to data stored in other applications and databases.
- As its name implies, Access can work directly with data from other sources, including many popular PC database programs, with many SQL (Structured Query Language) databases on the desktop, on servers, on minicomputers, or on mainframes, and with data stored on Internet or intranet web servers.
- Access can also understand and use a wide variety of other data formats, including many other database file structures.
- You can export data to and import data from word processing files, spreadsheets, or database files directly.
- Access can work with most popular databases that support the Open Database Connectivity (ODBC) standard, including SQL Server, Oracle, and DB2.
- Software developers can use Microsoft Access to develop application software.

Microsoft Access stores information which is called a database. To use MS Access, you will need to follow these four steps —

- **Database Creation** Create your Microsoft Access database and specify what kind of data you will be storing.
- **Data Input** after your database is created, the data of every business day can be entered into the Access database.
- Query this is a fancy term to basically describe the process of retrieving information from the database.
- Report (optional) Information from the database is organized in a nice presentation that can be printed in an Access Report.

Architecture

- Access calls anything that can have a name an object. Within an Access desktop database, the main objects are tables, queries, forms, reports, macros, data macros, and modules.
- If you have worked with other database systems on desktop computers, you might have seen the term database used to refer to only those files in which you store data.
- But, in Access, a desktop database (.accdb) also includes all the major objects related to the stored data, including objects you define to automate the use of your data.

Microsoft Access has the look and feel of other Microsoft Office products as far as its layout and navigational aspects are concerned, but MS Access is a database and, more specifically, a relational database.

- Before MS Access 2003, the file extension was *.mdb, but in MS Access 2016 the extension has been changed to *.accdb extension.
- Early versions of Access cannot read accdb extensions but MS Access 2007 and later versions can read and change earlier versions of Access.

- An Access desktop database (.accdb or .mdb) is a fully functional RDBMS.
- It provides all the data definition, data manipulation, and data control features that you need to manage large volumes of data.
- You can use an Access desktop database (.accdb or .mdb) either as a standalone RDBMS on a single workstation or in a shared client/server mode across a network.
- A desktop database can also act as the data source for data displayed on webpages on your company intranet.
- When you build an application with an Access desktop database, Access is the RDBMS.

CODING

CASH WITHDRAW CODING

```
M Fix Edit View GE Project State Debug TeS Analyza Tooks Extensions Window Help
                                                                                                                                                                                                                                                                                                                                      Project
    Q+01数-監督がフ-3-000p + ANYCRO + ▶ Not-数回。包括 3 字 ■ V 1 3 。
                                                                                                                                                                                                                                                                                                                                                                                                                                                    I/D Live Share
        Ferminat 7 Ferminat Design Ferminat Ferminat Fermina Ferminat Ferminate Ferm
                                                                                                                                                                                                                                                                                                                                                                             🗢 👂 Sellation Explicter
                                                                                                                                                                                                                                                                                                                                                                                             ್ ಗಳ ನಿಂದಾರದ ಅ
                                                             * # (mambinum)

Private Sun Button! Click(sender As coject, e As EventArgs) Handles Button! Click
                                                                                                                                                                                                                                                                                                                                                                                                                                                                                      p.
                                                                                                                                                                                                                                                                                                                                                                                               🖂 Schalius Project (1 of 1 project)
                                                                                                                                                                                                                                                                                                                                                                                                    Project

Ny Project

Ny Project

References
                                                                                                                                                                                                                                                                                                                                                                                                 A Reference
(i) Approofing
(ii) Franchis
(iii) Franchis
                                                                                           while i <> maxrows + 1
                                                                                            If Label2.Text - ds.Tables("pin").Rows(i)("accno") Then
                                                                                                         current = ds.Fables("pin").Rows(i)("amt")
                                                                                                         balance = current TextBox1.Text
                                                                                                         daily()
                                                                                                         Dim cb As New OleDb.OleDbCommandBuilder(da)
                                                                                                        ds.Tables("pin").Rows(i).Item("amt") = balance
da.Update(ds, "pin")
MsgBox("Daily Transaction Updated")
                                                                                                         Exit While
                                                                                           Elself 1 - maxrows Then
                                                                                                                                                                                                                                                                                                                                                                                             世界を
                                                                                                      MsgBox("INVALID PIN number!!!")
                                                                                                                       Exit While
                                                                                                           End If
                                                                                           End While
                                                                                           currentrow * it
                                                                                          Cotch fx As Exception
                                    A No lunier found
                                                                                                                                                                                                                                                                                                                ) threat Chill SPC CRU
                                                                                                                                                                                                                                                                                                                                                                                                                     T Addre Source Control - 4:
```

```
M Fix Edit Vivo GE Project Build Robing Red Analyza Rock Extensions Window Hally Search (2017)
     O + O - 23 - Ea Ed W D - T - Oxford - Any CRU
                                                                                                                                                                                         (4. ▶ Marx 数 图 ) 智格 3.72 ■ Viole )
                                                                                                                                                                                                                                                                                                                                                                                                                                                                                                                                                                                 IAD Live Shake
         Formant 7 Formand Drogn Formant Formand Francisco
                                                                                                                                                                       Formstyle (Drough)* Frim 4.vb (Casagn) Form 5.vb (Craign) Form 5.vb × ×
                                                                                                  dsNowRow = ds1.Tables("dailytrans").NewRow()
                                                                                                                                                                                                                                                                                                                                                                                                                                                                                                                 Schalaus Project |

Froject |

Froject |

Note the first state of the 
                                                                                                  If Form4.RadioButton1.Checked - True Then
                                                                                                                   srw = Form4.RadioButton1.Text
                                                                                                                   srw Forms RadioButton2 Text
                                                                                                  End If
                                                                                               dot = forcelame.Now

dsNewRow.Item("dateoftrans") = dot

dsNewRow.Item("accno") = tabel2.Text

dsNewRow.Item("accno") = srw

dsNewRow.Item("accno") = TextBox1.Text

dsNewRow.Item("prevant") = current

dsNewRow.Item("currant") = balance
                                                                                                                                                                                                                                                                                                                                                                                                                                                                                                                    量 Formition
目 Formition
日 Formition
国 Formition
                                                                                                                                                                                                                                                                                                                                                                                                                                                                                                                                                                                                                     +11.30
                                                                                                  ds1.Tables("dailytrans").Rows.Add(dsNewRow)
                                                                                                                                                                                                                                                                                                                                                                                                                                                                                                         世界を
                                                                                                  dal.Update(ds1, "dailytrans")
MsgBox("Amount withdrawed : %" & TextBoxI.Text)
           110% - 10 Ho limites found
                                                                                                                                                                                                                                                                                                                                                                                                                    times on a sec our
                                                                                                                                                                                                                                                                                                                                                                                                                                                                                                                                         T Add to Source Comrol - 4-
```

PIN Change Coding

```
📢 Fin Edit You Gr. Project Ball Stebug Test Analyza Tools Estensions Window Hally 🕾
   ○・○ お・塩 編 W フ・てー Debug - (Any CRU
                                                                                                                                               日本Marx 数 图:智报 3.72 頁 2.73 页
                                                                                                                                                                                                                                                                                                                                                                                                                                MP Live Shake
     Formilyti" 9 Formilyti (Design) Formilyti Formilyti (Design) Formilyti (Design) Formilyti
                                                                                                                                                                                                                                                             Feomy vib (Greege) | Francis In an X 🔻 🕫 To James Estations
                                                                                                                                                                                                                                                                                                                                                                                   ್ಷಗೆ ಶೀಪ್ರಗತ ಈ
                                                           Private 5ub Button1 Click(sender As Object, e As EventArgs) Handles Button1.Click
                                                                                                                                                                                                                                                                                                                                                                                  Schaum Project |
Project |
Project |
My Freject |
My Freject |
Approofing |
Efernish |
E
                                                                        Dim i, currentrow As Integer
                                                                         While i <> maxrows + 1
                                                                                      If Label6.Text = ds.Tables("ProjectDBMS").Rows(i)("accno") Then
                                                                                                   If TextBox2.Text TextBox3.Text Then
                                                                                                                  Dim cb As New OleDb.OleDbCommandBuilder(da)
                                                                                                                  ds.fables("ProjectDBMS").Rows(i)("pinno") = TextBox1.Text
                                                                                                                 da.Update(ds, "ProjectDBMS")
MsgBox("PIN successfully changed")
                                                                                                                                                                                                                                                                                                                                                                                 Formital

Formital

Formital

Formital

Tormital
                                                                                                    End If
                                                                                                    MsgBox("Check your PIN number!!")
                                                                                                    Exit While
                                                                                      Elself i - maxrows Then
                                                                                                  MsgBox("Invalld PINII")
                                                                                                    Exit While
                                                                                                                                                                                                                                                                                                                                                                          世界を
                                                                                      End If
                                                                        End While
                                                                                                                                                                                                                                                                                                  ) Incas Once Sec Chill
        11038 . @ No limes found
```

Fund Transfer Coding

```
📢 File Edit View Git Project Build Debug Test Analyse Tools Extensions Window Help (ministration)
 0 - 拉·安里伊
                        UP Live Share
  Form3.vb* 9: Farm2.vb (Design): Form2.vb Form5.vb (Design) Form9.vb (Form7.vb (Design)
                                                                           Formflyb (Design) - Formtlyb + X - 🖛 (Salation Equipped
                                                                     - + Click
  m Proceed
                                    Button1
                     While i <> maxrows + 1
                                                                                                            If Label6.Text = ds.Tables("ProjectDBMS").Rows(i)("accno") Then
                             current ds.Tables("ProjectDOMS").Rows(i)("ant")
                             balance current TextBox2.Text
                             Dim cb As New OleOb.OleObCommandBuilder(da)
                                                                                                              P S Formilyts
P Tormillyts
P Formillyts
                             ds.Tables("ProjectDBMS").Rows(i).Item("amt") = balance
                             da.Update(ds, "ProjectDBM5")
                             MsgBox("Fund Transfer Sucressful")
                                                                                                                □ form2vtı
□ Form3...b
                             MsgBox("Data updated")
                                                                                                                Formd, via
                         Elself i - maxrows Then
                                                                                                                FormZub
FormZub
FormMub
FormMub
                             MsgBox("INVALID PIN number1111")
                                                                                                                      Git Changes
                         End If
                          If TextBox1.Text = ds.Tables("ProjectDDMS").Rows(i)("accno") Then
                                                                                                            関事 声
                             Dim avail, newamt As Intege
                             avail ds.Tables("ProjectDBM5").Rows(i)("ant")
                             newamt = TextBox2.Text + avail
                             Dim cb As New OleOb.OleObCommandHeilder(da)
                             ds.Tables("ProjectDBMS").Rows(i)("amt") = newamt
                             da.Update(ds, "ProjectDBM5")
                         Frid T.E.
  The test and the sent
                                                                                      # In 77 Ch 9 SHC CHUF
                                                                                                                   # Add to Source Control + 47
```

REQUIREMENT

SOFTWARE REQUIREMENTS

• Environment: Visual Studio .NET 2019

• Back End: Microsoft Access 2016

• Operating System: Windows 10

• Language: Visual Basic .NET

• .NET Framework: Version 4.6

HARDWARE REQUIREMENTS

The resulting executable is very small app and requires a low configuration, basically the same as running the Visual Studio Community 2019.

PROCESSOR

Intel(R) Core(TM) i5-6300U CPU @ 2.40GHz 2.50
 GH

RAM

• 8 GB

HARD DISK

• 1 TB

DISPLAY

• Minimum: 1280 x 720 16M colors

• Recommended: 1366 x 768 High Color – 16M

KEYBOARD

Standard

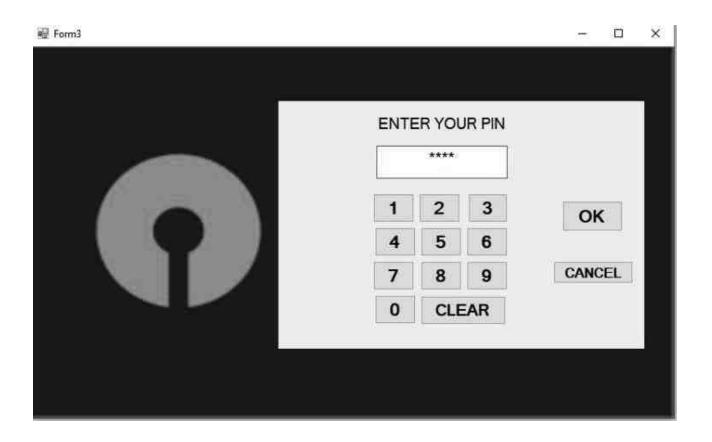
KEYSMOUSE

• 3 Buttons

DATA FLOW DIAGRAM START Login Window Invalid Main Menu Transfer Fast Cash Withdraw Balance Pin Mini-Enquiry Change Statement Choose Rank Transactio n Tyne Fund Transfer Cash Withdraw Home 14

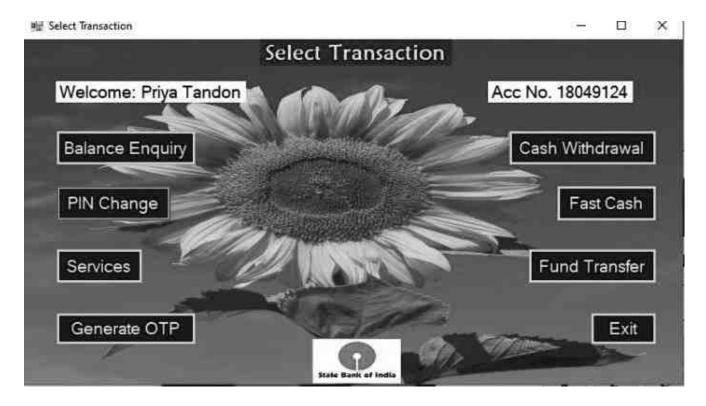
SCREENSHOTS

Login Window



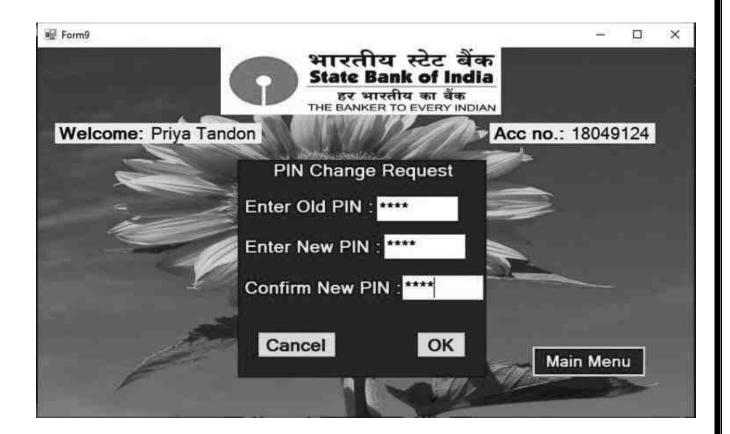
- Here user need to enter his/her *Pin number* which is register in the *database*.
- Then user clicks on **OK** button to enter the **Transaction Window**.
- Here user can also *Cancel* the window by clicking on the *Cancel Button*.

MAIN MENU Window



- Here user can select the various transaction from the option given.
- If user selects the *Balance Enquiry* option then he/she will be directed to the *Balance Inquiry* Window.
- If user selects the *Pin Change* option then he/she will be directed to the *Pin Change Window*.
- If user selects the Fast Cash option then he/she will be directed to the **Fast Cash Window**.
- If user selects the Fund Transfer option then he/she will be directed to the Fund Transfer Window.
- If user selects the Withdraw option then he/she will be directed to the *Cash Withdraw Window*.
- But if user clicks on the *Exit* button then he/she will redirected to the *Login Window*.

Change Pin Window



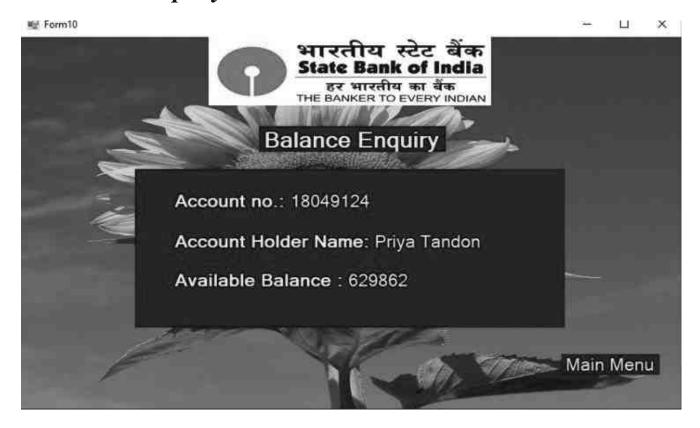
- Here, user first Enter Old PIN in order to change the PIN.
- Next Enter New and Confirm Pin.
- After clicking on "OK" user's PIN successfully changes.
- Here if user clicks on *Main Menu* button he/she will redirected back to *the Transaction Window* (Main Menu).

Money Transfer Window



- Here user can Transfer Money in his/her account by entering his/her *account number* and the *amount* to be transferred.
- Then he/she can click on Confirm button which deposits the specified amount in the account of the user.
- Here also user can click on *Main Menu* which will redirect's him/her to the *Transaction Window* (Main Menu).

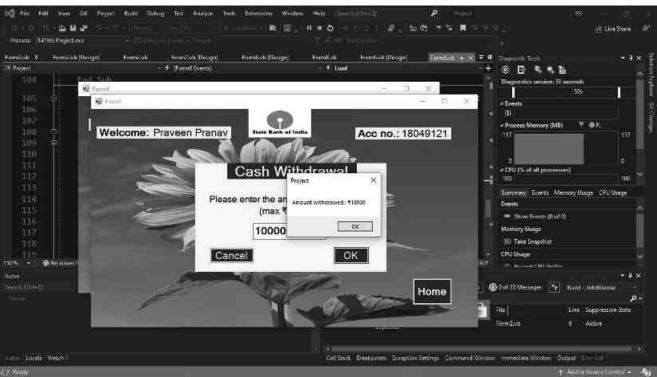
Balance Enquiry Window



- Available Balance of the opened account no. is shown here along with Account holder's name.
- Here too user can click on *Main Menu* which will redirect's him/her to the *Transaction Window* (Menu).

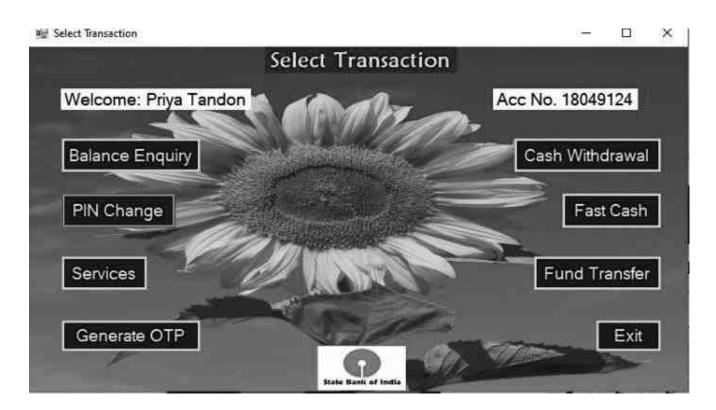
Cash Withdrawal Window





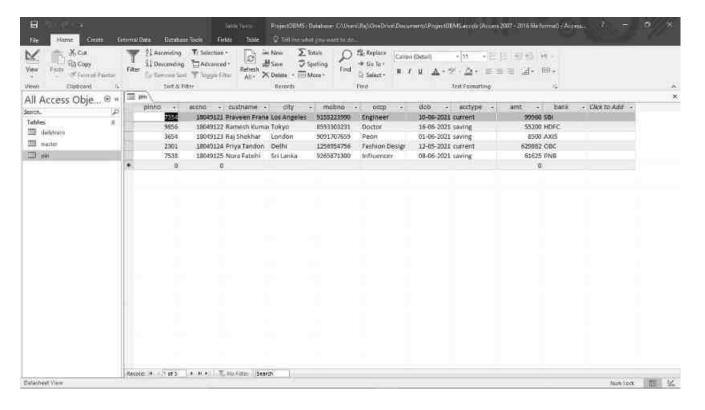
- Here the *account name and account number* of the user is shown.
- After choosing account type, user selects the Proceed option then he/she will directed to the Final Cash Withdraw Window.
- Here user can *withdraw* the amount by entering his/her *amount* to be withdrawn.
- Then he/she can click on *Ok or Cancel* button to proceed with the transaction or Cancel it respectively.
- Here user can click on *Home Link* which will redirect's him/her to the *Transaction Window* (Main Menu).

Logout Dialog Box



When user clicks on *EXIT* button he/she will redirected to the *Log-In* Window.

Database File (Ms Access 2016)



- This is the database file which serves as the *Back End* for this Project (ATM Simulator).
- This File is compatible with *Ms Access 2016* of Ms Access.

SCOPE OF THE PROJECT

Enhanced with new operating systems, ATM's are becoming more powerful and diverse, evolving from simple money dispense into EBK's (Electronic banking kiosks) which pair traditional ATM functions with a range of other capabilities with EBK, customers can conduct virtually all their banking without ever visiting a branch. This include check cashing, receiving money in desired denominations and even interacting with tellers via video sessions.

Faced with new options costumers have less reason to visit an actual branch, especially since they are able to conduct transitions at an ATM, online or using a mobile device. New ATM's are also a great way for smaller community bank and credit unions since they increase physical presence without opening new branches.

There are currently over 1.3 million ATM's in operation around the world, with this set to surpass four million by 2020. Despite the growth in online, mobile and telephone banking, ATM is still seen in many instances as the most common self service channel for consumers to interact with their bank. Cash machines globally offer an incredible diverse range of non cash transactions too. The ATM install base will get higher. There are lot of evidence to suggest the ATM will remain a popular self service banking channel for years to come.

CONCLUSION

The aim of the ATM Simulation System project is to build a VB.Net based ATM (Automated Teller Machine) Simulation System. The introduction of ATM's by various banks have brought about freedom from the interminable queues in front of withdrawal counters at banks. This ATM Simulation System requires the constant updating of records between the bank servers and a spread out network of ATM's.

All good things come to an end so does our ATM project. We are done with the basic processes for our ATM. So, we have two unique features of ATM which helps in reducing the complex nature of the bank system. It provides easy access to the cash in our account. To protect our ATM from theft, it's important to implement basic precautions such as complex passwords, safeguarding the PIN and only conducting the online and mobile banking through secure internet conditions.

- <u>Goal Achieved</u>: The Project is able to provide the interface to the users so that he can replicate his desired data.
- <u>User Friendliness</u>: Though the most part of the project is supposed to act in the background, effort have been made to make the foreground interaction with user as smooth as possible.

BIBLIOGRAPHY

www.w3schools.com

www.tutorialspoint.com

www.youtube.com



